5 August 2022

Grand Duchy of Luxembourg Rating Report

Sovereign and Public Sector



STABLE OUTLOOK

Credit strengths

- Wealthy economy with solid fundamentals
- Sound public finances and robust fiscal framework
- Strong external position

Credit challenges

- Exposure to developments in global taxation and financial markets
- Fiscal pressures due to ageing population
- Rising vulnerabilities in the real estate sector

Rating rationale:

Wealthy economy with solid fundamentals: Luxembourg benefits from its high wealth levels and competitive economy, supported by strong labour productivity and high value-added sectors such as financial services and information and communication technology. These factors contribute to Luxembourg's economic resilience as demonstrated throughout the Covid-19 crisis and a robust growth outlook despite short-term headwinds.

Sound public finances and robust fiscal framework: Luxembourg's public finances are characterised by solid fiscal surpluses and a very low debt stock. This, combined with a robust fiscal framework, underpins our view that Luxembourg will maintain ample fiscal buffers to face future shocks.

Strong external position: Euro area membership, consistent current account surpluses and large external creditor position mitigate risks linked to Luxembourg's small, open economy.

Rating challenges include: i) a small, open economy that is exposed to developments in global taxation frameworks and international financial markets; ii) long-term fiscal pressures linked to population ageing and generous social security systems; and iii) rising financial vulnerabilities from rapidly increasing real estate prices and elevated private debt levels.

Luxembourg's sovereign rating drivers

Risk pillars		Quantitativ	e scorecard		Qualitative scorecard	Final rating	
		Weight	Indicative rating		Notches		
Dome	stic Economic Risk	35%	aaa	Reserve	0		
Public Finance Risk		25%	aaa	currency	+1/3		
Exterr	nal Economic Risk	10% aa+ 10% aaa		adjustment (notches)	0		
Financ	cial Stability Risk				-1/3		
	Environmental Risk	5%	aa-		0	AAA	
ESG Risk	Social Risk	5%	а		0		
	Governance Risk	10%	aaa		0		
Overall outcome		aaa		+1	0		

Note: The sum of the qualitative adjustments, capped at 1 notch per rating pillar, is weighted equally and rounded to the nearest integer. The reserve currency adjustment applies to currencies in the IMF's SDR basket. For details, please see Scope's 'Sovereign Ratings' methodology. Source: Scope Ratings GmbH

Outlook and rating triggers

The Stable Outlook reflects Scope's view that risks to the ratings are balanced over the next 12 to 18 months.

Positive rating-change drivers

• N/A

Negative rating-change drivers

- Growth outlook deteriorates substantially
- Fiscal fundamentals weaken significantly
- Vulnerabilities in the financial system threaten macro-economic stability

Ratings and Outlook

Foreign and local						
currency						
Long-term issuer rating	AAA/Stable					
Senior unsecured debt	AAA/Stable					
Short-term issuer rating	S-1+/Stable					

Lead Analyst

Thibault Vasse +33 1 86 26 24 55 t.vasse@scoperatings.com

Team Leader

Dr Giacomo Barisone +49 69 6677389-22 g.barisone@scoperatings.com

Scope Ratings GmbH

Neue Mainzer Straße 66-68 60311 Frankfurt am Main

Phone +49 69 6677389-0

Headquarters

Lennéstraße 5 10785 Berlin

Phone +49 30 27891-0 Fax +49 30 27891-100

info@scoperatings.com www.scoperatings.com

in 🎔

Bloomberg: RESP SCOP



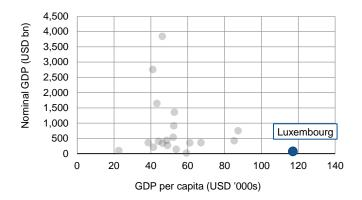
Domestic Economic Risks

- Growth outlook: Luxembourg has demonstrated remarkable resilience during the Covid-19 crisis, thanks to the government's large and multi-pronged fiscal support package, a favourable economic structure with strong performance in the ICT and financial service sectors, which limited the decline in real GDP to -1.3% in 2020. The economic rebound has been strong, with real GDP growth estimated at 6.9% in 2021. Short-term headwinds related to rising inflationary pressures and supply side bottlenecks, exacerbated by the war in Ukraine, weigh on the recovery. The government has responded appropriately with a large fiscal support package totalling 1.2% of GDP in direct outlays and 0.6% of GDP in government guaranteed loans. growth should remain buoyant, at 1.8% in 2022, before converging back to the potential growth rate of 2.5%. Risks to the outlook remain, including further increase in inflation, the risk of tightening global financial conditions, and growing pressures on external demand.
- Inflation and monetary policy: HICP inflation accelerated to 8.1% on average in the six months to June 2022, mostly driven by rising energy and commodity prices. Core inflation has been more moderate, at 3.9% on average over the same period. We expect both headline and core inflation to remain above 2% in 2023. Luxembourg's wage indexation mechanism mean that it is more susceptible to price-wage inflation spirals though the frequency of the indexation has been recently limited to once per year. Still, inflation has been broadly in line with peers to date.
- Labour markets: Luxembourg's labour market weathered the Covid-19 crisis well relative to peers. The unemployment rate only rose moderately, in large part owing to extensive government support, peaking at 7.5% in June 2020 before steadily declining to 4.2% in June 2022, below pre-crisis levels, while total employment stands 7% above its end-2019 level. Labour markets should continue to perform well though job creation is set to slow with employment growing by 2.4% in 2022 and 2% on average over the medium term.

Overview of Scope's qualitative assessments for Luxembourg's Domestic Economic Risks

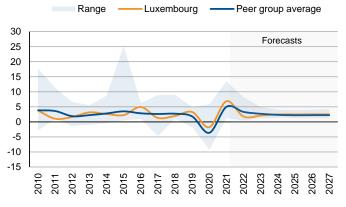
CVS indicative rating	Analytical component	Assessment	Notch adjustment	Rationale
	Growth potential of the economy	Strong	+1/3	High growth potential, supported by sound economic policies and high value-added sectors
aaa	Monetary policy framework	Neutral	0	ECB is a highly credible and effective central bank; appropriate monetary policy response to the Covid crisis
	Macro-economic stability and sustainability	Weak	-1/3	Small, open economy that is subject to volatility; exposed to changes in global tax environment

Nominal GDP and GDP per capita, USD '000s



Rating peers
Rated country

Real GDP growth, %



Source: IMF, Scope Ratings GmbH

Source: IMF, Scope Ratings GmbH



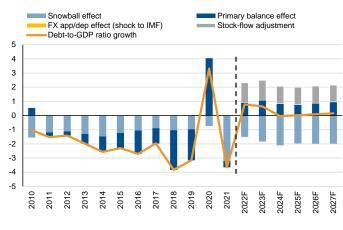
Public Finance Risks

- Fiscal outlook: Luxembourg benefits from strong public finances thanks to its prudent budgetary management. The government's medium-term budgetary strategy appropriately aims at providing targeted fiscal support in the near-term while balancing the need to ensure public finances remain on a sound footing longer-term, in line with EU fiscal rules. The headline government balance outperformed expectations by returning to an estimated surplus in 2021 of 0.9% of GDP, thanks to strong recovery in revenue and to the phase out of Covid-19 related measures. We expect the budget balance to weaken to -0.6% of GDP in 2022 given support measures for firms and households to cope with rising prices announced in the first half of the year before gradually returning to a balanced position by 2024.
- Debt trajectory: Our baseline projections see Luxembourg's public debt-to-GDP ratio rising slightly to 27% by 2027, only 4.4pps of GDP above pre-crisis levels. Strong growth prospects and the renewed commitment to fiscal discipline supported by the government's record of prudent budgetary policies underpin this view. These debt levels remain very comfortable and provide Luxembourg with ample fiscal space to respond to future crises.
- Debt profile and market access: The debt structure is very favourable with short-term debt representing 7% of total debt and no foreign currency exposure. An average maturity of debt at around 7 years mitigates the risks posed by rising interest rates, which will take several years to feed through to the country's interest payment burden. The fiscal position is further bolstered by sizable government financial assets amounting to EUR 58.6bn in Q1 2022 (78% of GDP), mostly comprised of equity investments (48% of total), deposits (19%), and debt securities (19%). Financing costs have increased recently, with the 10-year government bond yield at 1.8% in June 2022, the highest since 2014.

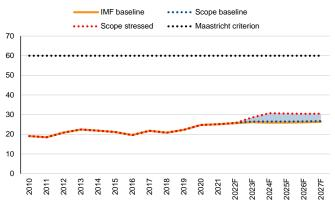
Overview of Scope's qualitative assessments for Luxembourg's Public Finance Risks

CVS indicative rating	Analytical component	Assessment	Notch adjustment	Rationale
aaa	Fiscal policy framework	Neutral	0	Effective fiscal policy frameworks with track record of conservative budgetary management
	Debt sustainability	Strong	+1/3	Very low debt levels despite rising debt dynamics over the forecast horizon
	Debt profile and market access	Neutral	0	Favourable debt profile with a low interest payment burden

Contributions to changes in debt levels, pps of GDP



Debt-to-GDP forecasts, % of GDP



Source: Scope Ratings GmbH

Source: Scope Ratings GmbH

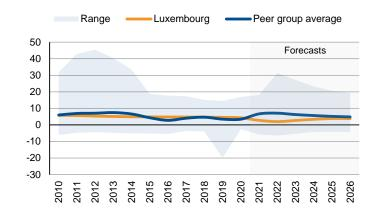


External Economic Risks

- Current account: Luxembourg has consistently generated current account surpluses, averaging 4.8% of GDP over 2015-19. After declining to 4.1% of GDP in 2020, the current account surplus increased to 4.8% of GDP in 2021, following an improvement of the primary and secondary income balances. Looking forward, we expect the current account balance to benefit from recovering goods and services exports, though it should be negatively impacted in the medium-term by the sharp increase in energy prices that followed Russia's invasion of Ukraine. We expect current account surpluses of around 4% of GDP on average over the coming years.
- External position: After a marked deterioration, the net international position improved somewhat from 48% of GDP at year-end 2020 to 51% of GDP in March 2022, albeit remaining well below its pre-crisis high (54% of GDP). This improvement reflects the recovery in asset valuations, which have only partially offset the decrease in direct investments. Given its role as a financial service hub and centre for hosting financial activities of multinationals, Luxembourg has very high external debt levels. External debt represented 4,652% of GDP in March 2022. Over a quarter of external debt is short-term while 36% is in the form of intercompany loans. Still, large external debt levels present much lower risks than those implied by these ratios given that they have a limited link to Luxembourg's real economy.
- Resilience to shocks: Euro area membership bolsters the country's resilience to short-term shocks. Still, Luxembourg's small, open economy is highly integrated in global financial markets and is highly concentrated on financial services. It is thus exposed to short-term external shocks such as a sharp tightening in global financial conditions.

Overview of Scope's qualitative assessments for Luxembourg's External Economic Risks

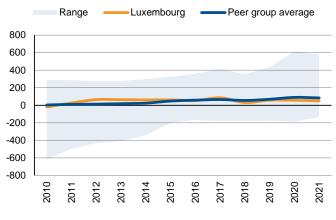
CVS indicative rating	Analytical component	Assessment	Notch adjustment	Rationale
	Current account resilience	Neutral	0	Strong current account surpluses; reliance on financial service exports; sensitive to dividend policies vis-à-vis foreign investors
aaa	External debt structure	Neutral	0	High external debt levels offset by external assets with a net international creditor position
	Resilience to short-term shocks	Neutral	0	Euro-area membership mitigates risks from strong integration with global financial markets



Source: IMF, Scope Ratings GmbH

Current account balance, % of GDP

NIIP, % of GDP



Source: IMF, Scope Ratings GmbH



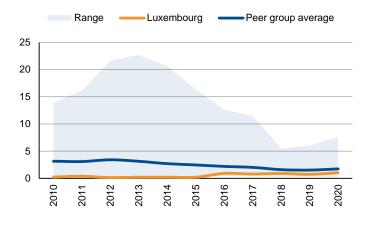
Financial Stability Risks

- Banking sector: Luxembourg benefits from its resilient banking sector characterized by high capitalization levels (Tier 1 ratio of 20% in March 2022), strong asset quality (NPL ratio of 1%) and adequate but low profitability (ROE of 5%). Thanks to broad-based policy support and the relative resilience of Luxembourg's economy, the impact of the Covid-19 shock on the banking sector has been limited. Solvency risks have not materialized, asset quality remains at comfortable levels. Tightening global financial conditions could negatively impact banks through lower income, higher risk premia and foreign exchange movements. Higher interest rates, however, could also support profitability in the sector.
- Private debt: Non-financial corporate debt is the highest in the EU, at around 3.7 times of GDP in September 2021 stemming from Luxembourg's position as an international business treasury centre and reflects large amounts of intra-company cross border loans. Liabilities are usually matched by equivalent assets. Household indebtedness is high relative to disposable income at around 175% in Q4 2020, one of the highest levels in the EU and more than double that of 1995 (75%). Most of household debt is made up of mortgage loans, most of which are variable rate, thus exposing households to interest rate risk though the share of fixed rate loans in new mortgage lending has been rising substantially to above 60% in recent years. Risk related to elevated household debt are largely mitigated by high household wealth.
- Financial imbalances: Growth in housing prices has accelerated in recent years owing to strong demographic and economic growth, supply-side constraints, and increasing mortgage debt. Growth in mortgage lending to households averaged 11% over 2015-19, while house and appartement prices grew annually by 7% and 10% respectively. Residential prices continued to grow despite the pandemic and rising inflationary pressures, with the Eurostat house price index reaching 35% above pre-crisis levels in September 2021. This worsens housing affordability, exacerbates already high household indebtedness and poses long-term risks to financial stability though the resilience of the banking sector mitigates these risks. Following a recommendation from the European Systemic Risk Board, Luxembourg implemented loan-to-value limits to mortgage loans in 2021 to tame credit growth.

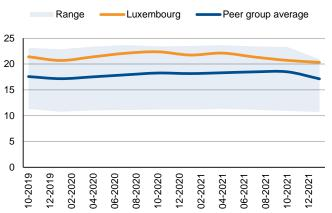
Overview of Scope's qualitative assessments for Luxembourg's Financial Stability Risks

CVS indicative rating	Analytical component	Assessment	Notch adjustment	Rationale
	Banking sector performance	Neutral	0	Efficient banking sector with large capital buffers and strong asset quality but some profitability pressures
aaa	Banking sector oversight	Neutral	0	Efficient, credible oversight frameworks under the Central Bank of Luxembourg and the ECB
	Financial imbalances	Weak	-1/3	Gradually increasing imbalances in the housing sector due to supply constraints; high private debt levels

NPLs, % of total loans



Tier 1 ratio, % of risk-weighted assets



Source: IMF, Scope Ratings GmbH

Source: IMF, Scope Ratings GmbH



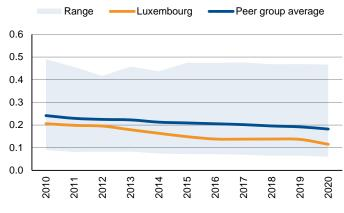
ESG Risks

- Environment: Luxembourg has among the highest greenhouse gas emissions per capita in the EU, generating 0.34% of the EU's total greenhouse gas emissions despite only accounting for 0.14% of total EU population, in part due to the fact that fuel sold on its territory to transiting drivers are accounted for as domestic consumption. Its energy mix is dominated by fossil fuels (88% of total primary energy supply in 2021) with 70% directly from oil among the highest of IEA member countries. It is also highly dependent on resource imports given its small, natural resource poor territory. The government has a comprehensive and ambitious climate agenda with targets to reduce non-ETS emissions by 50-55% in 2030 versus 2005, (above the 40% reduction required under EU effort sharing agreements). It plans net-zero greenhouse gas emissions and 100% renewable electricity by 2050. The country has adopted measures that will help reach its emissions target, including the introduction of a carbon tax in January 2021 which was increased in 2022 to EUR 25 per tonne and will increase further in 2023.
- Social: Social outcomes are strong though poverty levels and income inequality have worsened over the past decade. The proportion of people at risks of poverty or social exclusion after transfers stood at 17.4% in 2020, up from 14.5% in 2010. Similarly, the S80/S20 ratio increased from 4x to 5x, while the income share of the bottom 40% shrank from 23% to 21% over the same period. While Luxembourg benefits from more favourable demographic dynamics than European peers, the generosity of its social system could come under strain given population ageing. The EU commission expects the cost of population ageing to grow by about 10.4pps of GDP over 2019-70, the largest increase among EU-countries.
- Governance: The country benefits from a stable political environment and strong democratic institutions. Luxembourg is able to achieve consensus on key issues, including European integration, and effectively govern through coalitions, which also support political coherence. Xavier Bettel, the prime minister, and his coalition government has been in place since 2013 and was confirmed after the 2018 elections. The coalition includes his party (the Democrats), the Socialist Party and the Greens. The next elections are scheduled for 2023.

Overview of Scope's qualitative assessments for Luxembourg's ESG Risks

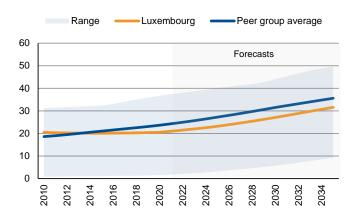
	CVS indicative rating	Analytical component	Assessment	Notch adjustment	Rationale
		Environmental risks	Neutral	0	Ambitious climate goals with accelerating climate policy momentum; limited share of renewables; rapid population growth poses challenges
	aaa	Social risks	Neutral	0	Strong social outcomes, supported by generous social systems; increasing women participation rates; poverty and inequalities are increasing
		Institutional and political risks	Neutral	0	Strong democratic institutions and stable political landscape

CO2 emissions per GDP, mtCO2e



Source: European Commission, Scope Ratings GmbH

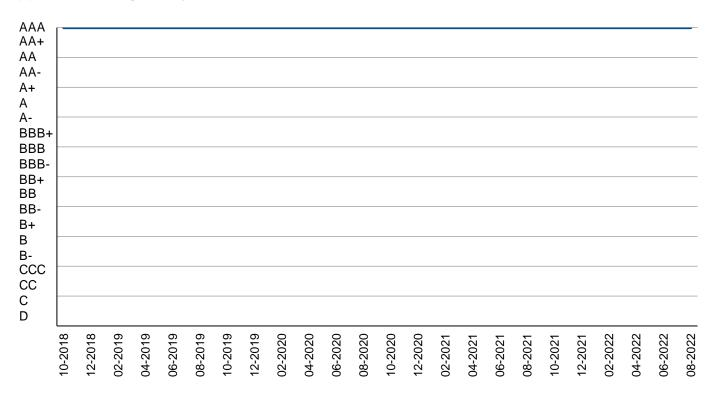
Old age dependency ratio, %



Source: United Nations, Scope Ratings GmbH



Appendix I. Rating history



Appendix II. Rating peers

Rating peers are related to sovereigns with an indicative rating in the same rating category or in adjacent categories per Scope's Core Variable Scorecard.

Peer group*
Austria
Denmark
Finland
Germany
Ireland
Luxembourg
Netherlands
Norway
Sweden
Switzerland

Publicly rated sovereigns only; the full sample may be larger.

Grand Duchy of Luxembourg

Rating Report

SCOPE

Appendix III. Statistical table for selected CVS indicators

This table presents a selection of the indicators (24 out of 29) used in Scope's quantitative model, the Core Variable Scorecard.

	2016	2017	2018	2019	2020	2021	2022F	2023F			
Domestic Economic Risk											
GDP per capita, USD 000s'	107.9	111.2	118.5	114.4	117.1	136.7	135.0	140.7			
Nominal GDP, USD bn	62.2	65.7	71.3	70.2	73.3	86.8	86.9	91.8			
Real growth, %	5.0	1.3	2.0	3.3	-1.8	6.9	1.8	2.1			
CPI inflation, %	0.0	2.1	2.0	1.7	0.0	3.5	5.6	2.0			
Unemployment rate, %	6.3	5.8	5.1	5.4	6.4	5.7	5.2	5.2			
Public Finance Risk											
Public debt, % of GDP 19.6 21.8 20.8 22.3 24.8 24.4 25.9 26.5											
Interest payment, % of government revenue	-0.6	-0.5	-0.5	-0.5	-0.5	-0.3	-0.7	-1.9			
Primary balance, % of GDP	1.6	1.1	2.8	2.2	-4.1	0.5	-0.9	-1.1			
	Exter	nal Econom	nic Risk								
Current account balance, % of GDP	4.8	4.7	4.7	4.6	4.3	2.8	2.0	2.7			
Total reserves, months of imports	0.03	0.02	0.02	0.03	0.03	-	-	-			
NIIP, % of GDP	52.9	85.6	32.0	58.4	57.4	-	-	-			
	Fina	ncial Stabili	ty Risk								
NPL ratio, % of total loans	0.9	0.8	0.9	0.7	1.0	-	-	-			
Tier 1 ratio, % of risk weighted assets	23.9	25.1	24.3	21.4	22.4	20.7	-	-			
Credit to private sector, % of GDP	96.7	100.9	105.8	108.7	105.8	-	-	-			
		ESG Risk	1								
CO ² per EUR 1,000 of GDP, mtCO2e	138.1	137.7	138.1	136.5	114.7	-	-	-			
Income quintile share ratio (S80/S20), x	5.2	6.1	6.4	-	-	-	-	-			
Labour force participation rate, %	69.6	70.0	70.8	71.7	-	-	-	-			
Old age dependency ratio, %	20.1	20.2	20.3	20.4	20.5	21.0	21.5	22.0			
Composite governance indicator*	1.7	1.7	1.7	1.7	1.7	-	-	-			

* Average of the six World Bank Governance Indicators Source: European Commission, IMF, World Bank, Scope Ratings GmbH

Appendix IV. Economic development and default indicators

IMF Development Classification 5y USD CDS spread (bps)

Advanced economy

N/A



Grand Duchy of Luxembourg

Rating Report

Scope Ratings GmbH

Headquarters Berlin

Lennéstraße 5 D-10785 Berlin

Phone +49 30 27891 0

Oslo

Karenslyst allé 53 N-0279 Oslo

Phone +47 21 62 31 42

Frankfurt am Main

Neue Mainzer Straße 66-68 D-60311 Frankfurt am Main

Phone +49 69 66 77 389 0

Madrid

Paseo de la Castellana 141 E-28046 Madrid

Phone +34 91 572 67 11

Paris

10 Avenue de Messine F-75008 Paris

Phone +33 6 62 89 35 12

Milan

Via Nino Bixio, 31 20129 Milano MI

Phone +39 02 30315 814

Scope Ratings UK Limited

London

52 Grosvenor Gardens London SW1W 0AU

Phone +44 20 7824 5180

info@scoperatings.com www.scoperatings.com

Disclaimer

© 2022 Scope SE & Co. KGaA and all its subsidiaries including Scope Ratings GmbH, Scope Ratings UK Limited, Scope Analysis GmbH, Scope Investor Services GmbH, and Scope ESG Analysis GmbH (collectively, Scope). All rights reserved. The information and data supporting Scope's ratings, rating reports, rating opinions and related research and credit opinions originate from sources Scope considers to be reliable and accurate. Scope does not, however, independently verify the reliability and accuracy of the information and data. Scope's ratings, rating reports, rating opinions, or related research and credit opinions are provided 'as is' without any representation or warranty of any kind. In no circumstance shall Scope or its directors, officers, employees and other representatives be liable to any party for any direct, indirect, incidental or other damages, expenses of any kind, or losses arising from any use of Scope's ratings, rating reports, rating opinions, related research or credit opinions. Ratings and other related credit opinions issued by Scope are, and have to be viewed by any party as, opinions on relative credit risk and not a statement of fact or recommendation to purchase, hold or sell securities. Past performance does not necessarily predict future results. Any report issued by Scope is not a prospectus or similar document related to a debt security or issuing entity. Scope issues credit ratings and related research and opinions with the understanding and expectation that parties using them will assess independently the suitability of each security for investment or transaction purposes. Scope's credit ratings address relative credit risk, they do not address other risks such as market, liquidity, legal, or volatility. The information and data included herein is protected by copyright and other laws. To reproduce, transmit, transfer, disseminate, translate, resell, or store for subsequent use for any such purpose the information and data contained herein, contact Scope Ratings GmbH at Lennéstraße 5 D-10785 Berlin.