

STRUCTURED FINANCE TRANSACTION PERFORMANCE REPORTING

COUNTRY		
Italy		\checkmark
ASSET CLASS		
Consumer ABS		\sim
TRANSACTION NAME		
Eridano II SPV Srl		∨
TRANSACTION PROFILE		
Transaction name	Eridano II SPV Srl	
Issuer LEI	815600719ED7576EA551	
Asset class	Consumer ABS	
Closing date	19 December 2019	
Country of assets	Italy	
Pool type	Static	
REPORT INFORMATION		
Date of publication	6 March 2025	
Last date of investor report	28 February 2025	

TRANSACTION OVERVIEW





$\dots \lor$

Notes profile

	Currency ¹	Coupon type¹	Frequency ¹	Spread/ Coupon¹	Outstand	ing balance¹	Credit enha	ancement ¹
					Oct 2020	Feb 2025	Nov 2020	Feb 2025
Class A	EUR	Floating	1M	0.80%	324,700,000	14,351,595	25.63%	88.36%
Class B	EUR	Floating	1M	3.00%	25,400,000	25,400,000	19.65%	67.75%
Class C	EUR	Fixed	1M	6.00%	83,520,000	83,520,000	0.00%	0.00%

Notes rating

	Rating	Validity date
Class A	AAA (SF)	26 Jun 2024
Class B	AA- (SF)	26 Jun 2024

Accounts

	Nov 2020	Feb 2025
Cash reserve outstanding ¹	7,002,000 EUR	3,500,000 EUR
Cash reserve target ¹	7,002,000 EUR	3,500,000 EUR

Counterparties

Entity role	Entity name	Rating	Validity date
Account bank	BNP Paribas Securities Services		
Arranger	Banca Imi S.p.A.	А	13 Dec 2024
Arranger	Societe Generale S.A.	**	
Back up servicer	Quinservizi S.p.A.		
Calculation agent	Securitisation Services S.p.A.		
Corporate services provider	Securitisation Services S.p.A.		
lssuer	Eridano li Spv S.r.l.		
Originator	Vivibanca S.p.A.		
Paying agent	BNP Paribas Securities Services		
Servicer	Vivibanca S.p.A.		
Swap counterparty IR	Societe Generale S.A.	**	

¹ Source: Transaction report

² Source: EDW

TRANSACTION OVERVIEW

Eridano II SPV Srl

¹ Source: Transaction report

² Source: EDW

Portfolio profile	
	D 0040

	Dec 2019	Apr 2021	Nov 2024	Jan 2025
Outstanding portfolio balance1	362,805,680 EUR	323,993,256 EUR	62,412,209 EUR	56,921,030 EUR
Weighted average asset yield ²		6.48%	6.59%	

Concentration

	Oct 2020		Jan 2025	
	Share	Geo/Business	Share	Geo/Business
Top 1 region (borrower) ¹	68.38%	Lazio	73.76%	Lazio

	Apr 2021	Nov 2024
	Share	Share
Top 1 obligor ²	0.02%	0.10%
Top 10 obligor ²	0.22%	0.73%
Top 100 obligor ²	1.79%	5.30%





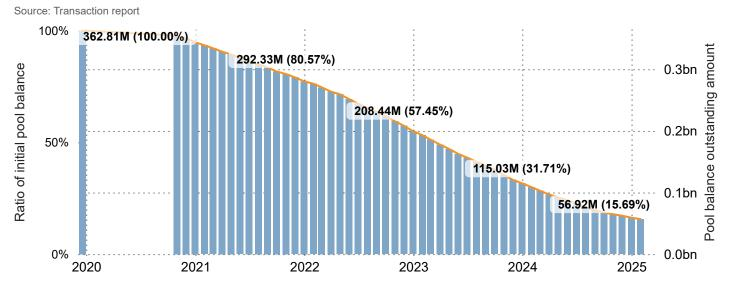
ASSET PERFORMANCE | DELINQUENCIES



. . .

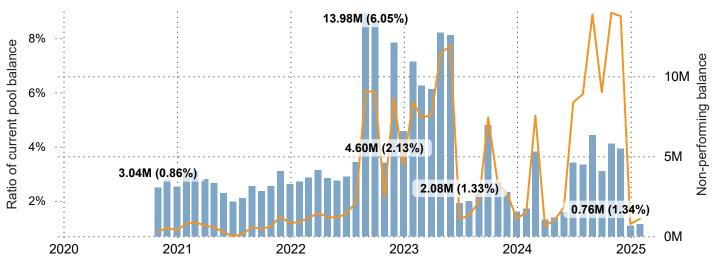
Eridano II SPV Srl

Asset pool balance (currency : EUR)



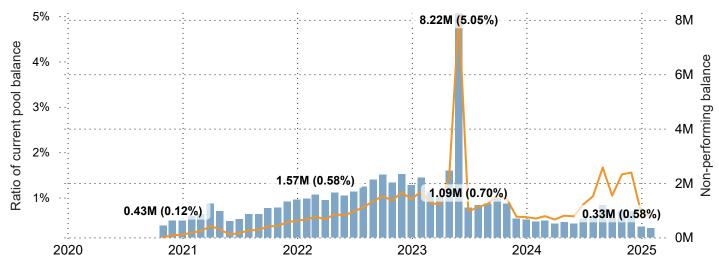
Non-performing balance due for more than 30 days in arrears (currency : EUR)

Source: Transaction report



Non-performing balance due for more than 90 days in arrears (currency : EUR)

Source: Transaction report



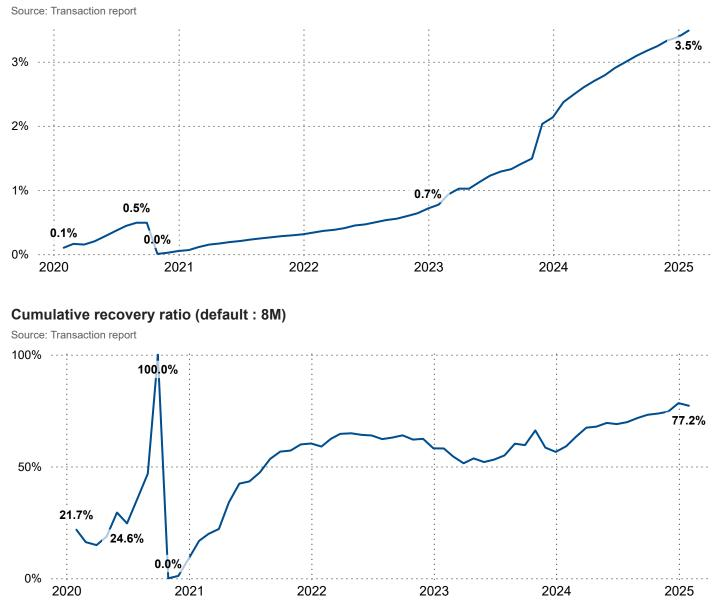
ASSET PERFORMANCE | DEFAULTS, RECOVERIES & PREPAYMENTS



. . .

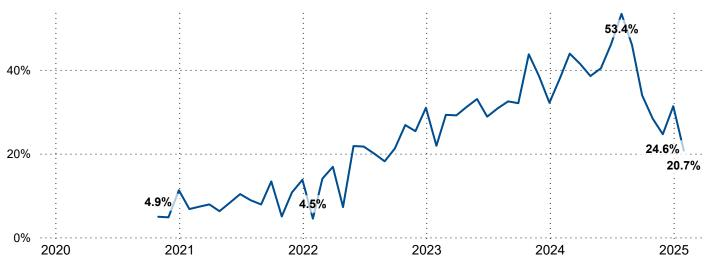
Eridano II SPV Srl

Cumulative default ratio (default : 8M)



Annualised constant prepayment rate (CPR)

Source: Transaction report



ASSET PERFORMANCE | DEFAULTS, RECOVERIES & PREPAYMENTS



. . .

Eridano II SPV Srl

Annualised constant default ratio (CDR)

Source: Transaction report



NOTES PERFORMANCE | NOTES RATING & METRICS

Eridano II SPV Srl

Rating history

Source: Scope

● Class A ● Class B

AAA (SF)	Cl	ass A : AAA (SF)		Cl	ass A : AAA (SF)
AA+ (SF) Clas	s A : AA+ (SF)				•
AA (SF)	• • • • • • • • • • • • • • • • • • •		• • • • • • • • • • • • • • • • • • •	•••••••••••	•••••••••••••••••••••••••••••••••••••••
AA- (SF)	•••••••••••	••••••••••••••••••••••••••••••••••••••	• • • • • • • • • • • • • • • • • • •	C C	lass B : AA- (SF)
A+ (SF)	• • • • • • • • • • • • • • • • • • • •	••••••••••••	• • • • • • • • • • • • • • • • • • • •	••••••••••••	•
A (SF) Cla	ass B : A (SF)	•••••••••••	:	:	••••••
A- (SF)			 ••••••••••••••••••••••••••••••••	•••••••••••••	•••••
BBB+ (SF)	••••••	••••••	••••••	••••••	•••••
BBB (SF)	••••••••••••	••••••••••••••	•••••••••••••	••••••••••••	•••••
BBB- (SF)	••••••	••••••	••••••	•••••••	•••••
BB+ (SF)	•••••••••••	•••••••••••••••••••••••••••••••••••••••	• • • • • • • • • • • • • • • • • • •	•••••••••••••••••••••••••••••••••••••••	•••••••••••••••••
BB (SF)	•••••••	••••••••••••	••••••••••••	•••••••••••	•••••
BB- (SF)	•••••••	••••••••••••••••••••••••••••••••••••••	• • • • • • • • • • • • • • • • • • •	••••••••••••••••••••••••••••••••••••••	••••••
B+ (SF)	••••••••••••	••••••••••••	••••••••••••	••••••••••••	•••••
B (SF)	•••••••	•••••••••••	••••••••••••	•••••••••••	•••••••••••••••••••••••••••••••••••••••
B- (SF)	••••••••••••	•••••••••••	••••••••••••	••••••••••••	•••••
CCC (SF)	••••••	••••••••••••	••••••••••••••••••••••••	•••••••••••••••••••••••	•••••••••••••••••••••••••••••••••••••••
CC (SF)	•••••••••••	•••••••••••••	••••••••••••	••••••••••••	••••••
C (SF)	••••••	••••••	• • • • • • • • • • • • • • • • • • • •	•••••••••••	•••••
D (SF)/WD (SF)	••••••••••••	•••••••••••••••••••••••••••••••••••••••	•••••••••••••••••••••••••••••••••••••••	•••••••••••••••••••••••	•••••••••••••••••••••••••••••••••••••••
2020	2021	2022	2023	2024	2025

	05 Oct 2020	21 Oct 2020	21 Oct 2021	15 Sep 2022	26 Jun 2024
Class A	AA+ (SF)	AA+ (SF)	AAA (SF)	AAA (SF)	AAA (SF)
Class B	A(SF)	A (SF)	A(SF)	A+ (SF)	AA- (SF)

Scope Credit Analysis | Page 6



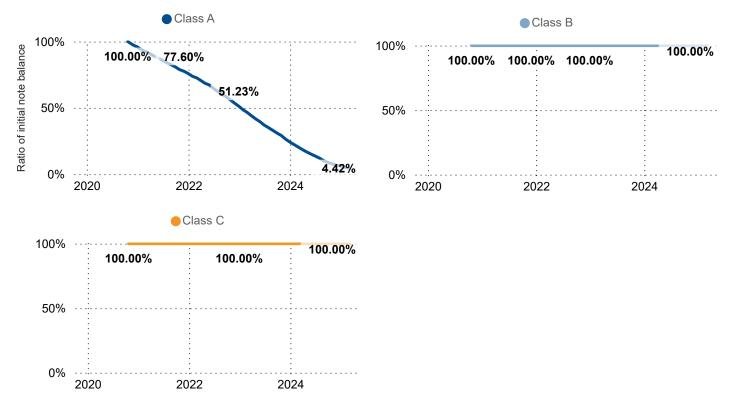
 \dots \checkmark

NOTES PERFORMANCE | NOTES RATING & METRICS

Eridano II SPV Srl

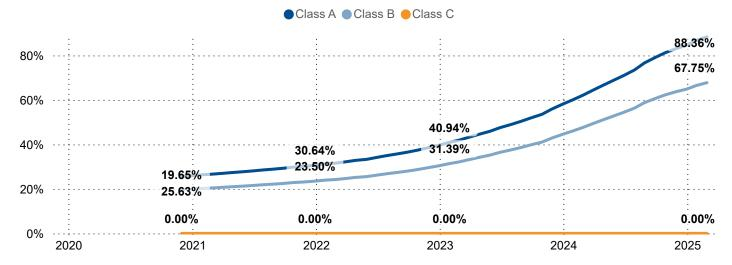
Outstanding notes balance

Source: Transaction report



Credit enhancement

Source: Transaction report



SCOPE

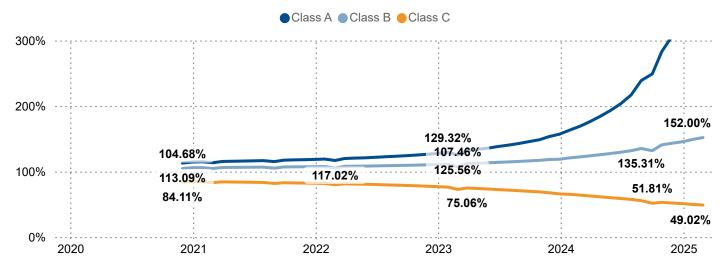
. . .

NOTES PERFORMANCE | NOTES RATING & METRICS

Eridano II SPV Srl

Notes overcollateralisation

Source: Transaction report





 \dots \sim



Eridano II SPV Srl

Remarks on the transaction

. . .

The transaction is a true-sale securitisation of a EUR 362.8m portfolio of Italian payroll-deductible loans. ('cessione del quinto dello stipendio' or CQS4). Part of the loans included in the portfolio are originated by Vivibanca while another portion has been acquired from Legion, a former securitisation vehicle. The consolidation phase was concluded in October 2020. Relevant performance is shown after that consolidation phase and the asset performance information before that period pertains to the old portfolio reporting.

Field name	Description
Credit enhancement	Either as per the investor report or computed as the ratio of (i) the sum of those liabilities' nominal value which rank junior to the notes under consideration, and (ii) the sum of all liabilities' nominal value.
Cumulative default ratio	Ratio of (i) the sum of defaulted amounts since closing and (ii) the initial portfolio balance.
Cumulative recovery ratio	Ratio of (i) the sum of recovered amounts (as per the investor report definition) and (ii) the sum of defaulted amounts since closing.
Notes overcollateralisation	Ratio of (i) the sum of the aggregate loan balance and the reserve account's balance and (ii) the sum of the relevant notes' and all those notes' nominal value which rank pari-passu or senior to the relevant note.
Outstanding notes balance	The relevant note's nominal value at the relevant date.
Outstanding portfolio balance	Aggregate loan balance at the relevant date.



Scope Ratings GmbH

Headquarters Berlin	Frankfurt am Main	Paris
Lennéstraße 5	Neue Mainzer Straße 66-68	10 avenue de Messine
D-10785 Berlin	D-60311 Frankfurt am Main	FR-75008 Paris
Phone +49 30 27891 0	Phone +49 69 66 77 389 0	Phone +33 6 6289 3512
Oslo	Madrid	Milan
Karenslyst allé 53	Paseo de la Castellana 141	Via Nino Bixio, 31
N-0279 Oslo	E-28046 Madrid	20129 Milano MI
Phone +47 21 09 38 35	Phone +34 91 572 67 11	Phone +39 02 30315 814

Scope Ratings UK Limited

52 Grosvenor Gardens London SW1W 0AU Phone +44 20 7824 5180

info@scoperatings.com www.scoperatings.com

Disclaimer

© 2025 Scope SE & Co. KGaA and all its subsidiaries including Scope Ratings GmbH, Scope Ratings UK Limited, Scope Fund Analysis GmbH, and Scope ESG Analysis GmbH (collectively, Scope). All rights reserved. The information and data supporting Scope's ratings, rating reports, rating opinions and related research and credit opinions originate from sources Scope considers to be reliable and accurate. Scope does not, however, independently verify the reliability and accuracy of the information and data. Scope's ratings, rating reports, rating opinions, or related research and credit opinions are provided 'as is' without any representation or warranty of any kind. In no circumstance shall Scope or its directors, officers, employees and other representatives be liable to any party for any direct, indirect, incidental or other damages, expenses of any kind, or losses arising from any use of Scope's ratings, rating reports, rating opinions, related research or credit opinions. Ratings and other related credit opinions issued by Scope are, and have to be viewed by any party as, opinions on relative credit risk and not a statement of fact or recommendation to purchase, hold or sell securities. Past performance does not necessarily predict future results. Any report issued by Scope is not a prospectus or similar document related to a debt security or issuing entity. Scope issues credit ratings and related research and opinions with the understanding and expectation that parties using them will assess independently the suitability of each security for investment or transaction purposes. Scope's credit ratings address relative credit risk, they do not address other risks such as market, liquidity, legal, or volatility. The information and data included herein is protected by copyright and other laws. To reproduce, transmit, transfer, disseminate, translate, resell, or store for subsequent use for any such purpose the information and data contained herein, contact Scope Ratings GmbH at Lennéstraße 5, D-10785 Berlin.