

# STRUCTURED FINANCE TRANSACTION PERFORMANCE REPORTING

COUNTRY		
Italy		<b>\</b>
ASSET CLASS		
Consumer ABS	) 	<b>~</b>
TRANSACTION NAME		
Marzio Finance	S.r.l Series 9-2022 .	∨
TRANSACTION PROFIL	LE	
Transaction name	Marzio Finance S.r.l Series 9-2022	
Issuer LEI	8156009FC13322D4B035	
Asset class	Consumer ABS	
Closing date	22 September 2022	
Country of assets	Italy	
Pool type	Static	
REPORT INFORMATIO	N	
Date of publication	5 March 2025	
Last date of investor report	t 3 March 2025	

## TRANSACTION OVERVIEW



## Marzio Finance S.r.I. - Series 9-2022



### **Notes profile**

	Currency <sup>1</sup>	Coupon type¹	Frequency <sup>1</sup>	Spread/ Coupon¹	Outstand	ing balance¹	Credit enha	ancement¹
					Sep 2022	Feb 2025	Oct 2022	Feb 2025
Class A	EUR	Floating	1M	1.10%	304,200,000	56,443,348	16.31%	50.62%
Class J	EUR	Variable	1M		57,865,000	57,865,000	0.00%	0.00%

### **Notes rating**

	Rating	Validity date
Class A	AAA (SF)	22 Sep 2022

### **Accounts**

	Oct 2022	Feb 2025
Cash reserve outstanding <sup>1</sup>	2,281,500 EUR	1,521,000 EUR
Cash reserve target <sup>1</sup>	2,281,500 EUR	1,521,000 EUR

### Counterparties

Entity role	Entity name	Rating	Validity date
Account bank	Citigroup Inc.		
Arranger	Unicredit Bank A.G.	Α	13 Dec 2024
Issuer	Marzio Finance S.r.l.		
Originator	Ibl Istituto Bancario Del Lavoro S.p.A.	BBB	10 Jun 2024
Paying agent	Citigroup Inc.		
Servicer	Ibl Istituto Bancario Del Lavoro S.p.A.	BBB	10 Jun 2024
Swap counterparty IR	Credit Agricole Corporate And Investment Bank		

<sup>2</sup> Source: EDW

<sup>&</sup>lt;sup>1</sup> Source: Transaction report

## TRANSACTION OVERVIEW



## Marzio Finance S.r.I. - Series 9-2022



### Portfolio profile

	Sep 2022	Dec 2024	Jan 2025
Number of loans <sup>1</sup>	23,642	12,370	11,880
Outstanding portfolio balance <sup>1</sup>	352,689,646 EUR	116,016,769 EUR	109,692,348 EUR
Weighted average asset yield1	5.55%	6.20%	

### Concentration

	S	ep 2022	J	an 2025
	Share	Geo/Business	Share	Geo/Business
Top 1 region (employer) <sup>1</sup>	21.03%	Lazio	21.80%	Lazio

	Aug 2022	Dec 2024
	Share	Share
Top 1 obligor <sup>2</sup>	0.02%	0.05%
Top 10 obligor <sup>2</sup>	0.20%	0.44%
Top 100 obligor <sup>2</sup>	1.58%	3.31%

<sup>1</sup> Source: Transaction report

<sup>2</sup> Source: EDW

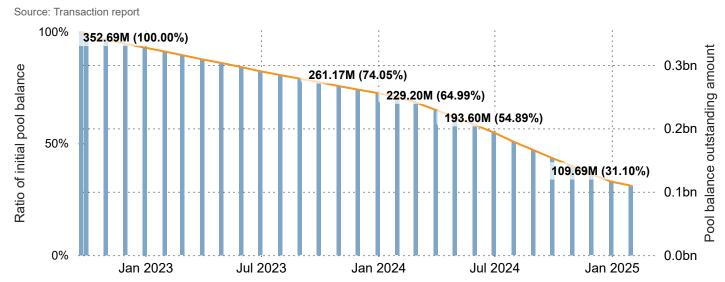
### **ASSET PERFORMANCE | DELINQUENCIES**



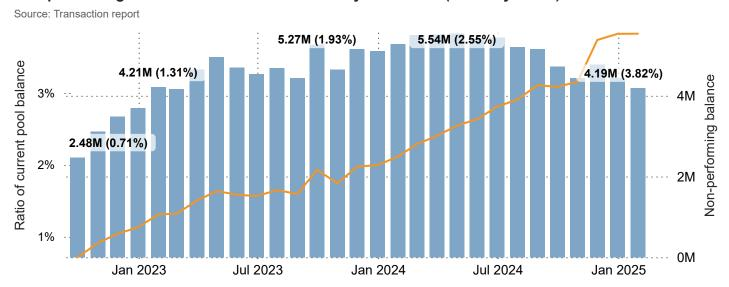
### Marzio Finance S.r.l. - Series 9-2022



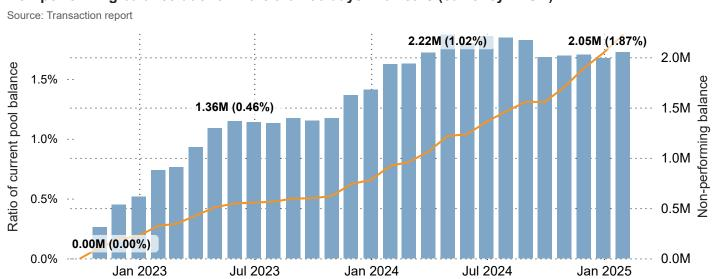
### Asset pool balance (currency : EUR)



### Non-performing balance due for more than 30 days in arrears (currency : EUR)



### Non-performing balance due for more than 90 days in arrears (currency : EUR)



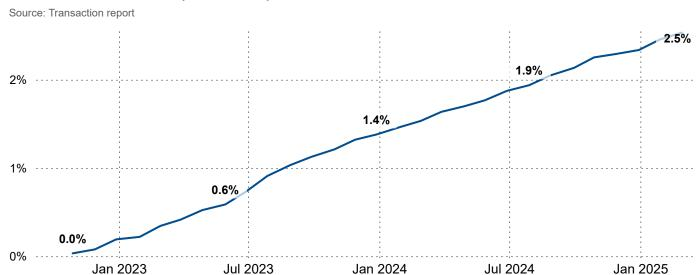
## ASSET PERFORMANCE | DEFAULTS, RECOVERIES & PREPAYMENTS



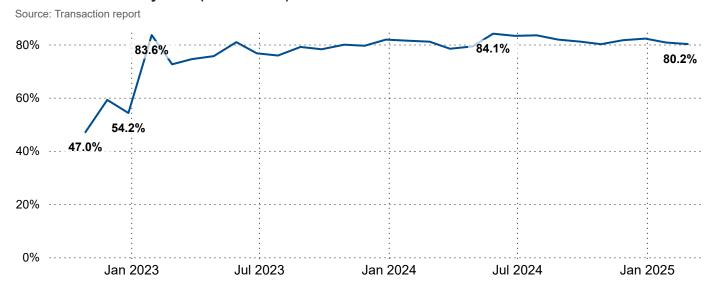
## Marzio Finance S.r.l. - Series 9-2022



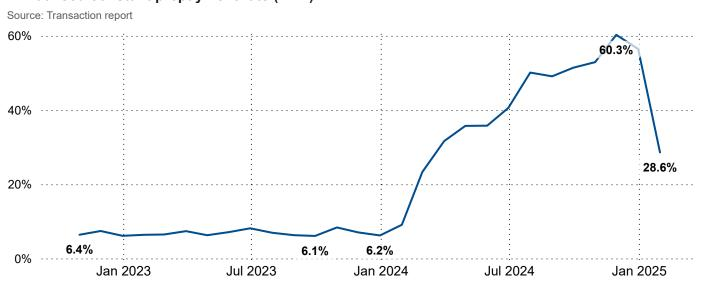
### Cumulative default ratio (default: 8M)



#### Cumulative recovery ratio (default: 8M)



### Annualised constant prepayment rate (CPR)



## ASSET PERFORMANCE | DEFAULTS, RECOVERIES & PREPAYMENTS



## Marzio Finance S.r.l. - Series 9-2022



### Annualised constant default ratio (CDR)



## NOTES PERFORMANCE | NOTES RATING & METRICS



## Marzio Finance S.r.l. - Series 9-2022

... ∨

### **Rating history**

Source: Scope

		<ul><li>Class</li></ul>	s A	
AAA (SF)				Class A : AAA (SF)
AA+ (SF)	:		:	•
AA (SF)				;
AA- (SF)	:	:	· · · · · · · · · · · · · · · · · · ·	:
A+ (SF)				
A (SF)				
A- (SF)				
BBB+ (SF)	:	:	:	:
	· .	•	·	
BBB (SF)				
BBB- (SF)	:	:	:	:
BB+ (SF)	:			:
BB (SF)	:	:	:	:
BB- (SF)	:	:	·	:
B+ (SF)				
B (SF)				
B- (SF)	•••••••••		· · · · · · · · · · · · · · · · · · ·	
CCC (SF)				
CC (SF)				
	:	:	:	:
C (SF)		:		
D (SF)/WD (SF)				

Jan 2024

Jul 2024

Jan 2025

22 Sep 2022

Jan 2023

Jul 2023

Class A AAA (SF)

## NOTES PERFORMANCE | NOTES RATING & METRICS

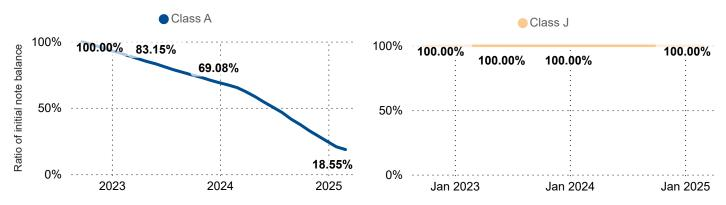


## Marzio Finance S.r.l. - Series 9-2022

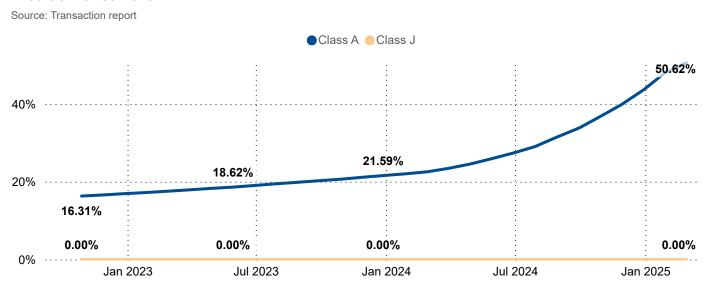


### **Outstanding notes balance**

Source: Transaction report



### **Credit enhancement**



## NOTES PERFORMANCE | NOTES RATING & METRICS



## Marzio Finance S.r.l. - Series 9-2022



### **Notes overcollateralisation**





## **REMARKS ON THE TRANSACTION & GLOSSARY**



## Marzio Finance S.r.I. - Series 9-2022

... ∨

Remarks on the transaction

\_

Field name	Description
Credit enhancement	Either as per the investor report or computed as the ratio of (i) the sum of those liabilities' nominal value which rank junior to the notes under consideration, and (ii) the sum of all liabilities' nominal value.
Cumulative default ratio	Ratio of (i) the sum of defaulted amounts since closing and (ii) the initial portfolio balance.
Cumulative recovery ratio	Ratio of (i) the sum of recovered amounts (as per the investor report definition) and (ii) the sum of defaulted amounts since closing.
Notes overcollateralisation	Ratio of (i) the sum of the aggregate loan balance and the reserve account's balance and (ii) the sum of the relevant notes' and all those notes' nominal value which rank pari-passu or senior to the relevant note.
Outstanding notes balance	The relevant note's nominal value at the relevant date.
Outstanding portfolio balance	Aggregate loan balance at the relevant date.



### Scope Ratings GmbH

Headquarters Berlin	Frankfurt am Main	Paris
Lennéstraße 5	Neue Mainzer Straße 66-68	10 avenue de Messine
D-10785 Berlin	D-60311 Frankfurt am Main	FR-75008 Paris
Phone +49 30 27891 0	Phone +49 69 66 77 389 0	Phone +33 6 6289 3512

Oslo	Madrid	Milan
Karenslyst allé 53 N-0279 Oslo	Paseo de la Castellana 141 E-28046 Madrid	Via Nino Bixio, 31 20129 Milano MI
Phone +47 21 09 38 35	Phone +34 91 572 67 11	Phone +39 02 30315 814

#### Scope Ratings UK Limited

52 Grosvenor Gardens London SW1W 0AU Phone +44 20 7824 5180

info@scoperatings.com www.scoperatings.com

#### **Disclaimer**

© 2025 Scope SE & Co. KGaA and all its subsidiaries including Scope Ratings GmbH, Scope Ratings UK Limited, Scope Fund Analysis GmbH, and Scope ESG Analysis GmbH (collectively, Scope). All rights reserved. The information and data supporting Scope's ratings, rating reports, rating opinions and related research and credit opinions originate from sources Scope considers to be reliable and accurate. Scope does not, however, independently verify the reliability and accuracy of the information and data. Scope's ratings, rating reports, rating opinions, or related research and credit opinions are provided 'as is' without any representation or warranty of any kind. In no circumstance shall Scope or its directors, officers, employees and other representatives be liable to any party for any direct, indirect, incidental or other damages, expenses of any kind, or losses arising from any use of Scope's ratings, rating reports, rating opinions, related research or credit opinions. Ratings and other related credit opinions issued by Scope are, and have to be viewed by any party as, opinions on relative credit risk and not a statement of fact or recommendation to purchase, hold or sell securities. Past performance does not necessarily predict future results. Any report issued by Scope is not a prospectus or similar document related to a debt security or issuing entity. Scope issues credit ratings and related research and opinions with the understanding and expectation that parties using them will assess independently the suitability of each security for investment or transaction purposes. Scope's credit ratings address relative credit risk, they do not address other risks such as market, liquidity, legal, or volatility. The information and data included herein is protected by copyright and other laws. To reproduce, transmit, transfer, disseminate, translate, resell, or store for subsequent use for any such purpose the information and data contained herein, contact Scope Ratings GmbH at Lennéstraße 5, D-10785 Berlin.