

STRUCTURED FINANCE TRANSACTION PERFORMANCE REPORTING

COUNTRY		
France		~
ASSET CLASS		
SME ABS		~
TRANSACTION NAME		
FCT Bpifrance SM	IE 2019-1	∨
TRANSACTION PROFILE		
Transaction name	FCT Bpifrance SME 2019-1	
Issuer LEI	9695004QAF3VC8YD0759	
Asset class	SME ABS	
Closing date	17 October 2019	
Country of assets	France	
Pool type	Replenishment	
REPORT INFORMATION		
Date of publication	1 July 2025	
Last date of investor report	31 May 2025	

TRANSACTION OVERVIEW



FCT Bpifrance SME 2019-1



Notes profile

	Currency ¹	Coupon type¹	Frequency ¹	Spread/ Coupon¹	Outstanding balance¹		Credit enha	ancement¹
					Oct 2019	May 2025	Nov 2019	May 2025
Class A	EUR	Fixed	3M	0.20%	1,550,900,000	2,769,891,891	22.50%	20.00%
Class B	EUR	Fixed	3M	0.25%	450,300,000	692,421,807	0.00%	0.00%
Residual Units	EUR	Fixed	3M	0.25%	58,136	58,136	0.00%	0.00%

Notes rating

	Rating	Validity date
Class A	AAA (SF)	25 Oct 2019

Accounts

	Nov 2019	May 2025
Cash reserve outstanding ¹	4,000,000 EUR	5,950,000 EUR
Cash reserve target ¹	4,000,000 EUR	5,950,000 EUR

Counterparties

Entity role	Entity name	Rating	Validity date
Account bank	BNP Paribas	AA-	13 Dec 2024
Arranger	Bpifrance Financement		
Cash manager	Eurotitrisation		
Issuer	Fct Bpifrance Sme 2019-1		
Monitoring agent	Eurotitrisation		
Originator	Bpifrance Financement		
Paying agent	BNP Paribas	AA-	13 Dec 2024
Servicer	Bpifrance Financement		

² Source: EDW

¹ Source: Transaction report

TRANSACTION OVERVIEW



FCT Bpifrance SME 2019-1



Portfolio profile

	Nov 2019	Oct 2021	May 2025
Number of loans¹	4,308 EUR	6,847 EUR	7,179 EUR
Outstanding portfolio balance ¹	1,999,683,286 EUR	3,462,370,889 EUR	3,462,209,188 EUR
Weighted average asset yield1	1.80%	1.65%	2.20%
Weighted average remaining term ¹	127 months	121 months	105 months

Concentration

	N	ov 2019		May 2021		Dec 2024	N	lay 2025
	Share	Geo/Business	Share	Geo/Business	Share	Geo/Business	Share	Geo/Business
Top 1 region (borrower) ¹	18.70%	lle-de-France	16.95%	lle-de-France	20.89%	lle-de-France	21.70%	lle-de-France
Top 1 sector ²			52.43%	(68.20) Rental and operating of own or leased real estate	56.66%	(68.20) Rental and operating of own or leased real estate		

	Nov 2019	May 2021	Dec 2024	May 2025
	Share	Share	Share	Share
Top 1 obligor ¹	0.39%	0.38%	0.33%	0.34%
Top 10 obligor ¹	3.74%	3.52%	3.11%	3.15%
Top 100 obligor ²		23.80%	17.50%	

² Source: EDW

¹ Source: Transaction report

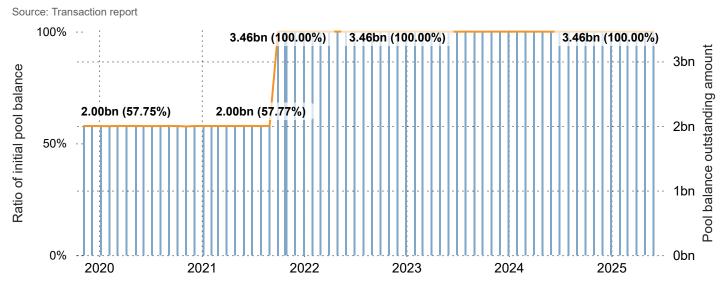
ASSET PERFORMANCE | DELINQUENCIES



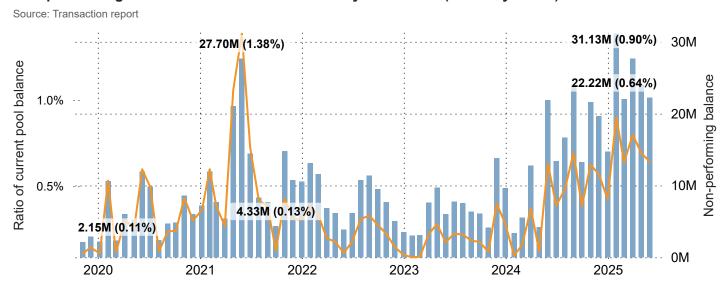
FCT Bpifrance SME 2019-1



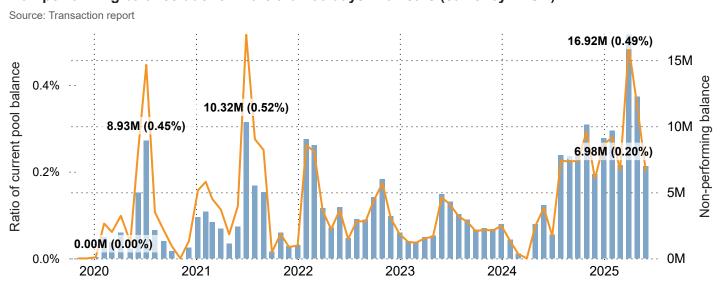
Asset pool balance (currency: EUR)



Non-performing balance due for more than 30 days in arrears (currency: EUR)



Non-performing balance due for more than 90 days in arrears (currency : EUR)



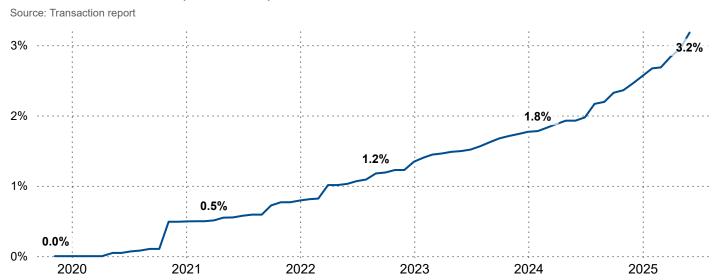
ASSET PERFORMANCE | DEFAULTS, RECOVERIES & PREPAYMENTS



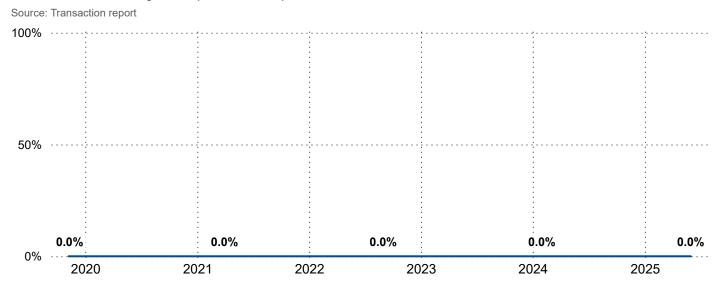
FCT Bpifrance SME 2019-1



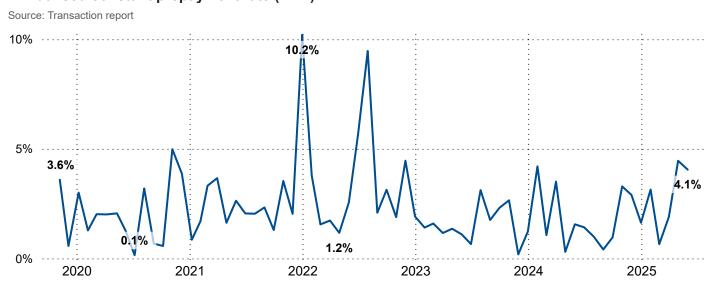
Cumulative default ratio (default : 6M)



Cumulative recovery ratio (default : 6M)



Annualised constant prepayment rate (CPR)



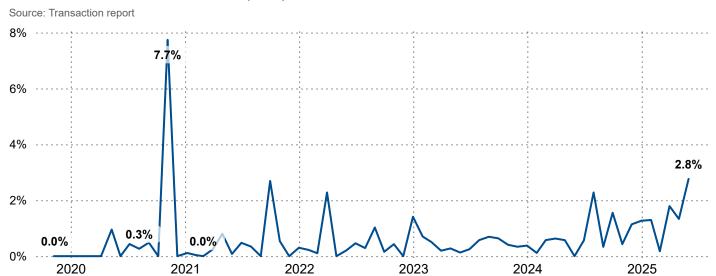
ASSET PERFORMANCE | DEFAULTS, RECOVERIES & PREPAYMENTS



FCT Bpifrance SME 2019-1



Annualised constant default ratio (CDR)



NOTES PERFORMANCE | NOTES RATING & METRICS



FCT Bpifrance SME 2019-1



Rating history

Source: Scope

Class A

AAA (SF)					Class A : AAA (SF)
AA+ (SF)	:	:	:		:
AA (SF)	:	:	:	:	:
AA- (SF)	· · · · · · · · · · · · · · · · · · ·	· · · · · · · · · · · · · · · · · · ·	:	:	· · · · · · · · · · · · · · · · · · ·
A+ (SF)	· · · · · · · · · · · · · · · · · · ·	· · · · · · · · · · · · · · · · · · ·	:	· · · · · · · · · · · · · · · · · · ·	:
A (SF)	:	· · · · · · · · · · · · · · · · · · ·	:	:	· · · · · · · · · · · · · · · · · · ·
A- (SF)	· · · · · · · · · · · · · · · · · · ·	· · · · · · · · · · · · · · · · · · ·	· • • • • • • • • • • • • • • • • • • •	:	:
BBB+ (SF)	:	· · · · · · · · · · · · · · · · · · ·	:	:	· · · · · · · · · · · · · · · · · · ·
BBB (SF)		• • • • • • • • • • • • • • • • • • • •			
BBB- (SF)	· · · · · · · · · · · · · · · · · · ·	· · · · · · · · · · · · · · · · · · ·	:	:	· · · · · · · · · · · · · · · · · · ·
BB+ (SF)	:	· · · · · · · · · · · · · · · · · · ·	· · · · · · · · · · · · · · · · · · ·	:	
BB (SF)	:	· · · · · · · · · · · · · · · · · · ·	· · · · · · · · · · · · · · · · · · ·	:	:
BB- (SF)	· · · · · · · · · · · · · · · · · · ·	· · · · · · · · · · · · · · · · · · ·	:	:	· · · · · · · · · · · · · · · · · · ·
B+ (SF)				:	
B (SF)	:	· · · · · · · · · · · · · · · · · · ·	:	· · · · · · · · · · · · · · · · · · ·	:
B- (SF)					
CCC (SF)	· · · · · · · · · · · · · · · · · · ·	· · · · · · · · · · · · · · · · · · ·	:	· · · · · · · · · · · · · · · · · · ·	· · · · · · · · · · · · · · · · · · ·
CC (SF)		· · · · · · · · · · · · · · · · · · ·		:	
C (SF)	· · · · · · · · · · · · · · · · · · ·	· · · · · · · · · · · · · · · · · · ·	· · · · · · · · · · · · · · · · · · ·	· · · · · · · · · · · · · · · · · · ·	· · · · · · · · · · · · · · · · · · ·
D (SF)/WD (SF)		:		:	:
2020	2021	2022	2023	2024	2025

17 Oct 2019 25 Oct 2019

Class A AAA (SF) AAA (SF)

NOTES PERFORMANCE | NOTES RATING & METRICS

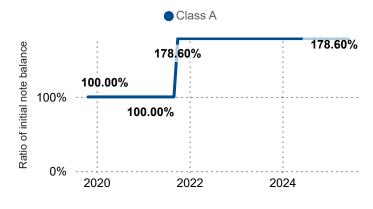


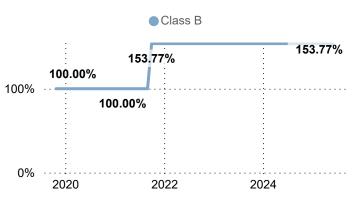
FCT Bpifrance SME 2019-1



Outstanding notes balance

Source: Transaction report

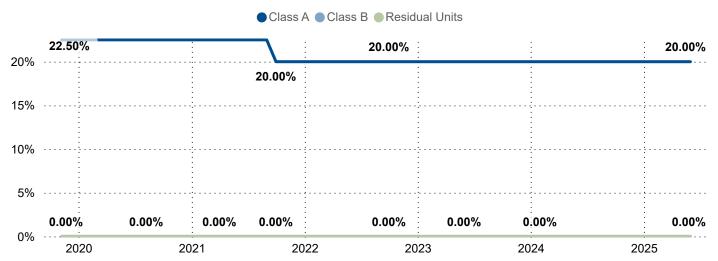






Credit enhancement

Source: Transaction report



NOTES PERFORMANCE | NOTES RATING & METRICS



FCT Bpifrance SME 2019-1



Notes overcollateralisation







REMARKS ON THE TRANSACTION & GLOSSARY



FCT Bpifrance SME 2019-1



Remarks on the transaction

The transaction was upsized from EUR 2.0bln at closing to EUR 3.4bln on October 2021. In addition, the revolving period has been extended twice since closing (once in 2022 and more recently in October 2023) ultimately extending the period to October 2025. All defaulted loans to date have been repurchased by Bpifrance. The outstanding defaulted loan amount is 0.00 EUR.

Field name	Description
Credit enhancement	Either as per the investor report or computed as the ratio of (i) the sum of those liabilities' nominal value which rank junior to the notes under consideration, and (ii) the sum of all liabilities' nominal value.
Cumulative default ratio	Ratio of (i) the sum of defaulted amounts since closing and (ii) the initial portfolio balance.
Cumulative recovery ratio	Ratio of (i) the sum of recovered amounts (as per the investor report definition) and (ii) the sum of defaulted amounts since closing.
Notes overcollateralisation	Ratio of (i) the sum of the aggregate loan balance and the reserve account's balance and (ii) the sum of the relevant notes' and all those notes' nominal value which rank pari-passu or senior to the relevant note.
Outstanding notes balance	The relevant note's nominal value at the relevant date.
Outstanding portfolio balance	Aggregate loan balance at the relevant date.



Scope Ratings GmbH

Headquarters Berlin	Frankfurt am Main	Paris
Lennéstraße 5	Neue Mainzer Straße 66-68	10 avenue de Messine
D-10785 Berlin	D-60311 Frankfurt am Main	FR-75008 Paris
Phone +49 30 27891 0	Phone +49 69 66 77 389 0	Phone +33 6 6289 3512

Oslo	Madrid	Milan
Karenslyst allé 53 N-0279 Oslo	Paseo de la Castellana 141 E-28046 Madrid	Via Nino Bixio, 31 20129 Milano MI
Phone +47 21 09 38 35	Phone +34 91 572 67 11	Phone +39 02 30315 814

Scope Ratings UK Limited

52 Grosvenor Gardens London SW1W 0AU Phone +44 20 7824 5180

info@scoperatings.com www.scoperatings.com

Disclaimer

© 2025 Scope SE & Co. KGaA and all its subsidiaries including Scope Ratings GmbH, Scope Ratings UK Limited, Scope Fund Analysis GmbH, and Scope ESG Analysis GmbH (collectively, Scope). All rights reserved. The information and data supporting Scope's ratings, rating reports, rating opinions and related research and credit opinions originate from sources Scope considers to be reliable and accurate. Scope does not, however, independently verify the reliability and accuracy of the information and data. Scope's ratings, rating reports, rating opinions, or related research and credit opinions are provided 'as is' without any representation or warranty of any kind. In no circumstance shall Scope or its directors, officers, employees and other representatives be liable to any party for any direct, indirect, incidental or other damages, expenses of any kind, or losses arising from any use of Scope's ratings, rating reports, rating opinions, related research or credit opinions. Ratings and other related credit opinions issued by Scope are, and have to be viewed by any party as, opinions on relative credit risk and not a statement of fact or recommendation to purchase, hold or sell securities. Past performance does not necessarily predict future results. Any report issued by Scope is not a prospectus or similar document related to a debt security or issuing entity. Scope issues credit ratings and related research and opinions with the understanding and expectation that parties using them will assess independently the suitability of each security for investment or transaction purposes. Scope's credit ratings address relative credit risk, they do not address other risks such as market, liquidity, legal, or volatility. The information and data included herein is protected by copyright and other laws. To reproduce, transmit, transfer, disseminate, translate, resell, or store for subsequent use for any such purpose the information and data contained herein, contact Scope Ratings GmbH at Lennéstraße 5, D-10785 Berlin.