

STRUCTURED FINANCE TRANSACTION PERFORMANCE REPORTING

COUNTRY	
Spain	\
ASSET CLASS	
RMBS	_
TRANSACTION NAME	
Fondo de Tituliza	acion, RMBS Prado VII 🗸
TRANSACTION PROFILE	.
Transaction name	Fondo de Titulizacion, RMBS Prado VII
Issuer LEI	984500EC0C9055873D70
Asset class	RMBS
Closing date	12 November 2020
Country of assets	Spain
Pool type	Static
REPORT INFORMATION	
Date of publication	27 June 2025
Last date of investor report	16 June 2025

TRANSACTION OVERVIEW



Fondo de Titulizacion, RMBS Prado VII



Notes profile

	Currency ¹	Coupon type¹	Frequency ¹	Spread/ Coupon¹	Outstand	ling balance¹	Credit enha	ancement ¹
					Nov 2020	Jun 2025	Mar 2021	Jun 2025
Class A	EUR	Floating	3M	0.70%	442,900,000	227,878,118	14.44%	24.04%
Class B	EUR	Floating	3M	0.80%	38,600,000	38,600,000	6.71%	11.17%
Class C	EUR	Floating	3M	0.90%	33,500,000	33,500,000	0.00%	0.00%

Notes rating

	Rating	Validity date
Class A	AAA (SF)	02 Dec 2024
Class B	AA+ (SF)	02 Dec 2024

Accounts

	Mar 2021	Jun 2025
Cash reserve outstanding ¹	9,988,626 EUR	5,999,562 EUR
Cash reserve target ¹	9,988,626 EUR	5,999,562 EUR

Counterparties

Entity role	Entity name	Rating	Validity date
Account bank	Banco Santander S.A.	AA-	13 Dec 2024
Arranger	Banco Santander S.A.	AA-	13 Dec 2024
Arranger	BNP Paribas	AA-	13 Dec 2024
Bus facilitator	Banco Santander S.A.	AA-	13 Dec 2024
Issuer	Fondo De Titulizacion Rmbs Prado Vii		
Originator	Union De Creditos Inmobiliarios S.A.		
Paying agent	BNP Paribas	AA-	13 Dec 2024
Servicer	Union De Creditos Inmobiliarios S.A.		
Swap counterparty IR	Banco Santander S.A.	AA-	13 Dec 2024

² Source: EDW

¹ Source: Transaction report

TRANSACTION OVERVIEW



Fondo de Titulizacion, RMBS Prado VII



Portfolio profile

	Oct 2020	Mar 2021	Jun 2025
Number of loans¹		4,179	3,137
Outstanding portfolio balance ¹	515,000,039 EUR	499,431,276 EUR	299,978,095 EUR
Weighted average asset yield1		2.14%	3.20%
Weighted average LTV (Current) ¹		66.30%	58.07%
Weighted average remaining term ¹		302 months	251 months

Concentration

		Mar 2021	Jun 2025	
	Share	Geo/Business	Share	Geo/Business
Top 1 region (borrower) ¹	34.09%	Comunidad de Madrid	32.59%	Comunidad de Madrid

	Mar 2021	Sep 2021	Dec 2024	Jun 2025
	Share	Share	Share	Share
Top 1 obligor ¹	0.14%	0.15%	0.20%	0.21%
Top 10 obligor ²		1.31%	1.71%	
Top 100 obligor ²		8.08%	9.73%	

¹ Source: Transaction report

² Source: EDW

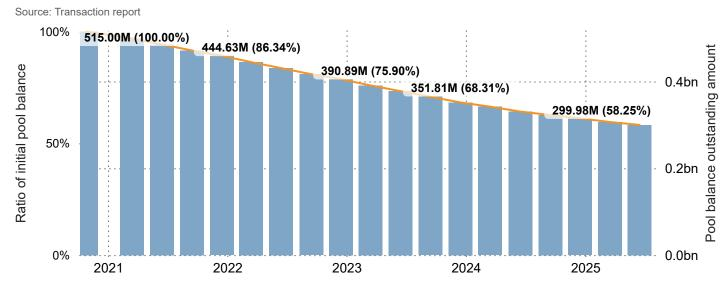
ASSET PERFORMANCE | DELINQUENCIES



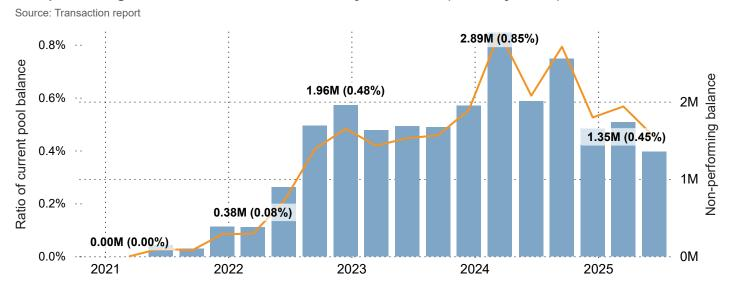
Fondo de Titulizacion, RMBS Prado VII



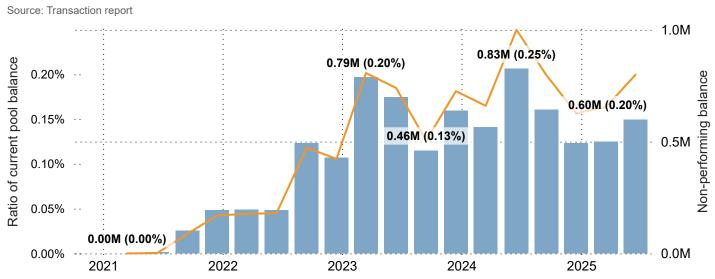
Asset pool balance (currency: EUR)



Non-performing balance due for more than 30 days in arrears (currency : EUR)



Non-performing balance due for more than 90 days in arrears (currency : EUR)



ASSET PERFORMANCE | DEFAULTS, RECOVERIES & PREPAYMENTS

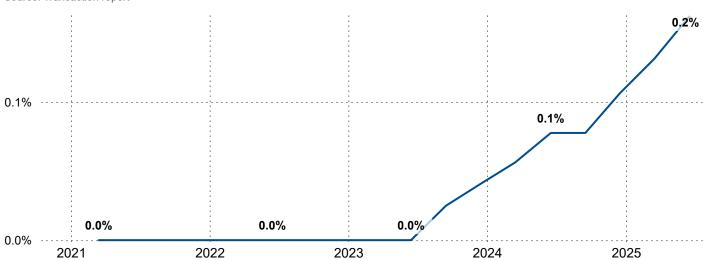


Fondo de Titulizacion, RMBS Prado VII

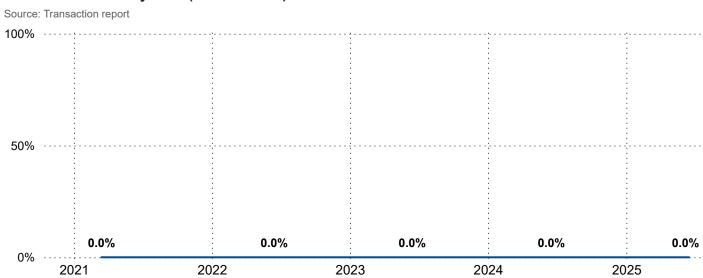


Cumulative default ratio (default : 12M)



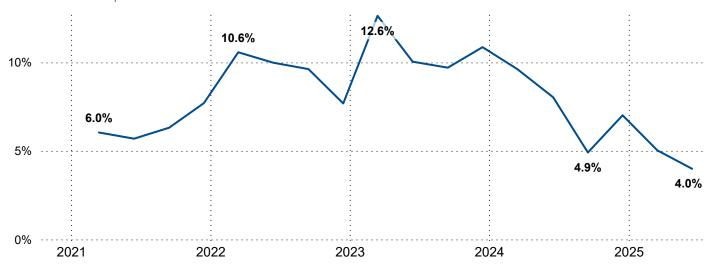


Cumulative recovery ratio (default: 12M)



Annualised constant prepayment rate (CPR)





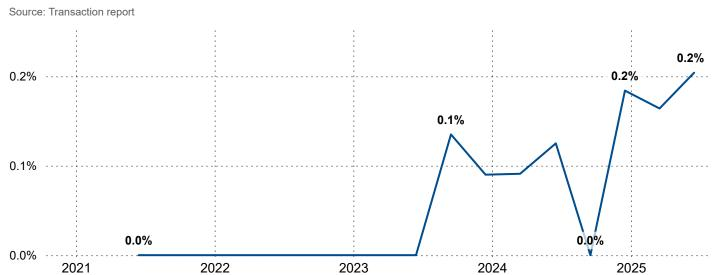
ASSET PERFORMANCE | DEFAULTS, RECOVERIES & PREPAYMENTS



Fondo de Titulizacion, RMBS Prado VII



Annualised constant default ratio (CDR)



NOTES PERFORMANCE | NOTES RATING & METRICS




Fondo de Titulizacion, RMBS Prado VII



Rating history

Source: Scope

2021



2023

2024

2025

	26 Oct 2020	12 Nov 2020	04 Nov 2021	19 Jun 2024	08 Aug 2024	02 Dec 2024
Class A	AAA (SF)	AAA (SF)	AAA (SF)	AAA (SF)		AAA (SF)
Class B	A- (SF)	A- (SF)	A- (SF)	A (SF)	A (SF)	AA+ (SF)

2022

NOTES PERFORMANCE | NOTES RATING & METRICS

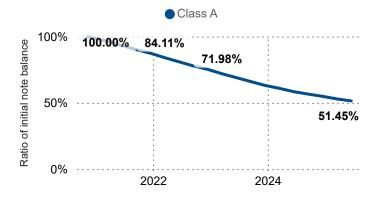


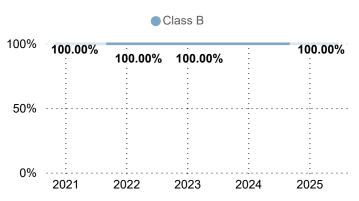
Fondo de Titulizacion, RMBS Prado VII

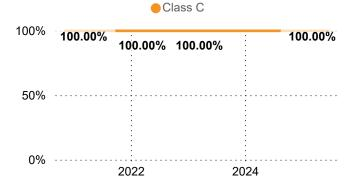


Outstanding notes balance

Source: Transaction report

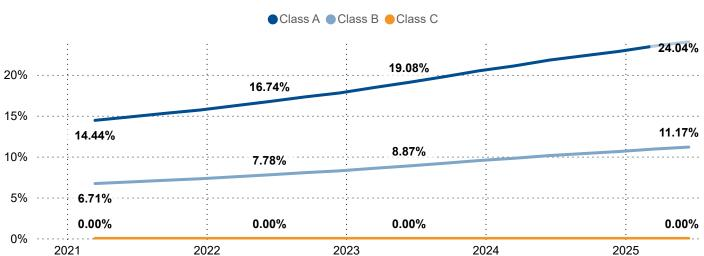






Credit enhancement

Source: Transaction report



NOTES PERFORMANCE | NOTES RATING & METRICS

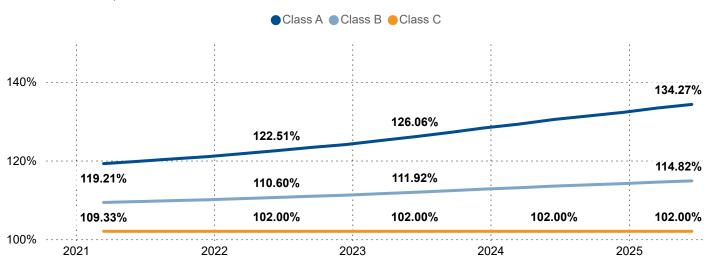


Fondo de Titulizacion, RMBS Prado VII



Notes overcollateralisation

Source: Transaction report





REMARKS ON THE TRANSACTION & GLOSSARY



Fondo de Titulizacion, RMBS Prado VII

... ∨

Remarks on the transaction

-

Field name	Description
Credit enhancement	Either as per the investor report or computed as the ratio of (i) the sum of those liabilities' nominal value which rank junior to the notes under consideration, and (ii) the sum of all liabilities' nominal value.
Cumulative default ratio	Ratio of (i) the sum of defaulted amounts since closing and (ii) the initial portfolio balance.
Cumulative recovery ratio	Ratio of (i) the sum of recovered amounts (as per the investor report definition) and (ii) the sum of defaulted amounts since closing.
Notes overcollateralisation	Ratio of (i) the sum of the aggregate loan balance and the reserve account's balance and (ii) the sum of the relevant notes' and all those notes' nominal value which rank pari-passu or senior to the relevant note.
Outstanding notes balance	The relevant note's nominal value at the relevant date.
Outstanding portfolio balance	Aggregate loan balance at the relevant date.



Scope Ratings GmbH

Headquarters Berlin	Frankfurt am Main	Paris
Lennéstraße 5	Neue Mainzer Straße 66-68	10 avenue de Messine
D-10785 Berlin	D-60311 Frankfurt am Main	FR-75008 Paris
Phone +49 30 27891 0	Phone +49 69 66 77 389 0	Phone +33 6 6289 3512

Oslo	Madrid	Milan
Karenslyst allé 53 N-0279 Oslo	Paseo de la Castellana 141 E-28046 Madrid	Via Nino Bixio, 31 20129 Milano MI
Phone +47 21 09 38 35	Phone +34 91 572 67 11	Phone +39 02 30315 814

Scope Ratings UK Limited

52 Grosvenor Gardens London SW1W 0AU Phone +44 20 7824 5180

info@scoperatings.com www.scoperatings.com

Disclaimer

© 2025 Scope SE & Co. KGaA and all its subsidiaries including Scope Ratings GmbH, Scope Ratings UK Limited, Scope Fund Analysis GmbH, and Scope ESG Analysis GmbH (collectively, Scope). All rights reserved. The information and data supporting Scope's ratings, rating reports, rating opinions and related research and credit opinions originate from sources Scope considers to be reliable and accurate. Scope does not, however, independently verify the reliability and accuracy of the information and data. Scope's ratings, rating reports, rating opinions, or related research and credit opinions are provided 'as is' without any representation or warranty of any kind. In no circumstance shall Scope or its directors, officers, employees and other representatives be liable to any party for any direct, indirect, incidental or other damages, expenses of any kind, or losses arising from any use of Scope's ratings, rating reports, rating opinions, related research or credit opinions. Ratings and other related credit opinions issued by Scope are, and have to be viewed by any party as, opinions on relative credit risk and not a statement of fact or recommendation to purchase, hold or sell securities. Past performance does not necessarily predict future results. Any report issued by Scope is not a prospectus or similar document related to a debt security or issuing entity. Scope issues credit ratings and related research and opinions with the understanding and expectation that parties using them will assess independently the suitability of each security for investment or transaction purposes. Scope's credit ratings address relative credit risk, they do not address other risks such as market, liquidity, legal, or volatility. The information and data included herein is protected by copyright and other laws. To reproduce, transmit, transfer, disseminate, translate, resell, or store for subsequent use for any such purpose the information and data contained herein, contact Scope Ratings GmbH at Lennéstraße 5, D-10785 Berlin.