# **Sovereign & Public Sector**

22 March 2024



# Kingdom of Spain

Rating report

# **Rating rationale**

The revision of the Outlook on Spain's A- sovereign credit ratings to Positive from Stable reflects the following rating drivers:

**Enhanced economic resilience:** Spain's large and diversified economy has been able to weather the energy and inflation crisis, highlighting its comparative advantages and demonstrating a strong recent performance and positive labour market dynamics, supported by past labour market and pension reforms. The execution of Next Generation EU funds and increased investment contribute to robust GDP growth prospects. Material progress in strengthening Spain's competitiveness is driven by fundamental enhancements in its external position. An improving net international investment position, sustained private sector deleveraging, and status as a core euro area member, are supporting macroeconomic stability.

**Strengthening fiscal fundamentals**: The reinforcement of fiscal fundamentals is underscored by sustained revenue growth through expansion of affiliate enterprises and a restraint in spending growth. The projected enhancements in the primary balance are offsetting additional interest expenses. Public debt is characterised by a favourable profile, with the average cost of debt set to remain moderate compared to historical standards.

**Rating challenges:** i) a high level of public debt; ii) elevated structural unemployment; and iii) long-term budgetary pressures resulting from unfavourable demographic trends, particularly the increasing expenditure on pensions.

# Figure 1: Spain's sovereign rating drivers

Risk pillars -		Quan	Quantitative		Political risk**	Qualitative***	Final	
кізк р			Indicative rating	Notches	Notches	Notches	rating	
Domes	stic economic risk	35%	аа			0		
Public finance risk		20%	bb+			-1/3		
Extern	External economic risk		b	FUD	Creatin	0		
Financ	Financial stability risk		аа	EUR	Spain	0		
	Environmental factors	5%	bbb+	[+1]	[-0]	0	A-	
ESG risk	Social factors	7.5%	b-			- 1/3		
Hor	Governance factors	12.5%	аа			0		
Sovereign Quantitative Model		а				-1		
Additi	onal considerations	tions				0		

\*The reserve-currency quantitative adjustment applies to currencies in the IMF's Special Drawing Rights (SDR) basket. \*\*The political-risk quantitative adjustment is based on the World Bank's Political Stability & Absence of Violence/Terrorism index. \*\*\*The qualitative scorecard analyst adjustments, capped at one notch per rating pillar, are weighted equally with an aggregate adjustment rounded to the nearest integer. For details, please see Scope's <u>Sovereign Rating Methodology</u>. Source: Scope Ratings.

#### Foreign currency

Long-term issuer rating/Outlook

A-/Positive

Senior unsecured debt

A-/Positive

Short-term issuer rating/Outlook



#### Local currency

Long-term issuer rating/Outlook

A-/Positive

Senior unsecured debt

A-/Positive

Short-term issuer rating/Outlook

#### Lead Analyst

Jakob Suwalski +34 919491 663 j.suwalski@scoperatings.com

#### Team Leader

Alvise Lennkh-Yunus +49 69 6677389-85 a.lennkh@scoperatings.com



# **Credit strengths and challenges**

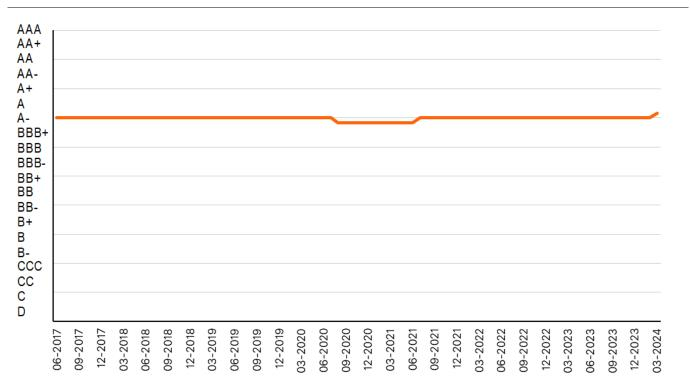
Credit strengths	Credit challenges
Large, diversified economy	High public debt
Favourable debt profile	Budgetary pressures resulting from ageing
Euro area membership	Elevated structural unemployment

# Outlook and rating triggers

The Positive Outlook reflects Scope's view that risks to the ratings are titled to the upside over the next 12 to 18 months.

Positive rating-change drivers	Negative rating-change drivers
<ul> <li>Growth prospects improve, surpassing our baseline projections, indicating, for example, increased potential growth</li> </ul>	<ul> <li>Low economic growth or protracted fiscal deterioration reverse the trend of declining debt-to-GDP trajectory</li> </ul>
<ul> <li>Improvement in public finances, putting public debt on a firm downward trajectory</li> </ul>	An increase in domestic political risk materially deteriorates Spain's     economic conditions and government finances

# Figure 2: Rating history<sup>1</sup>



<sup>1</sup>Foreign-currency long-term issuer rating. Positive/Negative Outlooks are treated with a +/-0.33-notch adjustment. Credit Watch positive/negative with a +/-0.67-notch adjustment. Source: Scope Ratings.

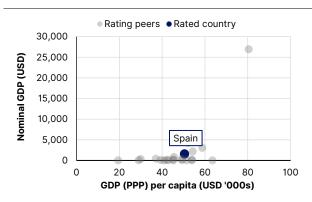


# Domestic economic risk

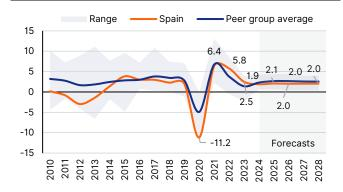
#### Overview of Scope's assessments of Spain's Domestic Economic Risk

SQM* indicative rating	Analytical component	Assessment	Notch adjustment	Rationale
	Growth potential and outlook	Neutral	0	Moderate growth potential in line with peers
аа	Monetary policy framework	Neutral	0	ECB is a highly credible and effective central bank
	Macroeconomic stability and sustainability	Neutral	0	Large and diversified economy but still elevated unemployment

#### Figure 3: Nominal GDP and GDP per capita



#### Figure 4: Real GDP growth, %



Source: IMF World Economic Outlook (WEO), Scope Ratings

#### Source: IMF WEO, Scope Ratings forecasts

### Public finance risk

#### Overview of Scope's assessments of Spain's Public Finance Risk

SQM indicative rating	Analytical component	Assessment	Notch adjustment	Rationale
	Fiscal policy framework	Weak	-1/3	Long-term budgetary pressures resulting from population ageing; uncertainties regarding fiscal dynamics between the central government and regional administrations
bb+	Long-term debt trajectory	Neutral	0	High public debt to decline slowly over medium term
	Debt profile and market access	Neutral	0	Strong market access and solid investor base; safe debt composition with large central bank holdings

#### Figure 5: Contributions to change in debt levels, pps of GDP

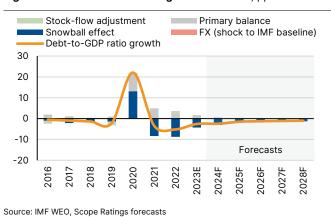
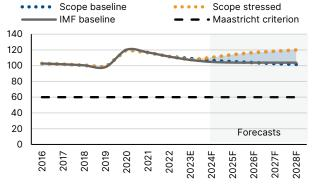


Figure 6: Debt-to-GDP forecasts, % of GDP



Source: IMF WEO, Scope Ratings forecasts

\*Sovereign Quantitative Model.

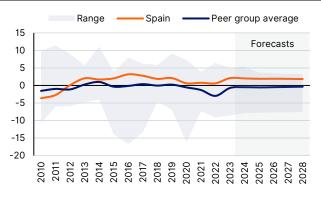


# External economic risk

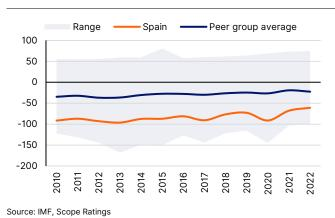
#### Overview of Scope's assessments of Spain's External Economic Risk

SQM indicative rating	Analytical component	Assessment	Notch adjustment	Rationale
	Current account resilience	Neutral	0	Strong tourism exports; improving trade balance reflects enhancements in competitiveness
b	External debt structure	Neutral	0	Ongoing external rebalancing; meaningful shares by the government and central bank
	Resilience to short-term external shocks	Neutral	0	Euro area membership shields against short-term external shocks

#### Figure 7: Current-account balance, % of GDP



#### Figure 8: Net international investment position (NIIP), % GDP



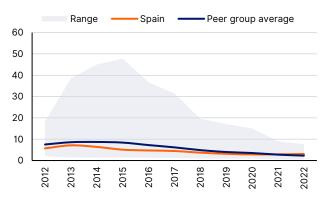
Source: IMF WEO forecasts, Scope Ratings

Financial stability risk

#### Overview of Scope's assessments of Spain's Financial Stability Risk

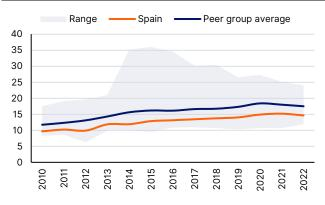
SQM indicative rating	Analytical component	Assessment	Notch adjustment	Rationale
	Banking sector performance	Neutral	0	Banking-system capitalisation remains sound, improvements in profitability
аа	Financial sector oversight and governance	Neutral	0	Effective oversight under European Banking Union authorities and the Bank of Spain
	Financial imbalances	Neutral	0	Private sector deleveraging process

#### Figure 9: Non-performing loans, % of total loans



Source: World Bank (WB), Scope Ratings

#### Figure 10: Tier 1 capital, % of risk-weighted assets



Source: IMF, Scope Ratings

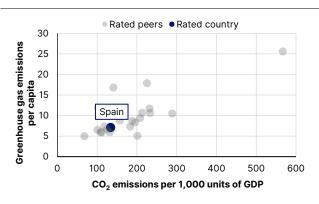


# Environmental, Social and Governance (ESG) risk

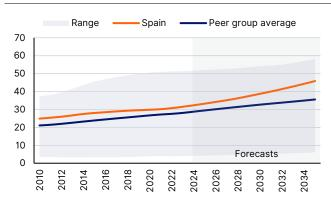
#### Overview of Scope's assessments of Spain's ESG Risk

SQM indicative rating	Analytical component	Assessment	Notch adjustment	Rationale
	Environmental factors	Neutral	0	Exposure to natural disasters; ambitious commitment to achieve carbon neutrality by 2050
bbb+	Social factors	Weak	-1/3	Adverse demographic trends; significant structural unemployment and low wages compared to rating peers
	Governance factors	Neutral	0	Improvements in the labour market thanks to reform implementation

#### Figure 11: CO<sub>2</sub> emissions per GDP, mtCO<sub>2</sub>e



#### Figure 12: Old-age dependency ratio, %



Source: European Commission (EC), Scope Ratings

Source: United Nations (UN), Scope Ratings

# **Reserve-currency adjustment**

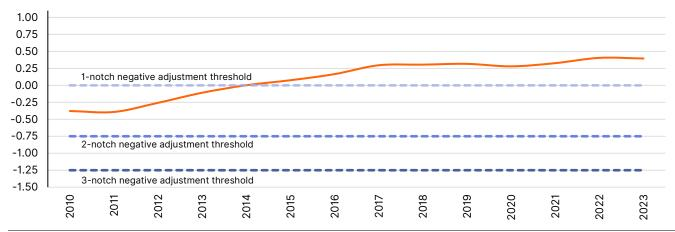
#### Figure 13: IMF SDR basket and Scope reserve-currency adjustment

Currency	U.S. dollar	Euro	Chinese yuan	Japanese yen	Pound sterling	Other
IMF SDR basket weights, %	43.4	29.3	12.3	7.6	7.4	0.0
Positive adjustment, notches	3	1	1	1	1	0

Source: IMF, Scope Ratings

# **Political-risk adjustment**

#### Figure 14: WB Political Stability & Absence of Violence/Terrorism index, Spain, 3-year moving average



Source: WB, Scope Ratings

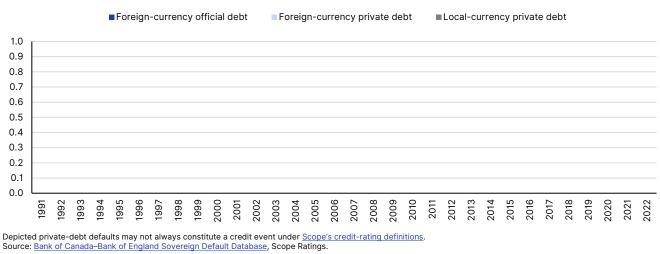


# **Additional considerations**

No adjustment was applied to the rating from additional considerations.

# Appendix I. Sovereign default history

Figure 15: Sovereign default history, USD m



# **Appendix II. Rating peers**

Rating peers are related to sovereigns with an indicative rating in the same rating category or adjacent categories, as assigned by Scope's sovereign quantitative model after accounting for methodological reserve-currency and political-risk adjustments.

France Italy Portugal	Peer group*
•	France
Portugal	Italy
	Portugal

\* Select publicly-rated sovereigns only; the full sample of sovereign-rating peers may be larger.

# Appendix III. Economic development and default indicators

**IMF** Development Classification 5y USD CDS spread (bp) as of 19 March 2024 Advanced economy

37

# Appendix IV. Statistical table for selected SQM indicators

This table presents a selection of the indicators (24 out of 30 - with the governance indicator reflecting a composite of five indicators) used in Scope's quantitative model, in line with Scope's Sovereign Rating Methodology. The metrics and sources for the data presented here ensure comparability across global country peers and may therefore differ from data from national and other select international statistical series.

Pillar	Core variable	Source	2018	2019	2020	2021	2022	2023
nic	GDP per capita (PPP), USD '000s	IMF	41.4	42.6	38.1	42.4	47.7	50.5
onor	Nominal GDP, USD bn	IMF	1,422	1,394	1,277	1,447	1,419	1,582
Domestic Economic	Real growth, %	IMF	2.3	2.0	-11.2	6.4	5.8	2.5
nesti	CPI inflation, %	IMF	1.7	0.8	-0.3	3.0	8.3	3.5
Don	Unemployment rate, %	WB	15.3	14.1	15.5	14.8	13.0	-
0.0	Public debt, % of GDP	IMF	100.4	98.2	120.3	116.8	111.6	107.3
Public Finance	Net interest payment, % of government revenue	IMF	5.6	5.2	4.9	4.5	5.0	4.8
	Primary balance, % of GDP	IMF	-0.4	-1.0	-8.1	-4.8	-2.6	-1.8
le je	Current-account balance, % of GDP	IMF	1.9	2.1	0.6	0.8	0.6	2.1
External Economic	Total reserves, months of imports	WB	1.6	1.7	2.3	2.0	1.8	-
шщ	NIIP, % of GDP	IMF	-76.7	-73.0	-91.3	-67.9	-60.9	-
ج a	NPL ratio, % of total loans	IMF	3.7	3.2	2.9	2.9	3.1	-
Financial Stability	Tier 1 ratio, % of risk-weighted assets	IMF	13.5	13.7	13.7	14.8	14.9	14.8
rin ty	Credit to the private sector, % of GDP	WB	99.5	95.0	108.6	99.5	90.0	-
	CO. per EUR 1,000 of GDP, mtCO.e	EC	145.6	133.8	127.3	128.7	134.1	-
	Income share of bottom 50%, %	WID	20.7	20.5	21.4	19.3	19.3	-
Q	Labour-force participation rate, %	WB	73.7	73.8	72.3	73.8	-	-
ESG	Old-age dependency ratio, %	UN	29.3	29.6	29.8	30.2	30.7	31.5
	Composite governance indicators*	WB	0.9	0.9	0.8	0.9	0.8	-
	Political stability, index	WB	0.3	0.3	0.4	0.5	0.3	-

\*Average of the following five World Bank Worldwide Governance Indicators: Control of Corruption, Voice and Accountability, Rule of Law, Government Effectiveness, Regulatory Quality

## **Scope Ratings GmbH**

Lennéstraße 5 D-10785 Berlin scoperatings.com

Phone: +49 30 27891-0 Fax: +49 30 27891-100 info@scoperatings.com

in Bloomberg: RESP SCOP Scope contacts

#### Disclaimer

© 2024 Scope SE & Co. KGaA and all its subsidiaries including Scope Ratings GmbH, Scope Ratings UK Limited, Scope Fund Analysis GmbH, and Scope ESG Analysis GmbH (collectively, Scope). All rights reserved. The information and data supporting Scope's ratings, rating reports, rating opinions and related research and credit opinions originate from sources Scope considers to be reliable and accurate. Scope does not, however, independently verify the reliability and accuracy of the information and data. Scope's ratings, rating reports, rating opinions, or related research and credit opinions are provided 'as is' without any representation or warranty of any kind. In no circumstance shall Scope or its directors, officers, employees and other representatives be liable to any party for any direct, indirect, incidental or other damages, expenses of any kind, or losses arising from nu se of Scope's ratings, rating reports, rating opinions, related research or credit opinions. Ratings and other related credit opinions issued by Scope are, and have to be viewed by any party as, opinions on relative credit risk and not a statement of fact or recommendation to purchase, hold or sell securities. Past performance does not necessarily predict future results. Any report issued by Scope is not a prospectus or similar document related to a debt security or issuing entity. Scope issues credit ratings and related research and opinions with the understanding and expectation that particular to be stability of each security for investment or transaction purposes. Scope's credit ratings address relative credit ratings ad transfer, disseminate, translate, resell, or store for subsequent use for any such purpose the information and data contained herein, contact Scope Ratings GmbH at Lennéstraße 5, D-10785 Berlin.