

STRUCTURED FINANCE TRANSACTION PERFORMANCE REPORTING

COUNTRY		
Spain		\checkmark
ASSET CLASS		
RMBS		\checkmark
TRANSACTION NAME		
BBVA RMBS 21 FT	-	∨
TRANSACTION PROFILE		
Transaction name	BBVA RMBS 21 FT	
Issuer LEI	959800T630UM55CA1M89	
Asset class	RMBS	
Closing date	21 March 2022	
Country of assets	Spain	
Pool type	Static	
REPORT INFORMATION		
Date of publication	10 July 2025	
Last date of investor report	30 June 2025	

TRANSACTION OVERVIEW





$\dots \checkmark$

Notes profile

	Currency ¹	Coupon type¹	Frequency ¹	Spread/ Coupon¹	Outstand	ing balance ¹	Credit enh	ancement ¹
					Mar 2022	Jun 2025	Mar 2022	Jun 2025
Class A	EUR	Floating	3M	0.15%	12,028,000,000	8,148,482,866	8.00%	11.65%
Class B	EUR	Floating	3M	0.25%	372,000,000	372,000,000	5.00%	7.28%

Notes rating

	Rating	Validity date
Class A	AAA (SF)	06 Sep 2024
Class B	BBB (SF)	06 Sep 2024

Accounts

	Mar 2022	Jun 2025
Cash reserve outstanding ¹	620,000,000 EUR	620,000,000 EUR

Counterparties

Entity role	Entity name	Rating	Validity date
Account bank	Banco Bilbao Vizcaya Argentaria S.A.	A+	13 Dec 2024
Arranger	Banco Bilbao Vizcaya Argentaria S.A.	A+	13 Dec 2024
Issuer	Bbva Rmbs 21 Fondo De Titulización		
Originator	Banco Bilbao Vizcaya Argentaria S.A.	A+	13 Dec 2024
Paying agent	Banco Bilbao Vizcaya Argentaria S.A.	A+	13 Dec 2024
Servicer	Banco Bilbao Vizcaya Argentaria S.A.	A+	13 Dec 2024
Swap counterparty IR	Banco Bilbao Vizcaya Argentaria S.A.	A+	13 Dec 2024

¹ Source: Transaction report

² Source: EDW

BBVA RMBS 21 FT

Portfolio profile

	Mar 2022	Jun 2025
Number of loans ¹	115,534	93,300
Outstanding portfolio balance ¹	12,399,999,730 EUR	8,369,376,180 EUR
Weighted average asset yield ¹	0.57%	2.97%
Weighted average LTV (Current) ¹	69.39%	58.47%
Weighted average remaining term ¹	262 months	227 months

Concentration

	Mar 2022		Jun 2025	
	Share	Geo/Business	Share	Geo/Business
Top 1 region (borrower) ¹	21.58%	Cataluña	22.02%	Cataluña

	Mar 2022	Nov 2024	Jun 2025
	Share	Share	Share
Top 1 obligor ¹	0.01%	0.01%	0.01%
Top 10 obligor ²	0.10%	0.11%	
Top 100 obligor ²	0.60%	0.67%	





¹ Source: Transaction report

² Source: EDW

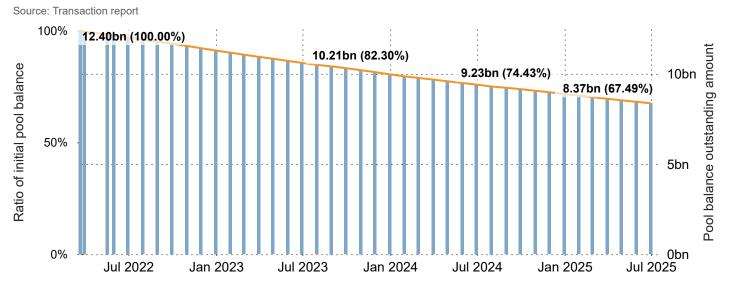
ASSET PERFORMANCE | DELINQUENCIES



. . .

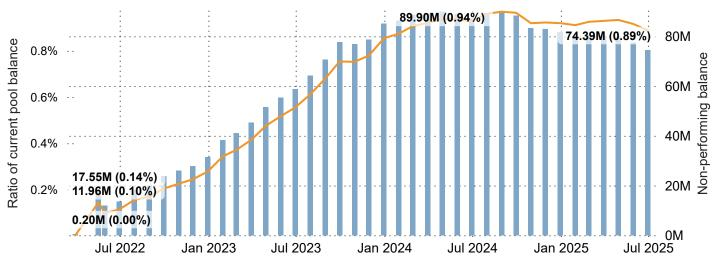
BBVA RMBS 21 FT

Asset pool balance (currency : EUR)



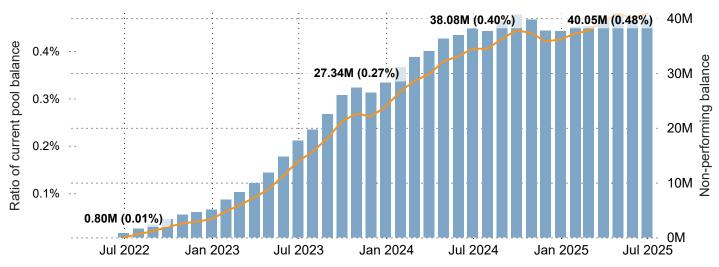
Non-performing balance due for more than 30 days in arrears (currency : EUR)

Source: Transaction report



Non-performing balance due for more than 90 days in arrears (currency : EUR)

Source: Transaction report



Scope Credit Analysis | Page 3

ASSET PERFORMANCE | DEFAULTS, RECOVERIES & PREPAYMENTS



BBVA RMBS 21 FT

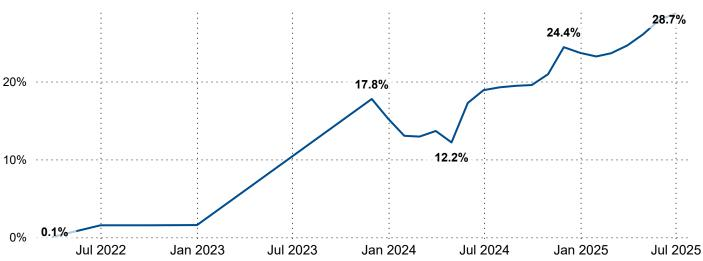
Cumulative default ratio (default : 12M)

Source: Transaction report



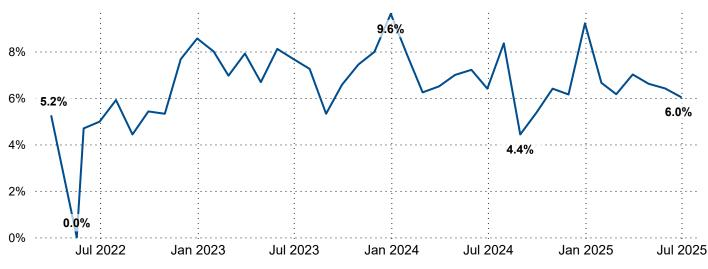
Cumulative recovery ratio (default : 12M)

Source: Transaction report



Annualised constant prepayment rate (CPR)

Source: Transaction report



ASSET PERFORMANCE | DEFAULTS, RECOVERIES & PREPAYMENTS



. . .

BBVA RMBS 21 FT

Annualised constant default ratio (CDR)

Source: EDW



NOTES PERFORMANCE | NOTES RATING & METRICS

BBVA RMBS 21 FT

Rating history

Source: Scope

AAA (SF)	Class A : AAA (SF)			Class A : AAA (SF)	Class A : AAA	(SF)
AA+ (SF)						
AA (SF)	•••••••••••••••••	• • • • • • • • • • • • • • • • • • •	••••••••••••••••••••••••••••••••••••••	• • • • • • • • • • • • • • • • • • • •	••••••••••••••••••	••••
AA- (SF)	••••••••••••••••••••••••••••••••••••••	· • • • • • • • • • • • • • • • • • • •	••••••••••••••••••••••••••••••••••••••	· · · · · · · · · · · · · · · · · · ·	• • • • • • • • • • • • • • • • • • •	•••••
A+ (SF)	•••••••	••••••••••	•••••••••	• • • • • • • • • • • • • • • • • • •	•••••	••••
A (SF)	••••••••••••••••••••••••	· • • • • • • • • • • • • • • • • • • •	••••••	•••••••••••••••••••••••••	:	•••••
A- (SF)	••••••••••••••••	• • • • • • • • • • • • • • • • • • • •	•••••••••	• • • • • • • • • • • • • • • • • • • •	••••••	••••
BBB+ (SF)	•••••••	••••••••••	••••••	••••••••••••••••••••••••	••••••••••••	
BBB (SF)	•••••••••••••••••••••••••••••••••••••••	• • • • • • • • • • • • • • • • • • •	••••••••••	Class B : BBB (SF)	Class B : BBB	(SF)
BBB- (SF)	Class B : BBB- (SF)	•••••••••	••••••			
BB+ (SF)				· · · · · · · · · · · · · · · · · · ·	•••••••	••••••
BB (SF)	••••••	••••••••••••••••••••••••••••••	••••••	••••••••••••••••••••••••	••••••	••••
BB- (SF)	•••••••••••••••••••••••••••••••••••••••		••••••••••	••••••••••••••••••••••••	• • • • • • • • • • • • • • • • • • • •	
B+ (SF)	•••••••••••••••••••••••••••••••••••••••	• • • • • • • • • • • • • • • • • • •	•••••••••	• • • • • • • • • • • • • • • • • • • •	••••••••••••••••	••••
B (SF)	•••••••••••••••	· • • • • • • • • • • • • • • • • • • •	•••••••••		• • • • • • • • • • • • • • • • • • • •	••••
B- (SF)	•••••••••••••••••••••••••••••••••••••••	· • • • • • • • • • • • • • • • • • • •	•••••••••	• • • • • • • • • • • • • • • • • • •	•••••••••••••••••••••••••••••••••••••••	••••
CCC (SF)	••••••		••••••	• • • • • • • • • • • • • • • • • • • •	• • • • • • • • • • • • • • • • • • • •	
CC (SF)	••••••	••••••	••••••	· · · · · · · · · · · · · · · · · · ·	• • • • • • • • • • • • • • • • • • •	••••
C (SF)	•••••••••••••••••	•••••••			••••••••••••••••	••••
D (SF)/WD (SF)	•••••••••••••	· • • • • • • • • • • • • • • • • • • •	· · · · · · · · · · · · · · · · · · ·	• • • • • • • • • • • • • • • • • • •	• • • • • • • • • • • • • • • • • • •	••••
Jul 202	22 Jan 2023	Jul 2023	Jan 2024	Jul 2024 Jai	n 2025 J	ul 202

● Class A ● Class B

	18 Mar 2022	21 Mar 2022	28 Nov 2022	06 Sep 2024
Class A	AAA (SF)	AAA (SF)	AAA (SF)	AAA (SF)
Class B	BBB- (SF)	BBB- (SF)	BBB- (SF)	BBB (SF)





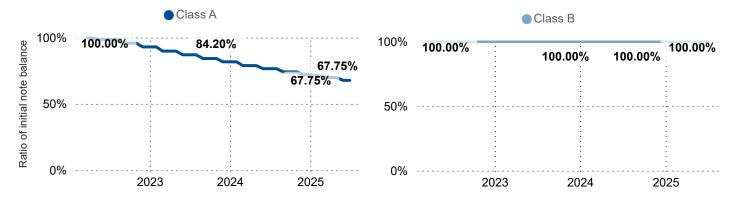
 $\dots \sim$

NOTES PERFORMANCE | NOTES RATING & METRICS

BBVA RMBS 21 FT

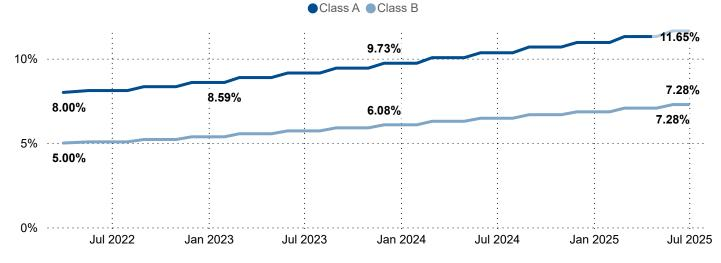
Outstanding notes balance

Source: Transaction report



Credit enhancement

Source: Transaction report



SCOPI

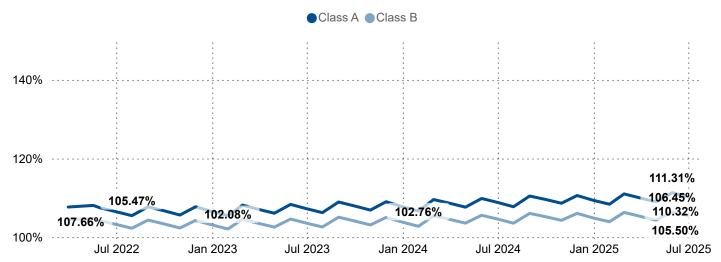
. . .

NOTES PERFORMANCE | NOTES RATING & METRICS

BBVA RMBS 21 FT

Notes overcollateralisation

Source: Transaction report





... ∨





 $\dots \checkmark$

BBVA RMBS 21 FT

Remarks on the transaction

Field name	Description
Credit enhancement	Either as per the investor report or computed as the ratio of (i) the sum of those liabilities' nominal value which rank junior to the notes under consideration, and (ii) the sum of all liabilities' nominal value.
Cumulative default ratio	Ratio of (i) the sum of defaulted amounts since closing and (ii) the initial portfolio balance.
Cumulative recovery ratio	Ratio of (i) the sum of recovered amounts (as per the investor report definition) and (ii) the sum of defaulted amounts since closing.
Notes overcollateralisation	Ratio of (i) the sum of the aggregate loan balance and the reserve account's balance and (ii) the sum of the relevant notes' and all those notes' nominal value which rank pari-passu or senior to the relevant note.
Outstanding notes balance	The relevant note's nominal value at the relevant date.
Outstanding portfolio balance	Aggregate loan balance at the relevant date.



Scope Ratings GmbH

Headquarters Berlin	Frankfurt am Main	Paris
Lennéstraße 5	Neue Mainzer Straße 66-68	10 avenue de Messine
D-10785 Berlin	D-60311 Frankfurt am Main	FR-75008 Paris
Phone +49 30 27891 0	Phone +49 69 66 77 389 0	Phone +33 6 6289 3512
Oslo	Madrid	Milan
Karenslyst allé 53	Paseo de la Castellana 141	Via Nino Bixio, 31
N-0279 Oslo	E-28046 Madrid	20129 Milano MI
Phone +47 21 09 38 35	Phone +34 91 572 67 11	Phone +39 02 30315 814

Scope Ratings UK Limited

52 Grosvenor Gardens London SW1W 0AU Phone +44 20 7824 5180

info@scoperatings.com www.scoperatings.com

Disclaimer

© 2025 Scope SE & Co. KGaA and all its subsidiaries including Scope Ratings GmbH, Scope Ratings UK Limited, Scope Fund Analysis GmbH, and Scope ESG Analysis GmbH (collectively, Scope). All rights reserved. The information and data supporting Scope's ratings, rating reports, rating opinions and related research and credit opinions originate from sources Scope considers to be reliable and accurate. Scope does not, however, independently verify the reliability and accuracy of the information and data. Scope's ratings, rating reports, rating opinions, or related research and credit opinions are provided 'as is' without any representation or warranty of any kind. In no circumstance shall Scope or its directors, officers, employees and other representatives be liable to any party for any direct, indirect, incidental or other damages, expenses of any kind, or losses arising from any use of Scope's ratings, rating reports, rating opinions, related research or credit opinions. Ratings and other related credit opinions issued by Scope are, and have to be viewed by any party as, opinions on relative credit risk and not a statement of fact or recommendation to purchase, hold or sell securities. Past performance does not necessarily predict future results. Any report issued by Scope is not a prospectus or similar document related to a debt security or issuing entity. Scope issues credit ratings and related research and opinions with the understanding and expectation that parties using them will assess independently the suitability of each security for investment or transaction purposes. Scope's credit ratings address relative credit risk, they do not address other risks such as market, liquidity, legal, or volatility. The information and data included herein is protected by copyright and other laws. To reproduce, transmit, transfer, disseminate, translate, resell, or store for subsequent use for any such purpose the information and data contained herein, contact Scope Ratings GmbH at Lennéstraße 5, D-10785 Berlin.