**13 December 2022 Covered Bonds** 

# Landkreditt Boligkreditt AS Norwegian Covered Bonds - Performance Update



The AAA rating with a Stable Outlook assigned to the Norwegian mortgagecovered bonds issued by Landkreditt Boligkreditt AS (LKBol) is based on the bank's A- issuer rating enhanced by six notches of cover pool support. Five of these notches reflect our assessment of the strong governance support provided by the Norwegian legal covered bond and resolution framework.

Cut-off date	Cover pool	Cover asset type	Covered bonds	Rating/Outlook
30 Sep 2022	NOK 4.45bn	Residential mortgage loans	NOK 3.81bn	AAA/Stable

LKBol is a wholly owned specialised credit institution dedicated to providing secured covered bond funding for its parent, Landkreditt Bank AS (LKB). The issuer rating on LKBol reflects its full ownership by LKB (both banks rated A-/Stable) and LKBol's ability to refinance residential mortgage loans using covered bonds.

Governance support factors from the Norwegian legal and resolution framework provide a five-notch uplift to the bank's rating. This effectively forms a rating floor at AA+. Cover pool support enables the programme to be rated AAA, with another one-notch uplift reflecting the credit strength of the covered bond programme.

The interplay between complexity and transparency is classified with a cover pool complexity category of 'low', allowing the maximum uplift of up to three notches on top of the governance uplift. The programme could further benefit from a two-notch buffer against an issuer downgrade as the maximum theoretical uplift is eight notches, as opposed to the six notches needed to achieve the highest rating.

Cover pool support +3         D8         (Unused)           Cover pool support +2         D7         (Unused)           Cover pool support +1         D6         AAA	
Cover pool support +1 D6 AAA	
Resolution regime +3  Covered bonds  D5  AA+	
Resolution regime +2 rating floor D4 AA	mbliff
Resolution regime +1 D3 AA-	
Resolution regime +1	Current
Legal framework +1 GOVERNANCE D1 A	Ŭ
Issuer rating D0 A-	

### **Stable Outlook**

The Stable Outlook on the covered bond rating reflects our expectations that: i) the credit performance of LKB, LKBol and its mortgage borrowers remain stable; ii) the issuer will maintain the prudent risk profile of its covered bond programme; and iii) both the parent and the direct issuer will remain willing and able to provide sufficient overcollateralisation (OC) to support the covered bonds' very strong credit quality.

### Changes since the last performance update

Since December 2021, the cover pool has decreased to NOK 4.45bn (-5%). At the same time, the Scope-calculated loan-to-value (LTV) ratio dropped by 1.8 pp to 40.8%. However, our stressed recovery dropped by 0.9 pp driven by more conservative market value declines reflecting continuing above-average market value increases in Norway since our last analysis. At the same time, our lifetime mean-default rate increased by 1.2 pp, driven by our more conservative view on Norwegian mortgage borrowers.

#### **Ratings & Outlook**

Issuer rating A-Stable Outlook Last rating action 12 Mar 2021

Covered bond rating AAA Outlook Stable Rating action Affirmation Last rating action 8 Dec 2022

### Rating Team (Covered Bonds)

Mathias Pleißner +49 69 6677389-39 m.pleissner@scoperatings.com

Reber Acar +49 69 6677389-50 r.acar@scoperatings.com

#### Lead Analyst (Banks)

Pauline Lambert p.lambert@scoperatings.com

#### **Related Research**

Norway's residential housing boom is over: prices starting to fall, Nov 2022

Norway maintains strong covered bond framework following alignment with EU Directive, Sep 2022

Scope affirms Landkreditt Boligkreditt AS mortgagecovered bonds at AAA/Stable, Dec 2022

### **Scope Ratings GmbH**

Neue Mainzer Straße 66-68 D-60311 Frankfurt am Main

Phone +49 69 66 77 389 0

info@scoperatings.com www.scoperatings.com



In Bloomberg: SCOP

13 December 2022 1/9



# Norwegian Covered Bonds - Performance Update

### The issuer

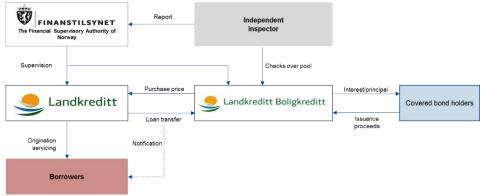
The A- issuer rating of Landkreditt Boligkreditt, a wholly owned subsidiary, is aligned with that of its parent Landkreditt Bank. Landkreditt Bank is a leading provider of financial services to Norway's agricultural sector and has pursued a growth strategy in retail customers to scale up and diversify the business. The aim is for retail and agricultural customers to have an equal share of the business. The company is investing to further digitalise customer interactions and automate processes. It is also starting to incorporate ESG factors into its credit assessment. Reflecting its cooperative business model and low-risk culture, LKBol generates relatively stable revenues. Through the issuance of covered bonds, it provides secured funding for its parent.

For further details on our bank credit analysis, see the full bank rating report available on www.scoperatings.com.

### **Programme structure**

The Norwegian legal covered bond framework is mainly based on the covered bonds section of the Financial Institutions Act and a related regulation on mortgage credit institutions, both introduced in 2007. The act was amended to transpose the European Covered Bond Directive and came into force on 8 July 2022, the same day as the directive in the EU. Under this framework, issuance is permitted only through specialist covered bond issuers. Like LKBol, most Norwegian covered bonds issuers (generally called *Boligkreditt*, or specialised residential mortgage institutions) are subsidiaries that rely on loans originated by their respective parent banks. The parent banks generally provide most of the services for these subsidiaries, allowing the latter to keep staff numbers low.

### Issuance structure



Source: Scope Ratings

### Governance credit support analysis

Governance support factors enhance the covered bond rating by five notches above LKBol's issuer rating. This is based on our view of: i) Norway's covered bond legal framework; and ii) the resolution regime and systemic importance of LKBol's covered bonds.

### Legal framework analysis

Norway has one of the strongest covered bond frameworks is Europe and meets our criteria for protecting investors. Therefore, we assign the highest credit differentiation of two notches.

For more information on our view of the Norwegian legal framework, please refer to Legal framework analysis: Norway.

Specialised mortgage bank issuing covered bonds

Two notches of uplift based on legal framework analysis

13 December 2022 2/9



# Norwegian Covered Bonds - Performance Update

Three notches of additional uplift reflecting resolution regime

### **Resolution regime analysis**

LKBol's covered bonds benefit from an additional three-notch uplift that reflects their bailin exemption and the support from a strong stakeholder community. This is based on: i) a moderate-to-high likelihood that the covered bond issuer will be maintained in a resolution scenario; and ii) the high systemic importance of covered bonds in Norway. However, we also recognise the low visibility and importance of LKBol as a covered bond issuer.

We generally classify Norwegian mortgage covered bonds as a systemic refinancing product, particularly for residential mortgages. Covered bonds issuances in 2021 accounted for 32% of GDP. Globally, Norway was the eighth largest issuer in 2021, the tenth largest by total outstanding size.

LKBol's covered bond activities and market share suggest a low-to-moderate systemic importance. LKBol only issues in the domestic market, and this is likely to soften negative repercussions on other issuers should it fail.

For more information on our view of the Norwegian resolution regime, please refer to Legal framework analysis: Norway.

13 December 2022 3/9



### Norwegian Covered Bonds - Performance Update

### **Cover pool characteristics**

Reporting date	Sep 2022	Dec 2021
Balance (NOK bn)	4.5	4.7
Residential (%)	100.0	100.0
Substitute (%)	0.0	0.0

### Property type (%)

Reporting date	Sep 2022	Dec 2021
Single-family house	68.1	69.1
Apartment	24.8	24.7
Others	7.1	6.2

#### **General information**

Reporting date	Sep 2022	Dec 2021		
No. of loans	2,938	2,999		
No. of obligors	2,912	2,937		
Avg. size (NOK m) *	1.5	1.5		
Top 10 (%)	2.5	2.4		
Remaining life (years)	16.2	16.0		
LTV (%)	40.8	42.6		
*Per Scope aggregated borrower				

### Interest rate type (%)

Reporting date	Sep 2022	Dec 2021
Floating	100.0	100.0
Fixed	0.0	0.0

### Repayment type (%)

Reporting date	Sep 2022	Dec 2021	
Annuity	57.4	57.1	
Flexible loan	24.8	24.7	
Interest-only	17.8	18.2	

### Cover pool analysis

LKBol's mortgage-covered bonds benefit from cover pool support, providing six of the eight notches of uplift needed to achieve the highest rating. Governance credit support provides a five-notch rating uplift and an effective floor against a deterioration in cover pool quality. Our assessment on the interplay between complexity and transparency translates into a cover pool complexity category of 'low', which allows for the maximum three-notch uplift on top of the governance uplift.

The minimum supporting OC needed to achieve the highest rating remains unchanged at 5%, supported by the sound credit metrics of the cover pool and low market risks. The latter arise from maturity mismatches that benefit from the bonds' soft-bullet structure.

### **Cover pool composition**

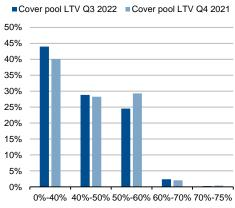
The cover pool comprises granular, first-lien Norwegian residential mortgage loans denominated in Norwegian krone. As of September 2022, the loans were granted to 2,912 (down from 2,937) obligor groups. The average loan remains small at NOK 1.5m. The top 10 largest obligors account for 2.5% (up from 2.4% since our last analysis).

The weighted average whole LTV is 40.8% (down from 42.6%), calculated based on the maximum drawable amount for re-drawable loans (flexible loans). Re-drawable loans make up 25% of the cover pool. Flexible loans have an embedded credit line that can be redrawn without new credit approval. These loans will only be granted if the loan's LTV does not exceed 60%. Existing flexible loans may only be drawn up to 60%. Another 18% of the loans have an interest-only period.

Figure 1: Regional distribution



Figure 2: LTV distribution



Source: Scope Ratings, LKBol.

The collateral is primarily located in Oslo and Viken, together accounting for around 77% of the portfolio. The rest of the portfolio is spread across Norway, supported by LKB's online distribution channel. Norway's oil regions (Rogaland and Agder) are less represented.

Around two-thirds of the portfolio is made up of single-family houses and another quarter of flats. Agricultural property account for only 0.4% and holiday homes for 0.1%.

13 December 2022 4/9



### Norwegian Covered Bonds - Performance Update

Strong credit quality translates into low credit risk

### Asset risk analysis

The cover pool's credit quality remains strong. We assume an annual average default probability of 83 bp, which provides a comfortable cushion against actual defaults observed in the previous benign economic situation. This assumption has been established by taking into account the issuer's risk scoring and our probability of default (PD) mapping benchmarked to that of other Norwegian residential mortgage lenders. The average borrower PD is commensurate with a BB+ rating.

This translates into a cumulative term default rate of 8.8% (up from 7.6%). The higher term default reflects the increased risk scoring in light of the tense economic situation. The legal amortisation profile was calculated assuming all flexible loans have an initial loan term of 30 years and are not amortising throughout their whole remaining life. Further, we assumed them to be fully drawn.

Our projection of default on mortgage loans uses an inverse Gaussian distribution, based on the available credit performance data provided. We have maintained our assumption of a coefficient of variation of 50% for the mortgage assets.

Figure 3: Expected term defaults, cumulative (DP/years)

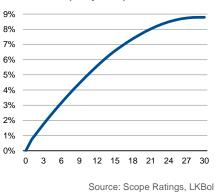
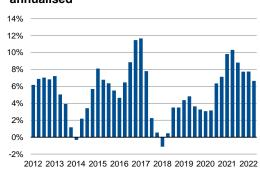


Figure 4: House price growth in Norway, annualised



Source: Scope Ratings, statOECD

Stressed recovery rates have dropped to 84.8% from 85.7% despite a decrease in the portfolio LTV. The lower stressed recovery is driven by more conservative value haircuts reflecting the extraordinary property value growth in the past few years. Norway's housing growth has exceeded our expectations as it is has significantly exhibiting its long-term sustainable growth of 3.0%. We have further increased our base market value haircuts to 5% to account for imminent value correction.

Figure 5: Norwegian security value haircuts

Region	Base MVD	Stressed MVD	Firesale discount	Stressed TSVH
Oslo	5%	55.0%	20%	67.5%
Southwest	5%	42.5%	20%	55.0%
Rest of Norway	5%	42.5%	20%	57.5%

MVD: market value decline SVH: security value haircut

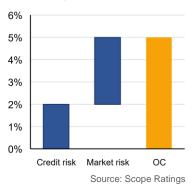
We maintain the firesale discount at 20%, supported by benchmarking. In our recovery analysis, we further account for 2.5% of variable costs and NOK 70.000 of fixed costs.

13 December 2022 5/9



# Norwegian Covered Bonds - Performance Update

### Supporting OC breakdown



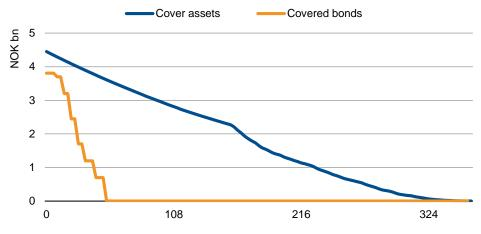
### Cash flow risk analysis

The unchanged rating-supporting OC of 5.0% mainly reflects the programme's asset-liability maturity mismatch risk from the slow scheduled amortisation of the cover assets against the faster redemption of the covered bonds, which creates a sensitivity of OC to low prepayments. Market risk accounts for 3.0 pp (down from 4.0 pp) of the 5% rating-supporting OC.

As of Q3 2022, the weighted average life of the outstanding covered bonds is 3.6 years when accounting for their soft-bullet structure, down from 3.7 years in the previous analysis. In comparison, the (scheduled) weighted average life of the cover pool is 16 years assuming a 30-year tenor on flexible loans.

Figure 6: Amortisation profile

issuances.



Source: Scope Ratings, Landkreditt

In the event of recourse to the cover pool, we assume assets will be sold at a discount of up to 150 bp if the cash accumulated from cover pool amortisation is insufficient to pay timely interest and principal on the covered bonds. The cover pool does not include short-term substitute assets.

Other market risks are limited as cover assets and covered bonds both have floating rates. There is no foreign exchange risk as assets and liabilities are denominated in Norwegian krone. At this stage, we do not expect foreign currency-denominated

Credit risk accounts for 2.0 pp (up from 1.0 pp as of our last review) of the rating-supporting OC reflecting the lifetime mean default rate of 8.8% (up from 7.6%), an unchanged coefficient of variation of 50% and a stressed recovery rate of 84.8% (down from 85.7%).

We have assumed a recovery lag of 18 months reflecting Norway's lean and digital sale procedures as well as the portfolio's concentration towards one of Norway's most liquid areas, Oslo and Viken. Since 2017, the average time on the market for Norwegian residential housing has been around five weeks, whereas in Oslo properties are usually sold within three weeks, although there has been a slowdown recently.

We conservatively established the asset's amortisation profile assuming that all flexible lines were fully drawn. The bond's amortisation profile was calculated assuming the one-year maturity extensions has been executed.

We have tested the programme's resilience against high (15%) and low (1%) prepayments as well as a set of rising and declining interest rate scenarios. The covered bonds are most exposed to a low prepayment scenario in combination with low interest

**Asset-liability mismatches** 

	Assets	Liabilities
NOK	100%	100%
Fixed	0.0%	0.0%
Floating	100%	100%
WAL (years)	16.2	3.6

13 December 2022 6/9



into account

# Landkreditt Boligkreditt AS

### Norwegian Covered Bonds - Performance Update

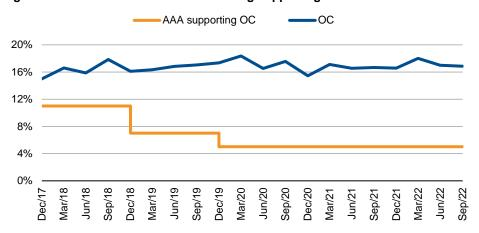
rates. As a consequence, we assume asset sales under discounts in order to meet bond payment obligations.

We tested sensitivities of a margin compression, frontloaded defaults, 25% prepayments and a liquidity premium of up to 200 bp.

### Availability of overcollateralisation

The current rating of LKBol allows us to fully account for the current OC of 16.9%, which is above the unchanged 5% of OC supporting the programme's AAA rating. We are not aware of plans that would significantly change the risk profile or reduce available OC to levels that would no longer support the current rating uplift.

Figure 7: Available OC versus current rating-supporting level



Source: Scope Ratings, Landkreditt

# Counterparty risk mitigated by alignment of interests

Overcollateralisation fully taken

Sovereign risk does not affect the ratings

No impact of ESG

### Other risk considerations

The rated covered bonds have counterparty exposures to the issuer, as well as to the issuer's parent in its roles as loan originator, servicer, bank account provider and paying agent. However, if a regulator were to intervene, the strong alignment of interests between the bank and the covered bond holders would prevent any negative impact. We also view positively the fact that collections are generally made via direct debit, allowing for a relatively swift redirection of payments if necessary.

Sovereign risk does not limit the covered bond rating. Risks of an institutional framework meltdown, legal insecurity or currency-convertibility problems are remote.

We have not directly included ESG aspects into the covered bond rating. The issuer has introduced a green mortgage product that offers favourable interest rates for the purchase of energy-efficient homes. These loans have a limited share in the cover pool.

Environmental aspects, particularly Norwegian energy efficiency standards, are often not recorded in the bank's main underwriting databases – which is standard for banks. We were therefore unable to perform a specific analysis of environmental or social factors, or their impact on the cover assets' probability of default or recovery proceeds. At the same time, we have indirectly included environmental aspects as collateral valuations reflect the condition of the collateral.

### Sensitivity analysis

LKBol's mortgage-covered bond ratings benefit from a buffer against an issuer downgrade of up to two notches. Assuming the issuer's willingness to support the highest ratings as well as a stable covered bond programme risk profile, a one-notch downgrade would increase the rating-supporting OC to 7.0%.

# Two-notch buffer against potential change in issuer rating

13 December 2022 7/9



# Norwegian Covered Bonds - Performance Update

# Summary of covered bond characteristics

Reporting date	30 Sep 2022	31 Dec 2021
Issuer name	Landkreditt	Boligkreditt
Country	Norway	
Covered bond name	Obligasjoner med fortrinnsrett (Norwegian mortgage-covered	
Covered bond legal framework	Norwegian legal covered bond framework	
Cover pool type	Residential mo	ortgage loans
	Residential = 100%	Residential = 100%
Composition		
	Substitute = 0%	Substitute = 0%
ssuer rating	A-/Stable	A-/Stable
Current covered bond rating	AAA/Stable	AAA/Stable
Covered bond maturity type	Soft bullet	Soft bullet
Cover pool currencies	NOK (100%)	NOK (100%)
Covered bond currencies	NOK (100%)	NOK (100%)
Governance cover pool support	5	5
Maximum additional uplift from cover pool complexity score	3	3
Maximum achievable covered bond uplift	8	8
Potential covered bond rating buffer	2	2
Cover pool (NOK bn)	4.5	4.7
thereof, substitute assets (NOK bn)	0.0	0.0
Covered bonds (NOK bn)	3.8	4.0
Overcollateralisation: current/legal minimum	16.9% / 2.0%	16.6% / 2.0%
Overcollateralisation to support current rating	5.0%	5.0%
Overcollateralisation upon a one-notch issuer downgrade	7.0%	6.0%
Weighted average life of assets	16.2 years	16.0 years
Neighted average life of liabilities 1	3.6 years	3.7 years
Number of loans	2,938	2,999
Average loan size (NOK m)	1.5	1.6
Top 10 residential	2.5%	2.4%
	Floating 100%	Floating 100%
nterest rate type assets	Fixed 0%	Fixed 0%
	Floating 100%	Floating 100%
nterest rate type liabilities	Fixed 0%	Fixed 0%
Weighted average LTV (indexed)	40.8%	42.6%
vvelgitted average LTV (ilidexed)	Viken = 45.5%	Viken = 45.0%
Coographic colit (top 2)	Oslo = 32.1%	
Geographic split (top 3)		Oslo = 32.1%
Default management	Vestfold og Telemark = 4.9%	Vestfold og Telemark = 4.9%
Default measure	Inverse Gaussian	Inverse Gaussian
Weighted average default rate (mortgage/substitute)	83bps / 8.8%	71bps / 7.6%
Weighted average coefficient of variation (mortgage/substitute)	50%	50%
Weighted average recovery assumption (D0/D6) <sup>2</sup>	99.9% / 84.8%	99.9% / 85.7%
Share of loans > three months in arrears (NPL)	0.0%	0.0%
nterest rate stresses	-1 to 10%	-1 to 10%
(max/min; currency-dependent)		-1 10 1076
FX stresses (max/min; currency-dependent)	n/a	n/a
Max liquidity premium	150bps	150bps
Average servicing fee	25bps	25bps

13 December 2022 8/9

<sup>&</sup>lt;sup>1</sup> Including the 12-month extension <sup>2</sup> D0 and D8 denote the stresses commensurate with the rating distance between our credit view on the issuer and the covered bond ratings.



# Norwegian Covered Bonds - Performance Update

### **Scope Ratings GmbH**

### **Headquarters Berlin**

Lennéstraße 5 D-10785 Berlin

Phone +49 30 27891 0

#### Oslo

Karenslyst allé 53 N-0279 Oslo

Phone +47 21 09 38 35

### Frankfurt am Main

Neue Mainzer Straße 66-68 D-60311 Frankfurt am Main

Phone +49 69 66 77 389 0

#### **Madrid**

Paseo de la Castellana 141 E-28046 Madrid

Phone +34 91 572 67 11

#### **Paris**

10 avenue de Messine FR-75008 Paris

Phone +33 6 6289 3512

#### Milan

Via Nino Bixio, 31 20129 Milano MI

Phone +39 02 30315 814

# **Scope Ratings UK Limited**

### London

52 Grosvenor Gardens London SW1W 0AU

Phone +44 20 7824 5180

info@scoperatings.com www.scoperatings.com

## **Disclaimer**

© 2022 Scope SE & Co. KGaA and all its subsidiaries including Scope Ratings GmbH, Scope Ratings UK Limited, Scope Fund Analysis GmbH, Scope Innovation Lab GmbH, Scope ESG Analysis GmbH and Scope Hamburg GmbH (collectively, Scope). All rights reserved. The information and data supporting Scope's ratings, rating reports, rating opinions and related research and credit opinions originate from sources Scope considers to be reliable and accurate. Scope does not, however, independently verify the reliability and accuracy of the information and data. Scope's ratings, rating reports, rating opinions, or related research and credit opinions are provided 'as is' without any representation or warranty of any kind. In no circumstance shall Scope or its directors, officers, employees and other representatives be liable to any party for any direct, indirect, incidental or other damages, expenses of any kind, or losses arising from any use of Scope's ratings, rating reports, rating opinions, related research or credit opinions. Ratings and other related credit opinions issued by Scope are, and have to be viewed by any party as, opinions on relative credit risk and not a statement of fact or recommendation to purchase, hold or sell securities. Past performance does not necessarily predict future results. Any report issued by Scope is not a prospectus or similar document related to a debt security or issuing entity. Scope issues credit ratings and related research and opinions with the understanding and expectation that parties using them will assess independently the suitability of each security for investment or transaction purposes. Scope's credit ratings address relative credit risk, they do not address other risks such as market, liquidity, legal, or volatility. The information and data included herein is protected by copyright and other laws. To reproduce, transmit, transfer, disseminate, translate, resell, or store for subsequent use for any such purpose the information and data contained herein, contact Scope Ratings GmbH at Lennéstraße 5 D-10785 Berlin.

13 December 2022 9/9