

Federal Republic of Germany

Rating report

Rating rationale

Wealthy, large, diversified economy: Germany's economy proved resilient during the Covid-19 pandemic and the energy crisis. However, the country's high value-added, export-oriented, energy imports-dependent economy has been slow to recover compared with peer countries due to global supply chain disruptions and sharply higher inflation following the escalation of the Russia-Ukraine war. After a decline in economic output of 0.3% last year, we expect stagnant growth in 2024 of 0.2%, with the recovery delayed until 2025 when GDP is expected to grow 1.4%.

Robust fiscal framework: Germany's solid fiscal policy framework and strong record of fiscal discipline are anchored by its constitutional debt brake. The constitutional court's ruling on the federal supplementary budget of 2021 and its strict interpretation of debt-brake borrowing limitations have reinforced the country's rigid fiscal rules. We expect the debt-to-GDP ratio to fall to 63% this year and gradually decline to 59% by 2028.

Highly competitive external sector: The economy's external strength is reflected in its large and persistent current account surplus. This declined in 2022 due to the sharp rise in energy import prices and weaker external demand from key trading partners but recovered in 2023. The surplus is expected to remain slightly below pre-pandemic levels in the medium term.

Rating challenges include: i) transition risks for energy-intensive industries given carbon neutrality targets and low levels of public and private sector investment relative to peers; ii) an ageing population, resulting in rising pension liabilities and downward pressure on the country's medium-term growth potential; and iii) vulnerabilities related to global geopolitical risks.

Figure 1: Germany's sovereign rating drivers

Diale sillara		Quan	Quantitative currency* risk*		Political risk**	Qualitative ***	Final
RISK P	Risk pillars				Notches	Notches	rating
Dome	stic economic risk	35%	aaa			- 1/3	
Public	Public finance risk		aa-			1/3	
Extern	External economic risk		aaa	FUD	0	2/3	
Financ	Financial stability risk		aaa	EUR	Germany	1/3	
	Environmental factors	5%	bbb+	[+1]	[-0]	- 1/3	AAA
ESG risk	Social factors	7.5%	b-			0	
	Governance factors	12.5%	ааа			0	
Sover	eign Quantitative Model	aaa			+1		
Additi	onal considerations					0	

*The reserve-currency quantitative adjustment applies to currencies in the IMF's Special Drawing Rights (SDR) basket. **The political-risk quantitative adjustment is based on the World Bank's Political Stability & Absence of Violence/Terrorism index. ***The qualitative scorecard analyst adjustments, capped at one notch per rating pillar, are weighted equally with an aggregate adjustment rounded to the nearest integer. For details, please see Scope's <u>Sovereign Rating Methodology</u>. Source: Scope Ratings.

Foreign currency

Long-term issuer rating/Outlook

AAA/Stable

Senior unsecured debt



Short-term issuer rating/Outlook



Local currency

Long-term issuer rating/Outlook

AAA/Stable

Senior unsecured debt

AAA/Stable

Short-term issuer rating/Outlook

Lead Analyst

Eiko Sievert +49 69 6677389-79 e.sievert@scoperatings.com

Team Leader

Alvise Lennkh-Yunus +49 69 6677389-85 a.lennkh@scoperatings.com



Credit strengths and challenges

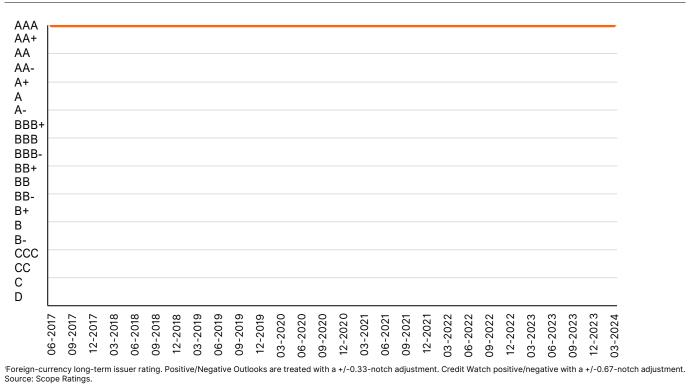
Credit strengths	Credit challenges
 Wealthy, large, diversified economy Robust fiscal framework and strong track record of fiscal discipline Highly competitive external sector 	 Transition risks for energy-intensive industries, and low levels of public and private sector investment Ageing population, resulting in rising pension liabilities and lower growth potential Vulnerabilities related to global geopolitical risk

Outlook and rating triggers

The Stable Outlook reflects Scope's view that risks to the ratings are balanced.

Positive rating-change drivers	Negative rating-change drivers
• N/A	 Fiscal deterioration, resulting in a material increase in public debt Severe macroeconomic or financial system shock, resulting in a weaker growth outlook

Figure 2: Rating history¹





Domestic economic risk

Overview of Scope's assessments of Germany's Domestic Economic Risk

SQM* indicative rating	Analytical component	Assessment	Notch adjustment	Rationale
	Growth potential and outlook	Weak	-1/3	Weak growth potential reflecting demographic challenges, a large investment gap and structural challenges in key industries
ааа	Monetary policy framework	Neutral	0	ECB is a highly credible and effective central bank; effective policy framework and transmission over the cycle
	Macroeconomic stability and sustainability	Neutral	0	Competitive and diversified economy but weaknesses in digitalisation, labour market challenges related to ageing; high resource dependence and trade linkages with other countries

Figure 3: Nominal GDP and GDP per capita

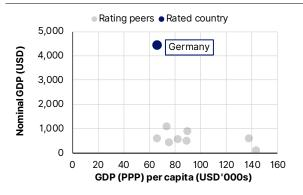
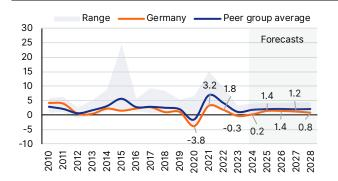


Figure 4: Real GDP growth, %



Source: IMF World Economic Outlook (WEO), Scope Ratings

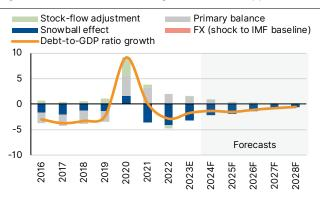
Source: IMF WEO, Scope Ratings forecasts

Public finance risk

Overview of Scope's assessments of Germany's Public Finance Risk

SQM indicative rating	Analytical component	Assessment	Notch adjustment	Rationale
аа-	Fiscal policy framework	Neutral	0	Strong policy response to energy crisis; constitutionally anchored debt brake at federal and regional level that was reinforced by the constitutional court's ruling
	Long-term debt trajectory	Neutral	0	Moderate public debt with high resilience to adverse scenarios; rising pension liabilities
	Debt profile and market access	Strong	+1/3	Primary benchmark issuer in euro area, reflected in low interest payments despite heightened debt levels

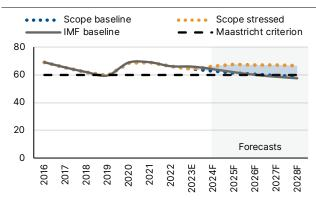
Figure 5: Contributions to change in debt levels, pps of GDP



Source: IMF WEO, Scope Ratings forecasts

*Sovereign Quantitative Model.

Figure 6: Debt-to-GDP forecasts, % of GDP



Source: IMF WEO, Scope Ratings forecasts



External economic risk

Overview of Scope's assessments of Germany's External Economic Risk

SQM indicative rating	Analytical component	Assessment	Notch adjustment	Rationale
	Current account resilience	Strong	+1/3	Diversified and competitive export base; strong track record of current account surpluses
ааа	External debt structure	Neutral	0	Moderate external debt
	Resilience to short-term external shocks	Strong	+1/3	Benefits from euro area membership; large external-creditor position

Figure 7: Current-account balance, % of GDP

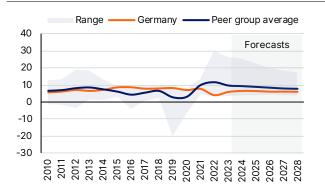
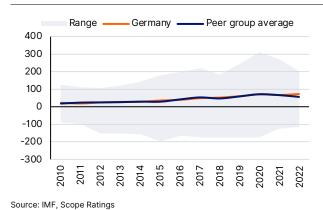


Figure 8: Net international investment position (NIIP), % GDP



Source: IMF WEO forecasts, Scope Ratings

Financial stability risk

Overview of Scope's assessments of Germany's Financial Stability Risk

SQM indicative rating	Analytical component	Assessment	Notch adjustment	Rationale
	Banking sector performance	Neutral	0	Low return on equity and unfavourable cost structure of banking sector balanced by adequate capitalisation and moderate exposure risk to nonfinancial corporate debt
aaa	Financial sector oversight and governance	Neutral	0	Oversight under National Supervisory Authority and ECB as part of banking union
	Financial imbalances	Strong	+1/3	Moderate household and private sector indebtedness; closely monitored systemic risks in financial system

Figure 9: Non-performing loans (NPLs), % of total loans

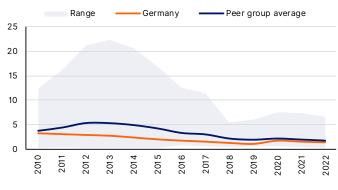
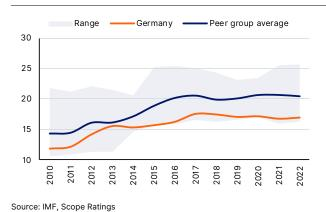


Figure 10: Tier 1 capital, % of risk-weighted assets



Source: World Bank (WB), Scope Ratings



Environmental, Social and Governance (ESG) risk

Overview of Scope's assessments of Germany's ESG Risk

SQM indicative rating	Analytical component	Assessment	Notch adjustment	Rationale
	Environmental factors	Weak	-1/3	Structural challenges related to transition risk in view of carbon neutrality targets and economic importance of energy-intensive key industries
aa-	Social factors	Neutral	0	Weak demographics given an ageing workforce, balanced by high social inclusion and improving labour force participation; rising inequality risks, reinforced by the Covid-19 pandemic and energy crises
	Governance factors	Neutral	0	High-quality institutions and stable political environment

Figure 11: CO₂ emissions per GDP, mtCO₂e

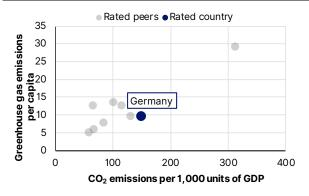
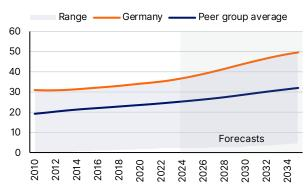


Figure 12: Old-age dependency ratio, %



Source: European Commission (EC), Scope Ratings

Source: United Nations (UN), Scope Ratings

Reserve-currency adjustment

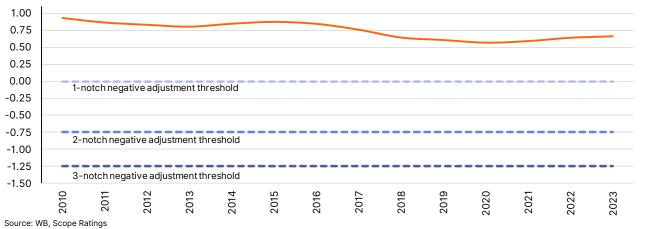
Figure 13: IMF SDR basket and Scope reserve-currency adjustment

Currency	U.S. dollar	Euro	Chinese yuan	Japanese yen	Pound sterling	Other
IMF SDR basket weights, %	43.4	29.3	12.3	7.6	7.4	0.0
Positive adjustment, notches	3	1	1	1	1	0

Source: IMF, Scope Ratings

Political-risk adjustment

Figure 14: WB Political Stability & Absence of Violence/Terrorism index, Germany, 3-year moving average



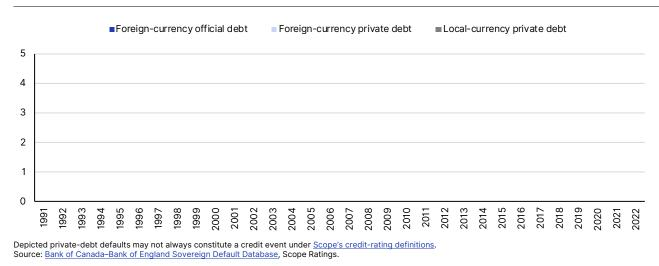


Additional considerations

No adjustment was applied to the rating from additional considerations.

Appendix I. Sovereign default history

Figure 15: Sovereign default history, USD m



Appendix II. Rating peers

Rating peers are related to sovereigns with an indicative rating in the same rating category or adjacent categories, as assigned by Scope's sovereign quantitative model after accounting for methodological reserve-currency and political-risk adjustments.

Peer group*
Denmark
Luxembourg
Netherlands
Norway
Sweden
Switzerland

*Select publicly-rated sovereigns only; the full sample of sovereign-rating peers may be larger.

Appendix III. Economic development and default indicators

IMF Development Classification	Advanced economy
5y USD CDS spread (bp) as of 7 April 2024	10.1

Appendix IV. Statistical table for selected SQM indicators

This table presents a selection of the indicators (24 out of 30 – with the governance indicator reflecting a composite of five indicators) used in Scope's quantitative model, in line with Scope's Sovereign Rating Methodology. The metrics and sources for the data presented here ensure comparability across global country peers and may therefore differ from data from national and other select international statistical series.

Pillar	Core variable	Source	2018	2019	2020	2021	2022	2023
nic	GDP per capita (PPP), USD '000s	IMF	55.0	56.5	55.0	59.3	64.1	66.0
onor	Nominal GDP, USD bn	IMF	3,976	3,890	3,885	4,281	4,086	4,430
Domestic Economic	Real growth, %	IMF	1.0	1.1	-3.8	3.2	1.8	-0.5
nest	CPI inflation, %	IMF	1.9	1.4	0.4	3.2	8.7	6.3
Doi	Unemployment rate, %	WB	3.4	3.1	3.9	3.6	3.0	-
0.0	Public debt, % of GDP	IMF	61.9	59.5	68.7	69.0	66.1	65.9
Public Finance	Net interest payment, % of government revenue	IMF	1.6	1.3	1.0	0.9	1.2	1.7
ш	Primary balance, % of GDP	IMF	2.7	2.1	-3.9	-3.1	-1.9	-2.1
al Jic	Current-account balance, % of GDP	IMF	8.0	8.2	7.1	7.7	4.2	6.0
External Economic	Total reserves, months of imports	WB	1.3	1.5	2.0	1.8	1.7	-
ЪС	NIIP, % of GDP	IMF	50.7	58.7	68.5	65.1	71.0	-
र ब	NPL ratio, % of total loans	IMF	1.2	1.1	1.7	1.5	1.4	-
Financial Stability	Tier 1 ratio, % of risk-weighted assets	IMF	17.5	17.1	17.2	16.8	17.0	17.2
St Fi	Credit to the private sector, % of GDP	WB	78.2	79.4	85.0	84.2	83.4	-
	CO. per EUR 1,000 of GDP, mtCO.e	EC	168.1	154.9	147.9	153.5	149.6	-
	Income share of bottom 50%, %	WID	18.3	16.8	17.2	19.2	19.3	-
ESG	Labour-force participation rate, %	WB	79.1	80.1	78.8	78.9	-	-
E	Old-age dependency ratio, %	UN	33.1	33.6	34.2	34.7	35.2	36.0
	Composite governance indicators*	WB	1.6	1.6	1.5	1.5	1.5	-
	Political stability, index	WB	0.6	0.5	0.6	0.7	0.6	-

*Average of the following five World Bank Worldwide Governance Indicators: Control of Corruption, Voice and Accountability, Rule of Law, Government Effectiveness, Regulatory Quality.

Scope Ratings GmbH

Lennéstraße 5 D-10785 Berlin scoperatings.com Phone: +49 30 27891-0 Fax: +49 30 27891-100 info@scoperatings.com

In Bloomberg: RESP SCOP Scope contacts

Disclaimer

© 2024 Scope SE & Co. KGaA and all its subsidiaries including Scope Ratings GmbH, Scope Ratings UK Limited, Scope Fund Analysis GmbH, and Scope ESG Analysis GmbH (collectively, Scope). All rights reserved. The information and data supporting Scope's ratings, rating reports, rating opinions and related research and credit opinions originate from sources Scope considers to be reliable and accurate. Scope does not, however, independently verify the reliability and accuracy of the information and data. Scope's ratings, rating reports, rating opinions, or related research and credit opinions are provided 'as is' without any representation or warranty of any kind. In no circumstance shall Scope or its directors, officers, employees and other representatives be liable to any party for any direct, incidental or other damages, expenses of any kind, or losses arising from any use of Scope's ratings, rating reports, rating opinions, related research and to a statement of fact or recommendation to purchase, hold or sell securities. Past performance does not necessarily predict future results. Any report issuing entity. Scope is not a prospectus or similar document related to a debt security or issuing entity. Scope is not a prospectus or similar document related to a debt security or issuing entity. Scope is not address other risks such as market, liquidity, legal, or volatility. The information and data included herein is protected by copyright and other laws. To reproduce, transmit, transfer, disseminate, translate, resell, or store for subsequent use for any such purpose the information and data contained herein, contact Scope Ratings GmbH at Lennéstraße 5, D-10785 Berlin.