

STRUCTURED FINANCE TRANSACTION PERFORMANCE REPORTING

COUNTRY		
Spain		\checkmark
ASSET CLASS		
Consumer ABS		\checkmark
TRANSACTION NAME		
BBVA Consumo 1	1 FT	\dots \checkmark
TRANSACTION PROFILE		
Transaction name	BBVA Consumo 11 FT	
Issuer LEI	959800MS2YAEL86BHM20	
Asset class	Consumer ABS	
Closing date	15 March 2021	
Country of assets	Spain	
Pool type	Static	
REPORT INFORMATION		
Date of publication	10 June 2025	
Last date of investor report	31 May 2025	

TRANSACTION OVERVIEW



 $\dots \checkmark$

BBVA Consumo 11 FT

Notes profile

	Currency ¹	Coupon type¹	Frequency ¹	Spread/ Coupon¹	Outstand	ing balance¹	Credit enha	ancement ¹
					Mar 2021	May 2025	Mar 2021	May 2025
Class A	EUR	Fixed	3M	0.02%	2,350,000,000	278,721,280	11.00%	49.57%
Class B	EUR	Fixed	3M	0.50%	150,000,000	150,000,000	5.00%	14.58%

Notes rating

	Validity date	Rating	
Cash reserve outstanding ¹		10 Nov 2023	AAA (SF) 10 Nov 2023
Istanung	Casilleselve ou		
		10 Nov 2023	BBB- (SF) 10 Nov 2023

Counterparties

Entity role	Entity name	Rating	Validity date
Account bank	Banco Bilbao Vizcaya Argentaria S.A.	A+	13 Dec 2024
Arranger	Banco Bilbao Vizcaya Argentaria S.A.	A+	13 Dec 2024
Cash manager	Europea De Titulizacion SGFT S.A.		
Issuer	Bbva Consumo 11 Fondo De Titulizacion		
Originator	Banco Bilbao Vizcaya Argentaria S.A.	A+	13 Dec 2024
Paying agent	Banco Bilbao Vizcaya Argentaria S.A.	A+	13 Dec 2024
Servicer	Banco Bilbao Vizcaya Argentaria S.A.	A+	13 Dec 2024

¹ Source: Transaction report

² Source: EDW

BBVA Consumo 11 FT

Portfolio profile

	Mar 2021	May 2025
Number of loans ¹	263,571	86,579
Outstanding portfolio balance ¹	2,499,998,591 EUR	382,285,219 EUR
Weighted average asset yield ¹	6.81%	7.00%
Weighted average remaining term ¹	64 months	29 months

Concentration

	N	lar 2021	May 2025	
	Share	Geo/Business	Share	Geo/Business
Top 1 region (borrower) ¹	27.85%	Cataluña	26.41%	Cataluña

	Mar 2021	Jun 2021	Dec 2024	May 2025
	Share	Share	Share	Share
Top 1 obligor ¹	0.00%	0.00%	0.01%	0.01%
Top 10 obligor ²		0.04%	0.08%	
Top 100 obligor ²		0.28%	0.64%	





 $\dots \checkmark$

¹ Source: Transaction report

² Source: EDW

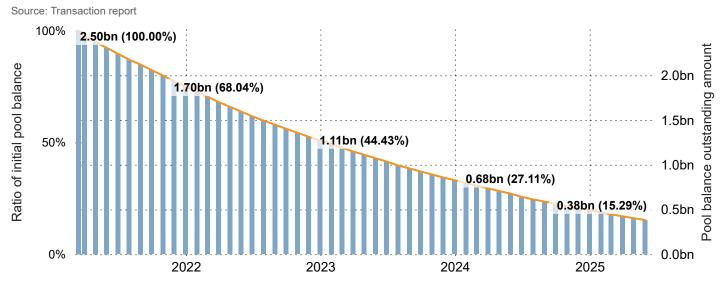
ASSET PERFORMANCE | DELINQUENCIES



. . .

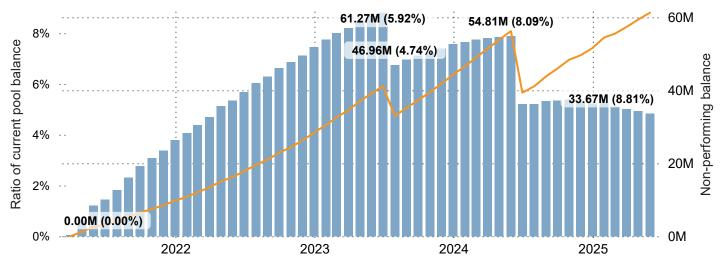
BBVA Consumo 11 FT

Asset pool balance (currency : EUR)



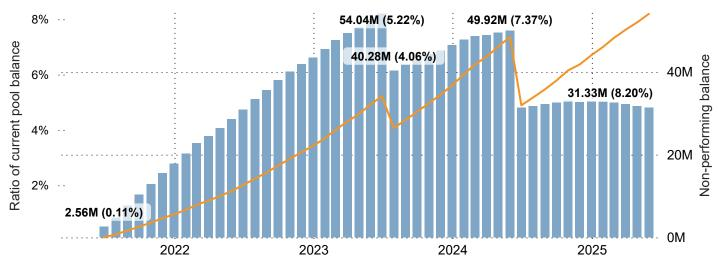
Non-performing balance due for more than 30 days in arrears (currency : EUR)

Source: Transaction report



Non-performing balance due for more than 90 days in arrears (currency : EUR)

Source: Transaction report



Scope Credit Analysis | Page 3

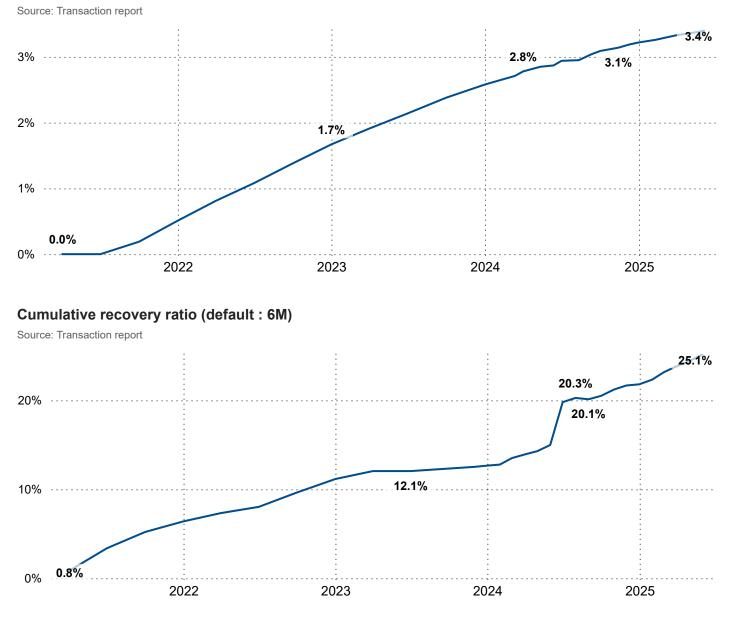
ASSET PERFORMANCE | DEFAULTS, RECOVERIES & PREPAYMENTS



. . .

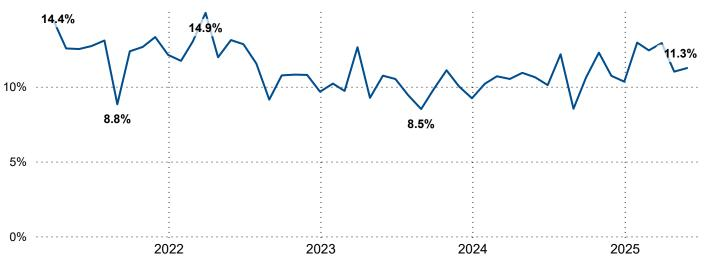
BBVA Consumo 11 FT

Cumulative default ratio (default : 6M)



Annualised constant prepayment rate (CPR)

Source: Transaction report



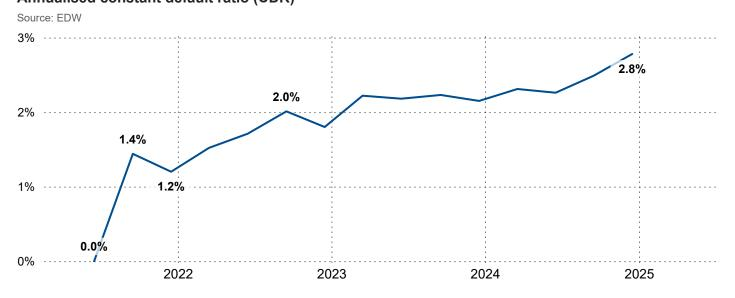
ASSET PERFORMANCE | DEFAULTS, RECOVERIES & PREPAYMENTS



...`

BBVA Consumo 11 FT





NOTES PERFORMANCE | NOTES RATING & METRICS

BBVA Consumo 11 FT



 $\dots \checkmark$

Rating history

Source: Scope

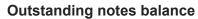
● Class A ● Class B

AAA (SF)			Class A : AAA (SF)	Class A : AAA (SF)
AA+ (SF)		••••••••••••••••••••••••		
AA (SF)		· · · · · · · · · · · · · · · · · · ·	 ,	••••••••••••••••••••••••••••••••••••••
AA- (SF)	• • • • • • • • • • • • • • • • • • •	· · · · · · · · · · · · · · · · · · ·	• • • • • • • • • • • • • • • • • • •	• • • • • • • • • • • • • • • • • • •
A+ (SF)			• • • • • • • • • • • • • • • • • • • •	•••••••••••••••••••••••••••••••••••••••
A (SF)	••••••	••••••••••••••••••••••••	• • • • • • • • • • • • • • • • • • •	• • • • • • • • • • • • • • • • • • •
A- (SF)	• • • • • • • • • • • • • • • • • • • •	•••••••••••••••••••••••••••••••••••••••	• • • • • • • • • • • • • • • • • • •	• • • • • • • • • • • • • • • • • • • •
BBB+ (SF)	• • • • • • • • • • • • • • • • • • • •	•••••••••••••••••••••••••••••••••••••••	• • • • • • • • • • • • • • • • • • •	•••••••••••••••••••••••••••••••••••••••
BBB (SF)	• • • • • • • • • • • • • • • • • • • •	••••••••••••••••••	• • • • • • • • • • • • • • • • • • •	• • • • • • • • • • • • • • • • • • • •
BBB- (SF)	• • • • • • • • • • • • • • • • • • • •	••••••••••••••••	• • • • • • • • • • • • • • • • • • • •	Class B : BBB- (SF)
BB+ (SF)		· · · · · · · · · · · · · · · · · · ·	:	· · · · · · · · · · · · · · · · · · ·
BB (SF)	• • • • • • • • • • • • • • • • • • • •	••••••	• • • • • • • • • • • • • • • • • • • •	•••••••••••••••••••••••••••••••••••••••
BB- (SF)	• • • • • • • • • • • • • • • • • • •	•••••••••••••••••••••••••••••••••••••••	• • • • • • • • • • • • • • • • • • •	• • • • • • • • • • • • • • • • • • •
B+ (SF)	• • • • • • • • • • • • • • • • • • • •	••••••	• • • • • • • • • • • • • • • • • • • •	•••••••••••••••••
B (SF)	••••••		• • • • • • • • • • • • • • • • • • •	• • • • • • • • • • • • • • • • • • •
B- (SF)	• • • • • • • • • • • • • • • • • • • •	••••••••••••••	• • • • • • • • • • • • • • • • • • •	• • • • • • • • • • • • • • • • • • • •
CCC (SF)	••••••	•••••••••••••••••••••••	• • • • • • • • • • • • • • • • • • •	• • • • • • • • • • • • • • • • • • •
CC (SF)	• • • • • • • • • • • • • • • • • • • •	•••••••••••••••••••••••••••••••••••••••	• • • • • • • • • • • • • • • • • • • •	•••••••••••••••
C (SF)	• • • • • • • • • • • • • • • • • • • •	••••••••••••	• • • • • • • • • • • • • • • • • • • •	•••••••••••••••••••••••••••••••••••••••
D (SF)/WD (SF)	•••••••	•••••••••••••••••••••••••••••••••••••••	• • • • • • • • • • • • • • • • • • •	•••••••••••••••••
)	2022	2023	2024	2025

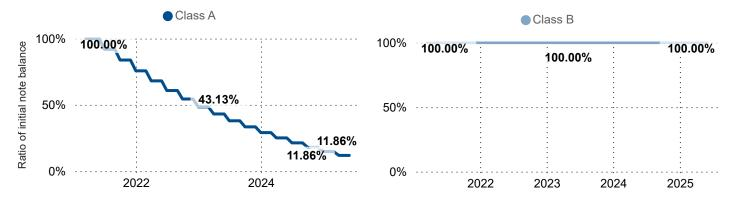
	10 Mar 2021	15 Mar 2021	10 Feb 2022	22 Dec 2022	10 Nov 2023
Class A	AA- (SF)	AA- (SF)	AA- (SF)	AA+ (SF)	AAA (SF)
Class B	BBB- (SF)				

NOTES PERFORMANCE | NOTES RATING & METRICS

BBVA Consumo 11 FT

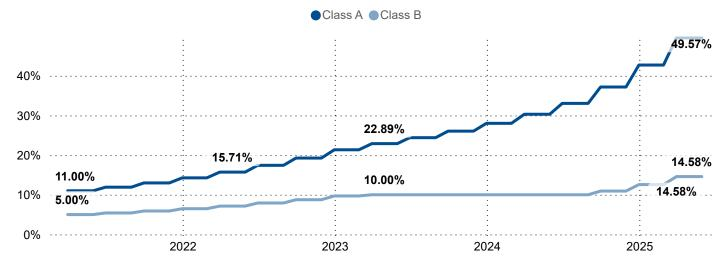


Source: Transaction report



Credit enhancement

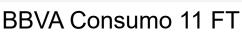
Source: Transaction report





. . .

NOTES PERFORMANCE | NOTES RATING & METRICS

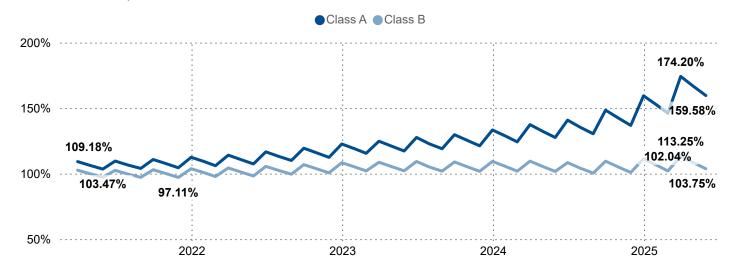




... `

Notes overcollateralisation

Source: Transaction report







 $\dots \checkmark$

BBVA Consumo 11 FT

Remarks on the transaction

Field name	Description
Credit enhancement	Either as per the investor report or computed as the ratio of (i) the sum of those liabilities' nominal value which rank junior to the notes under consideration, and (ii) the sum of all liabilities' nominal value.
Cumulative default ratio	Ratio of (i) the sum of defaulted amounts since closing and (ii) the initial portfolio balance.
Cumulative recovery ratio	Ratio of (i) the sum of recovered amounts (as per the investor report definition) and (ii) the sum of defaulted amounts since closing.
Notes overcollateralisation	Ratio of (i) the sum of the aggregate loan balance and the reserve account's balance and (ii) the sum of the relevant notes' and all those notes' nominal value which rank pari-passu or senior to the relevant note.
Outstanding notes balance	The relevant note's nominal value at the relevant date.
Outstanding portfolio balance	Aggregate loan balance at the relevant date.



Scope Ratings GmbH

Headquarters Berlin	Frankfurt am Main	Paris
Lennéstraße 5	Neue Mainzer Straße 66-68	10 avenue de Messine
D-10785 Berlin	D-60311 Frankfurt am Main	FR-75008 Paris
Phone +49 30 27891 0	Phone +49 69 66 77 389 0	Phone +33 6 6289 3512
Oslo	Madrid	Milan
Karenslyst allé 53	Paseo de la Castellana 141	Via Nino Bixio, 31
N-0279 Oslo	E-28046 Madrid	20129 Milano MI
Phone +47 21 09 38 35	Phone +34 91 572 67 11	Phone +39 02 30315 814

Scope Ratings UK Limited

52 Grosvenor Gardens London SW1W 0AU Phone +44 20 7824 5180

info@scoperatings.com www.scoperatings.com

Disclaimer

© 2025 Scope SE & Co. KGaA and all its subsidiaries including Scope Ratings GmbH, Scope Ratings UK Limited, Scope Fund Analysis GmbH, and Scope ESG Analysis GmbH (collectively, Scope). All rights reserved. The information and data supporting Scope's ratings, rating reports, rating opinions and related research and credit opinions originate from sources Scope considers to be reliable and accurate. Scope does not, however, independently verify the reliability and accuracy of the information and data. Scope's ratings, rating reports, rating opinions, or related research and credit opinions are provided 'as is' without any representation or warranty of any kind. In no circumstance shall Scope or its directors, officers, employees and other representatives be liable to any party for any direct, indirect, incidental or other damages, expenses of any kind, or losses arising from any use of Scope's ratings, rating reports, rating opinions, related research or credit opinions. Ratings and other related credit opinions issued by Scope are, and have to be viewed by any party as, opinions on relative credit risk and not a statement of fact or recommendation to purchase, hold or sell securities. Past performance does not necessarily predict future results. Any report issued by Scope is not a prospectus or similar document related to a debt security or issuing entity. Scope issues credit ratings and related research and opinions with the understanding and expectation that parties using them will assess independently the suitability of each security for investment or transaction purposes. Scope's credit ratings address relative credit risk, they do not address other risks such as market, liquidity, legal, or volatility. The information and data included herein is protected by copyright and other laws. To reproduce, transmit, transfer, disseminate, translate, resell, or store for subsequent use for any such purpose the information and data contained herein, contact Scope Ratings GmbH at Lennéstraße 5, D-10785 Berlin.