

STRUCTURED FINANCE TRANSACTION PERFORMANCE REPORTING

COUNTRY		
Italy		~
ASSET CLASS		
Leasing ABS		~
TRANSACTION NAME		
Alba 13 SPV S.r.l.		∨
TRANSACTION PROFILE		
Transaction name	Alba 13 SPV S.r.l.	
Issuer LEI	815600B6E0BDBB99B088	
Asset class	Leasing ABS	
Closing date	27 June 2023	
Country of assets	Italy	
Pool type	Static	
REPORT INFORMATION		
Date of publication	2 July 2025	
Last date of investor report	27 June 2025	

TRANSACTION OVERVIEW



Alba 13 SPV S.r.I.



Notes profile

	Currency ¹	Coupon type¹	Frequency ¹	Spread/ Coupon¹	Outstand	ding balance¹	Credit enha	ancement¹
					Jun 2023	Jun 2025	Sep 2023	Jun 2025
Class A1	EUR	Floating	3M	0.75%	522,600,000	0	61.76%	100.00%
Class A2	EUR	Floating	3M	0.85%	263,100,000	204,557,751	39.42%	69.40%
Class B	EUR	Floating	3M	1.30%	267,600,000	267,600,000	16.68%	29.38%
Class J	EUR	Floating	3M	2.00%	196,407,000	196,407,000	0.00%	0.00%

Notes rating

	Rating	Validity date
Class A1	AAA (SF)	17 Apr 2025
Class A2	AAA (SF)	17 Apr 2025
Class B	A+ (SF)	17 Apr 2025

Accounts

	Sep 2023	Jun 2025
Cash reserve outstanding ¹	10,533,000 EUR	5,480,280 EUR

Counterparties

Entity role	Entity name	Rating	Validity date
Account bank	BNP Paribas Securities Services		
Originator	Alba Leasing S.p.A.		
Paying agent	BNP Paribas Securities Services		
Servicer	Alba Leasing S.p.A.		

² Source: EDW

¹ Source: Transaction report

TRANSACTION OVERVIEW



Alba 13 SPV S.r.I.



Portfolio profile

	Jun 2023	Aug 2023	May 2025
Outstanding portfolio balance¹	1,239,157,421 EUR	1,164,776,066 EUR	663,021,385 EUR
Weighted average asset yield1		6.12%	4.71%
Weighted average remaining term ¹		60 months	48 months

Concentration

		May 2023	Nov 2024	
	Share	Geo/Business	Share	Geo/Business
Top 1 region (borrower) ²	13.28%	Milano	14.34%	Milano
Top 1 sector ²	7.25%	(49.41) Freight t- ransport by road	8.79%	(68.20) Rental and operating of own or leased real estate

	May 2023	Aug 2023	Nov 2024	May 2025
	Share	Share	Share	Share
Top 1 obligor ¹		0.83%	1.06%	1.23%
Top 10 obligor ¹		5.29%	5.98%	6.71%
Top 100 obligor ²	17.60%	17.90%	20.55%	

¹ Source: Transaction report

² Source: EDW

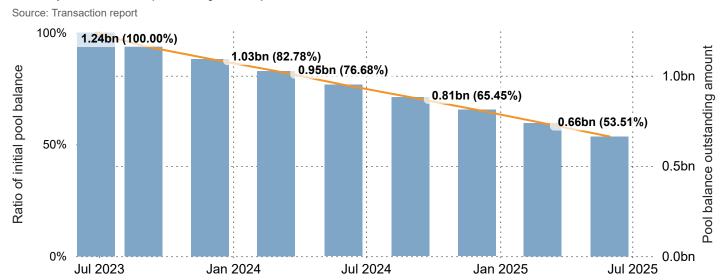
ASSET PERFORMANCE | DELINQUENCIES



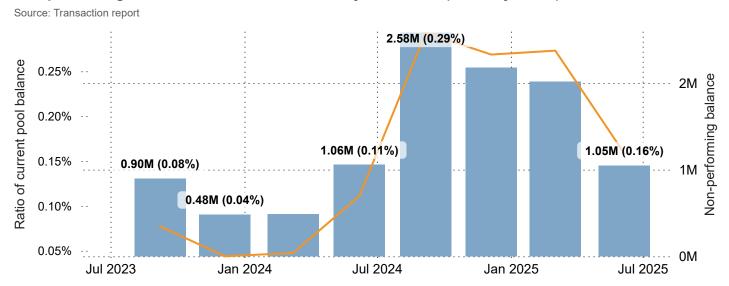
Alba 13 SPV S.r.I.



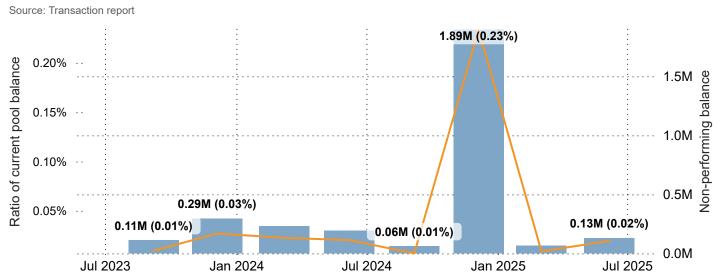
Asset pool balance (currency : EUR)



Non-performing balance due for more than 30 days in arrears (currency : EUR)



Non-performing balance due for more than 90 days in arrears (currency : EUR)



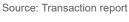
ASSET PERFORMANCE | DEFAULTS, RECOVERIES & PREPAYMENTS

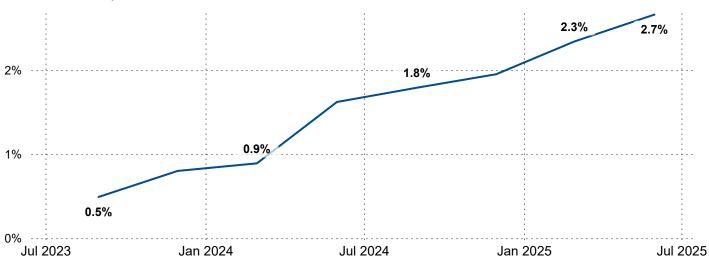


Alba 13 SPV S.r.I.



Cumulative default ratio (default : 6M)





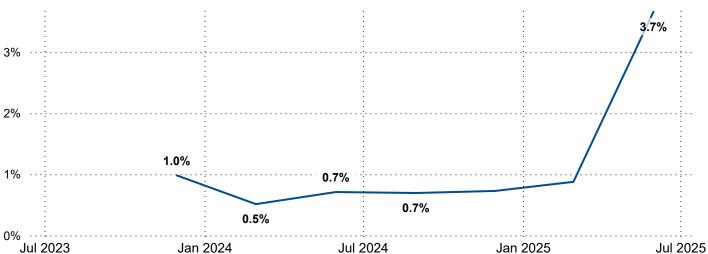
Cumulative recovery ratio (default: 6M)





Annualised constant prepayment rate (CPR)





30.0%

ASSET PERFORMANCE | DEFAULTS, RECOVERIES & PREPAYMENTS



Alba 13 SPV S.r.l.



Annualised constant default ratio (CDR)



NOTES PERFORMANCE | NOTES RATING & METRICS



Alba 13 SPV S.r.l.



Jan 2025

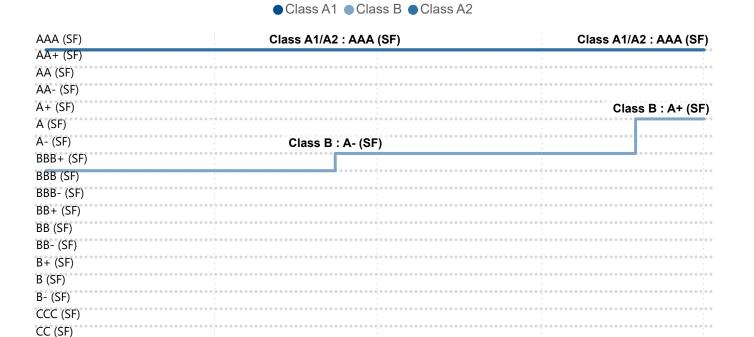
Rating history

Source: Scope

C (SF)

Jul 2023

D (SF)/WD (SF)



Jul 2024

	27 Jun 2023	16 May 2024	17 Apr 2025
Class A1	AAA (SF)	AAA (SF)	AAA (SF)
Class A2	AAA (SF)	AAA (SF)	AAA (SF)
Class B	BBB+ (SF)	A- (SF)	A+ (SF)

Jan 2024

Jul 2025

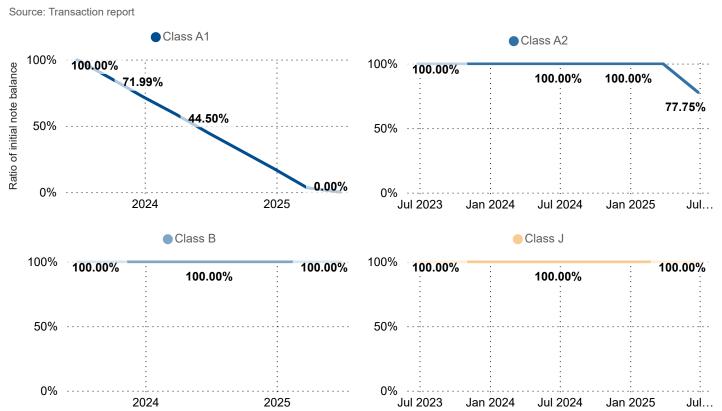
NOTES PERFORMANCE | NOTES RATING & METRICS



Alba 13 SPV S.r.l.

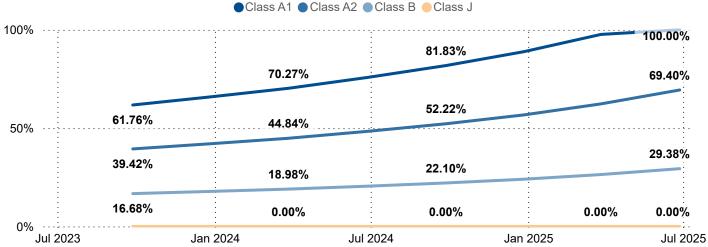


Outstanding notes balance



Credit enhancement

Source: Transaction report



NOTES PERFORMANCE | NOTES RATING & METRICS

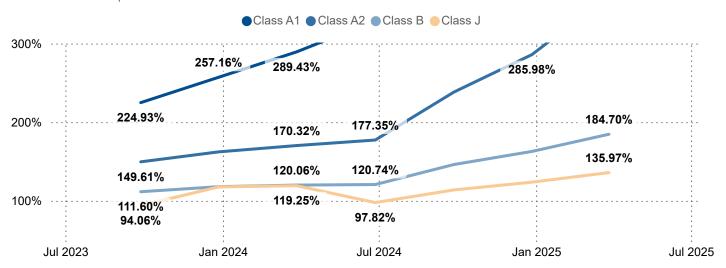


Alba 13 SPV S.r.l.



Notes overcollateralisation







REMARKS ON THE TRANSACTION & GLOSSARY



Alba 13 SPV S.r.l.



Remarks on the transaction

-

Field name	Description
Credit enhancement	Either as per the investor report or computed as the ratio of (i) the sum of those liabilities' nominal value which rank junior to the notes under consideration, and (ii) the sum of all liabilities' nominal value.
Cumulative default ratio	Ratio of (i) the sum of defaulted amounts since closing and (ii) the initial portfolio balance.
Cumulative recovery ratio	Ratio of (i) the sum of recovered amounts (as per the investor report definition) and (ii) the sum of defaulted amounts since closing.
Notes overcollateralisation	Ratio of (i) the sum of the aggregate loan balance and the reserve account's balance and (ii) the sum of the relevant notes' and all those notes' nominal value which rank pari-passu or senior to the relevant note.
Outstanding notes balance	The relevant note's nominal value at the relevant date.
Outstanding portfolio balance	Aggregate loan balance at the relevant date.



Scope Ratings GmbH

Headquarters Berlin	Frankfurt am Main	Paris
Lennéstraße 5	Neue Mainzer Straße 66-68	10 avenue de Messine
D-10785 Berlin	D-60311 Frankfurt am Main	FR-75008 Paris
Phone +49 30 27891 0	Phone +49 69 66 77 389 0	Phone +33 6 6289 3512

Oslo	Madrid	Milan
Karenslyst allé 53 N-0279 Oslo	Paseo de la Castellana 141 E-28046 Madrid	Via Nino Bixio, 31 20129 Milano MI
Phone +47 21 09 38 35	Phone +34 91 572 67 11	Phone +39 02 30315 814

Scope Ratings UK Limited

52 Grosvenor Gardens London SW1W 0AU Phone +44 20 7824 5180

info@scoperatings.com www.scoperatings.com

Disclaimer

© 2025 Scope SE & Co. KGaA and all its subsidiaries including Scope Ratings GmbH, Scope Ratings UK Limited, Scope Fund Analysis GmbH, and Scope ESG Analysis GmbH (collectively, Scope). All rights reserved. The information and data supporting Scope's ratings, rating reports, rating opinions and related research and credit opinions originate from sources Scope considers to be reliable and accurate. Scope does not, however, independently verify the reliability and accuracy of the information and data. Scope's ratings, rating reports, rating opinions, or related research and credit opinions are provided 'as is' without any representation or warranty of any kind. In no circumstance shall Scope or its directors, officers, employees and other representatives be liable to any party for any direct, indirect, incidental or other damages, expenses of any kind, or losses arising from any use of Scope's ratings, rating reports, rating opinions, related research or credit opinions. Ratings and other related credit opinions issued by Scope are, and have to be viewed by any party as, opinions on relative credit risk and not a statement of fact or recommendation to purchase, hold or sell securities. Past performance does not necessarily predict future results. Any report issued by Scope is not a prospectus or similar document related to a debt security or issuing entity. Scope issues credit ratings and related research and opinions with the understanding and expectation that parties using them will assess independently the suitability of each security for investment or transaction purposes. Scope's credit ratings address relative credit risk, they do not address other risks such as market, liquidity, legal, or volatility. The information and data included herein is protected by copyright and other laws. To reproduce, transmit, transfer, disseminate, translate, resell, or store for subsequent use for any such purpose the information and data contained herein, contact Scope Ratings GmbH at Lennéstraße 5, D-10785 Berlin.