

STRUCTURED FINANCE TRANSACTION PERFORMANCE REPORTING

ASSET CLASS		
Consumer ABS		\checkmark
TRANSACTION NAME		
BBVA Consumo 10	FT	∨
TRANSACTION PROFILE		
Transaction name	BBVA Consumo 10 FT	
Issuer LEI	9598006BCPGX3T0AS645	
Asset class	Consumer ABS	
Closing date	8 July 2019	
Country of assets	Spain	
Pool type	Static	
REPORT INFORMATION		

Last date of investor report 31 December 2024

Date of publication

24 January 2025

TRANSACTION OVERVIEW





BBVA Consumo 10 FT $\dots \checkmark$

Notes profile

	Currency ¹	Coupon type¹	Frequency ¹	Spread/ Coupon¹	Outstanding balance ¹		Credit enha	ancement ¹
					Jul 2019	Dec 2024	Jul 2019	Dec 2024
Class A	EUR	Fixed	3M	0.27%	1,810,000,000	125,278,245	10.00%	61.06%
Class B	EUR	Fixed	3M	1.10%	58,000,000	58,000,000	7.10%	42.66%
Class C	EUR	Fixed	3M	2.30%	82,000,000	82,000,000	3.00%	16.65%
Class D	EUR	Fixed	3M	3.85%	30,000,000	30,000,000	1.50%	7.14%
Class E	EUR	Fixed	3M	5.60%	20,000,000	20,000,000	0.50%	0.79%
Class Z	EUR	Fixed	3M	5.75%	10,000,000	2,500,000	0.50%	0.50%

Notes rating

	Rating	Validity date
Class A	AAA (SF)	23 Oct 2024
Class B	AA+ (SF)	23 Oct 2024
Class C	BBB (SF)	23 Oct 2024

Accounts

	Jul 2019	Dec 2024
Cash reserve outstanding ¹	10,000,000 EUR	2,500,000 EUR

Counterparties

Entity role	Entity name	Rating	Validity date
Account bank	Banco Bilbao Vizcaya Argentaria S.A.	A+	13 Dec 2024
Arranger	Banco Bilbao Vizcaya Argentaria S.A.	A+	13 Dec 2024
Calculation agent	Europea De Titulizacion SGFT S.A.		
Cash manager	Europea De Titulizacion SGFT S.A.		
Issuer	Bbva Consumo 10 Fondo De Titulizacion		
Monitoring agent	Europea De Titulizacion SGFT S.A.		
Originator	Banco Bilbao Vizcaya Argentaria S.A.	A+	13 Dec 2024
Paying agent	Banco Bilbao Vizcaya Argentaria S.A.	A+	13 Dec 2024
Servicer	Banco Bilbao Vizcaya Argentaria S.A.	A+	13 Dec 2024

² Source: EDW

¹ Source: Transaction report

BBVA Consumo 10 FT

Portfolio profile

	Jul 2019	Dec 2024
Number of loans ¹	208,386	49,258
Outstanding portfolio balance ¹	1,999,887,392 EUR	308,386,054 EUR
Weighted average asset yield ¹	6.73%	7.06%
Weighted average remaining term ¹	66 months	29 months

Concentration

	Jul 2019		D	ec 2024
	Share	Geo/Business	Share	Geo/Business
Top 1 region (borrower) ¹	20.74%	Cataluña	25.23%	Cataluña

	Jul 2019	Jun 2021	Dec 2024
	Share	Share	Share
Top 1 obligor ¹	0.00%	0.01%	0.02%
Top 10 obligor ²		0.07%	0.19%
Top 100 obligor ²		0.52%	1.41%

2 Source: EDW





¹ Source: Transaction report

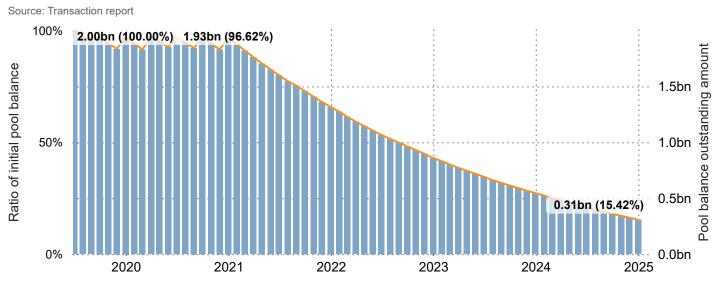
ASSET PERFORMANCE | DELINQUENCIES



. . .

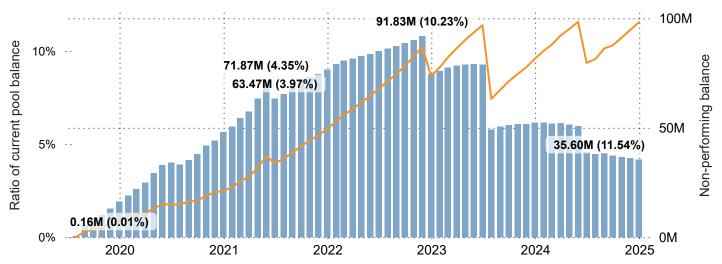
BBVA Consumo 10 FT

Asset pool balance (currency : EUR)



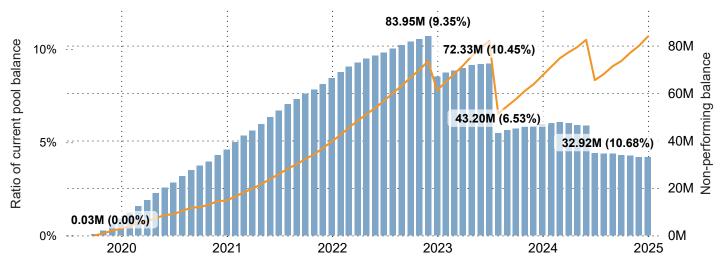
Non-performing balance due for more than 30 days in arrears (currency : EUR)

Source: Transaction report



Non-performing balance due for more than 90 days in arrears (currency : EUR)

Source: Transaction report



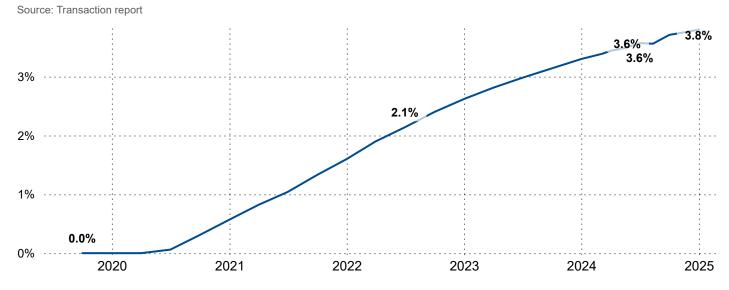
ASSET PERFORMANCE | DEFAULTS, RECOVERIES & PREPAYMENTS



. . .

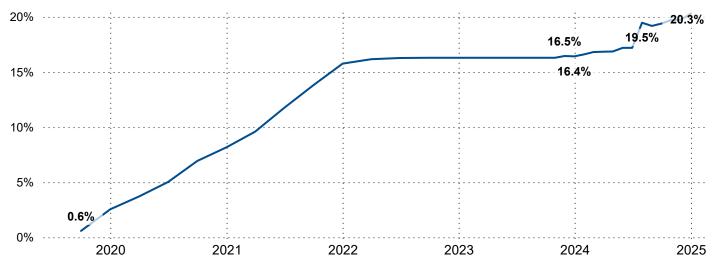
BBVA Consumo 10 FT

Cumulative default ratio (default : 12M)



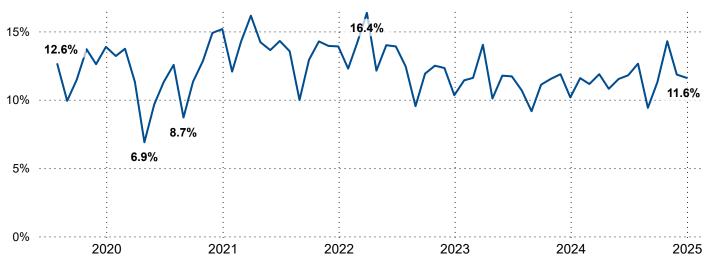
Cumulative recovery ratio (default : 12M)

Source: Transaction report



Annualised constant prepayment rate (CPR)

Source: Transaction report



ASSET PERFORMANCE | DEFAULTS, RECOVERIES & PREPAYMENTS



. . .

BBVA Consumo 10 FT

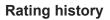
Annualised constant default ratio (CDR)





NOTES PERFORMANCE | NOTES RATING & METRICS

BBVA Consumo 10 FT



Source: Scope

		Class A Class	C ●Class B		
AAA (SF)				Class	A : AAA (SF)
AA+ (SF)	• • • • • • • • • • • • • • • • • • •	• • • • • • • • • • • • • • • • • • •	Class A : AA+ (SF)	Class	5 B : AA+ (SF)
AA (SF)	• • • • • • • • • • • • • • • • • • •	• • • • • • • • • • • • • • • • • • •	· · · · · · · · · · · · · · · · · · ·		
AA- (SF)	· · · · · · · · · · · · · · · · · · ·		······································	· · · · · · · · · · · · · · · · · · ·	
A+ (SF)	• • • • • • • • • • • • • • • • • • • •	• • • • • • • • • • • • • • • • • • • •	••••••••••••		
A (SF)	••••••	•••••••	Class B : A (SF)		· • • • • • • • • • • • • • • • • • • •
A- (SF)	•••••••••••	• • • • • • • • • • • • • • • • • • • •		• • • • • • • • • • • • • • • •	••••••••••
BBB+ (SF)	••••••	• • • • • • • • • • • • • • • • • • • •	••••••••••		
BBB (SF)			••••••••••••••••••••••••••••••••••••••	Class	C: BBB (SF)
BBB- (SF)	••••••	••••••	•••••••••••	· • • • • • • • • • • • • • • • • • • •	
BB+ (SF)	• • • • • • • • • • • • • • • • • • • •	• • • • • • • • • • • • • • • • • • • •	Class C : BB+ (SF)		
BB (SF)		•			
BB- (SF)	· · · · · · · · · · · · · · · · · · ·	•••••••	· · · · · · · · · · · · · · · · · · ·		
B+ (SF)	••••••	••••••	•••••••••••••	· · · · · · · · · · · · · · · · · · ·	•••••••••
B (SF)	•••••	· · · · · · · · · · · · · · · · · · ·	••••••	· • • • • • • • • • • • • • • • • • • •	
B- (SF)	••••••	• • • • • • • • • • • • • • • • • • • •	••••••		
CCC (SF)	••••••	• • • • • • • • • • • • • • • • • • •	•••••••••••••		
CC (SF)		• • • • • • • • • • • • • • • • • • •	· · · · · · · · · · · · · · · · · · ·	• • • • • • • • • • • • • • • • • • •	
C (SF)	· · · · · · · · · · · · · · · · · · ·		· · · · · · · · · · · · · · · · · · ·		
D (SF)/WD (SF)	••••••••••		· · · · · · · · · · · · · · · · · · ·	· · · · · · · · · · · · · · · · · · ·	
2020	2021	2022	2023	2024	2025

	02 Jul 2019	09 Jul 2019	10 Feb 2022	22 Dec 2022	10 Nov 2023	23 Oct 2024
Class A	AA (SF)	AA (SF)	AA (SF)	AA+ (SF)	AAA (SF)	AAA (SF)
Class B	BBB+ (SF)	BBB+ (SF)	BBB+ (SF)	A (SF)	AA- (SF)	AA+ (SF)
Class C	BB+ (SF)	BBB (SF)				

 $\dots \sim$

NOTES PERFORMANCE | NOTES RATING & METRICS



. . .

BBVA Consumo 10 FT

Outstanding notes balance

Source: Transaction report

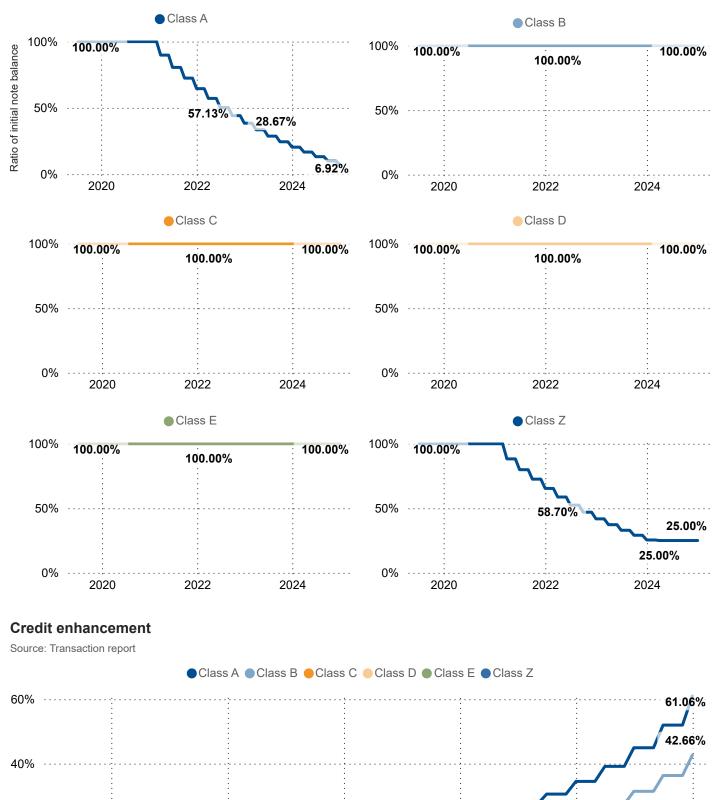
20%

0%

10.00%

3.00%

_



16.00%

11.26%

4.56%

2.11%

10.00%

3.00%

7.10%

2021

0.48%

2022

1.50%

2020

16.65%

7.14%

0.79%

2025

19.08%

3.29%

2024

0.46%

0.50%

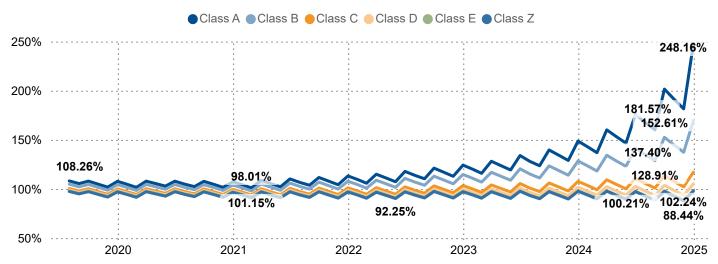
2023

NOTES PERFORMANCE | NOTES RATING & METRICS

BBVA Consumo 10 FT

Notes overcollateralisation

Source: Transaction report





... ∨





 $\dots \sim$

BBVA Consumo 10 FT

Remarks on the transaction

Field name	Description
Credit enhancement	Either as per the investor report or computed as the ratio of (i) the sum of those liabilities' nominal value which rank junior to the notes under consideration, and (ii) the sum of all liabilities' nominal value.
Cumulative default ratio	Ratio of (i) the sum of defaulted amounts since closing and (ii) the initial portfolio balance.
Cumulative recovery ratio	Ratio of (i) the sum of recovered amounts (as per the investor report definition) and (ii) the sum of defaulted amounts since closing.
Notes overcollateralisation	Ratio of (i) the sum of the aggregate loan balance and the reserve account's balance and (ii) the sum of the relevant notes' and all those notes' nominal value which rank pari-passu or senior to the relevant note.
Outstanding notes balance	The relevant note's nominal value at the relevant date.
Outstanding portfolio balance	Aggregate loan balance at the relevant date.



Scope Ratings GmbH

Headquarters Berlin	Frankfurt am Main	Paris
Lennéstraße 5	Neue Mainzer Straße 66-68	10 avenue de Messine
D-10785 Berlin	D-60311 Frankfurt am Main	FR-75008 Paris
Phone +49 30 27891 0	Phone +49 69 66 77 389 0	Phone +33 6 6289 3512
Oslo	Madrid	Milan
Karenslyst allé 53	Paseo de la Castellana 141	Via Nino Bixio, 31
N-0279 Oslo	E-28046 Madrid	20129 Milano MI
Phone +47 21 09 38 35	Phone +34 91 572 67 11	Phone +39 02 30315 814

Scope Ratings UK Limited

52 Grosvenor Gardens London SW1W 0AU Phone +44 20 7824 5180

info@scoperatings.com www.scoperatings.com

Disclaimer

© 2025 Scope SE & Co. KGaA and all its subsidiaries including Scope Ratings GmbH, Scope Ratings UK Limited, Scope Fund Analysis GmbH, and Scope ESG Analysis GmbH (collectively, Scope). All rights reserved. The information and data supporting Scope's ratings, rating reports, rating opinions and related research and credit opinions originate from sources Scope considers to be reliable and accurate. Scope does not, however, independently verify the reliability and accuracy of the information and data. Scope's ratings, rating reports, rating opinions, or related research and credit opinions are provided 'as is' without any representation or warranty of any kind. In no circumstance shall Scope or its directors, officers, employees and other representatives be liable to any party for any direct, indirect, incidental or other damages, expenses of any kind, or losses arising from any use of Scope's ratings, rating reports, rating opinions, related research or credit opinions. Ratings and other related credit opinions issued by Scope are, and have to be viewed by any party as, opinions on relative credit risk and not a statement of fact or recommendation to purchase, hold or sell securities. Past performance does not necessarily predict future results. Any report issued by Scope is not a prospectus or similar document related to a debt security or issuing entity. Scope issues credit ratings and related research and opinions with the understanding and expectation that parties using them will assess independently the suitability of each security for investment or transaction purposes. Scope's credit ratings address relative credit risk, they do not address other risks such as market, liquidity, legal, or volatility. The information and data included herein is protected by copyright and other laws. To reproduce, transmit, transfer, disseminate, translate, resell, or store for subsequent use for any such purpose the information and data contained herein, contact Scope Ratings GmbH at Lennéstraße 5, D-10785 Berlin.