

# STRUCTURED FINANCE TRANSACTION PERFORMANCE REPORTING

#### **ASSET CLASS**

RMBS ~

#### TRANSACTION NAME

BBVA RMBS 21 FT ... ✓

#### TRANSACTION PROFILE

Transaction name BBVA RMBS 21 FT

**Issuer LEI** 959800T630UM55CA1M89

Asset class RMBS

Closing date 21 March 2022

Country of assets Spain

Pool type Static

#### REPORT INFORMATION

**Date of publication** 22 January 2025

Last date of investor report 31 December 2024

## TRANSACTION OVERVIEW



## BBVA RMBS 21 FT



#### **Notes profile**

	Currency <sup>1</sup>	Coupon type¹	Frequency <sup>1</sup>	Spread/ Coupon¹	Outstanding balance¹		Credit enh	ancement¹
					Mar 2022	Dec 2024	Mar 2022	Dec 2024
Class A	EUR	Floating	3M	0.15%	12,028,000,000	8,681,346,119	8.00%	10.96%
Class B	EUR	Floating	3M	0.25%	372,000,000	372,000,000	5.00%	6.85%

#### **Notes rating**

	Rating	Validity date
Class A	AAA (SF)	06 Sep 2024
Class B	BBB (SF)	06 Sep 2024

#### **Accounts**

	Mar 2022	Dec 2024
Cash reserve outstanding <sup>1</sup>	620,000,000 EUR	620,000,000 EUR

### Counterparties

Entity role	Entity name	Rating	Validity date
Account bank	Banco Bilbao Vizcaya Argentaria S.A.	A+	13 Dec 2024
Arranger	Banco Bilbao Vizcaya Argentaria S.A.	A+	13 Dec 2024
Issuer	Bbva Rmbs 21 Fondo De Titulización		
Originator	Banco Bilbao Vizcaya Argentaria S.A.	A+	13 Dec 2024
Paying agent	Banco Bilbao Vizcaya Argentaria S.A.	A+	13 Dec 2024
Servicer	Banco Bilbao Vizcaya Argentaria S.A.	A+	13 Dec 2024
Swap counterparty IR	Banco Bilbao Vizcaya Argentaria S.A.	A+	13 Dec 2024

<sup>2</sup> Source: EDW

<sup>&</sup>lt;sup>1</sup> Source: Transaction report

## TRANSACTION OVERVIEW



# BBVA RMBS 21 FT



#### Portfolio profile

	Mar 2022	Dec 2024
Number of loans¹	115,534	96,738
Outstanding portfolio balance <sup>1</sup>	12,399,999,730 EUR	8,874,760,854 EUR
Weighted average asset yield1	0.57%	3.57%
Weighted average LTV (Current) <sup>1</sup>	69.39%	59.48%
Weighted average remaining term <sup>1</sup>	262 months	233 months

#### Concentration

	N	lar 2022	D	Dec 2024	
	Share	Geo/Business	Share	Geo/Business	
Top 1 region (borrower) <sup>1</sup>	21.58%	Cataluña	21.99%	Cataluña	

	Mar 2022	Nov 2024	Dec 2024
	Share	Share	Share
Top 1 obligor <sup>1</sup>	0.01%	0.01%	0.01%
Top 10 obligor <sup>2</sup>	0.10%	0.11%	
Top 100 obligor <sup>2</sup>	0.60%	0.67%	

<sup>1</sup> Source: Transaction report

<sup>2</sup> Source: EDW

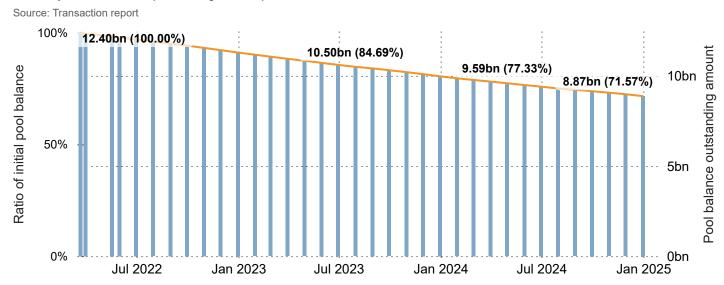
### **ASSET PERFORMANCE | DELINQUENCIES**



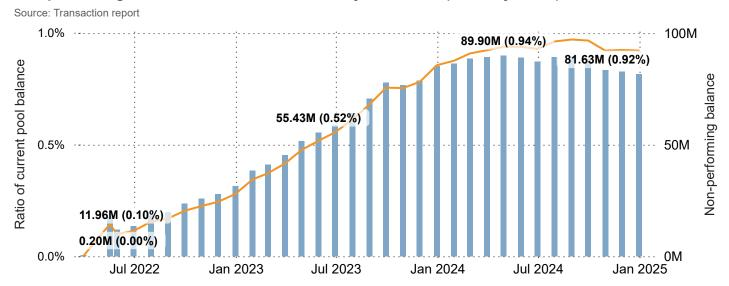
### **BBVA RMBS 21 FT**



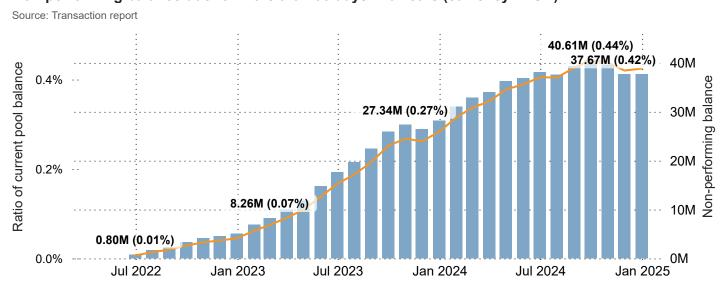
#### Asset pool balance (currency : EUR)



#### Non-performing balance due for more than 30 days in arrears (currency : EUR)



#### Non-performing balance due for more than 90 days in arrears (currency : EUR)



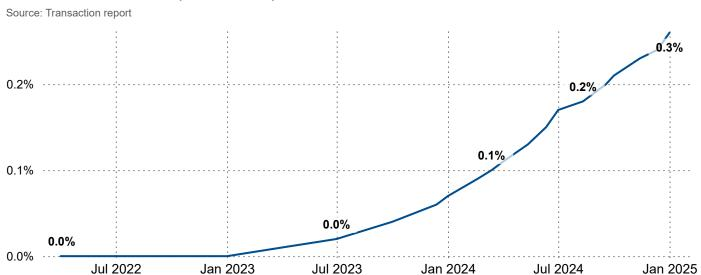
# ASSET PERFORMANCE | DEFAULTS, RECOVERIES & PREPAYMENTS



### **BBVA RMBS 21 FT**

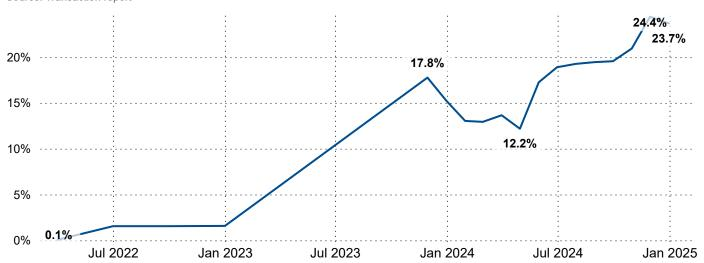


#### Cumulative default ratio (default : 12M)

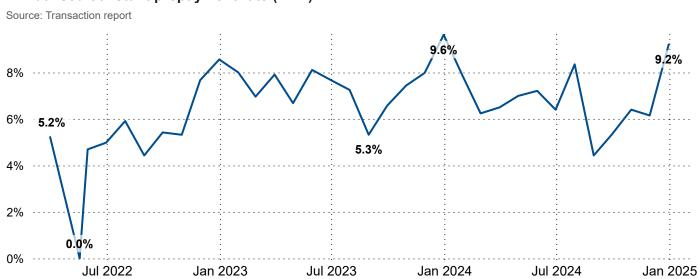


#### Cumulative recovery ratio (default: 12M)





#### Annualised constant prepayment rate (CPR)



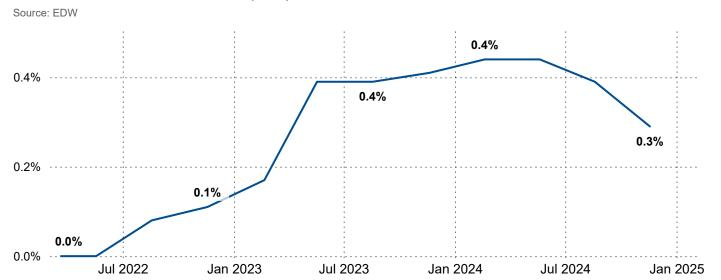
# ASSET PERFORMANCE | DEFAULTS, RECOVERIES & PREPAYMENTS



## **BBVA RMBS 21 FT**



#### Annualised constant default ratio (CDR)



# NOTES PERFORMANCE | NOTES RATING & METRICS



## BBVA RMBS 21 FT



#### **Rating history**

Source: Scope

<ul><li>Class A</li></ul>	<ul><li>Class</li></ul>	В
---------------------------	-------------------------	---

AAA (SF)	Class A : AA	A (SF)			Class	A: AAA (SF)
AA+ (SF)			:	:	:	:
AA (SF)	• • • • • • • • • • • • • • • • • • • •	:	:	:	:	· · · · · · · · · · · · · · · · · · ·
AA- (SF)	• • • • • • • • • • • • • • • • • • • •	· · · · · · · · · · · · · · · · · · ·	:	:	:	:
A+ (SF)	• • • • • • • • • • • • • • • • • • • •	:	:		:	
A (SF)	• • • • • • • • • • • • • • • • • • • •	· · · · · · · · · · · · · · · · · · ·	:	:	:	· · · · · · · · · · · · · · · · · · ·
A- (SF)	• • • • • • • • • • • • • • • • • • • •	•	· · · · · · · · · · · · · · · · · · ·			
BBB+ (SF)	• • • • • • • • • • • • • • • • • • • •	· · · · · · · · · · · · · · · · · · ·	:	:	:	:
BBB (SF)	• • • • • • • • • • • • • • • • • • • •		· · · · · · · · · · · · · · · · · · ·	:	Class	B : BBB (SF)
BBB- (SF)	Class B : BBI	B- (SF)	:	:	:	:
BB+ (SF)			:	:	:	:
BB (SF)	• • • • • • • • • • • • • • • • • • • •	· · · · · · · · · · · · · · · · · · ·	:	:	· · · · · · · · · · · · · · · · · · ·	
BB- (SF)	• • • • • • • • • • • • • • • • • • • •	:	:	:	:	
B+ (SF)	• • • • • • • • • • • • • • • • • • • •	•••••••				••••••
B (SF)	• • • • • • • • • • • • • • • • • • • •	· • • • • • • • • • • • • • • • • • • •	· · · · · · · · · · · · · · · · · · ·		:	:
B- (SF)	• • • • • • • • • • • • • • • • • • • •		•••••••			• • • • • • • • • • • • • • • • • • • •
CCC (SF)	• • • • • • • • • • • • • • • • • • • •		•••••	• • • • • • • • • • • • • • • • • • • •		• • • • • • • • • • • • • • • • • • • •
CC (SF)	• • • • • • • • • • • • • • • • • • • •		••••••			• • • • • • • • • • • • • • • • • • • •
C (SF)	• • • • • • • • • • • • • • • • • • • •		• • • • • • • • • • • • • • • • • • • •	••••••		••••••
D (SF)/WD (SF)	• • • • • • • • • • • • • • • • • • • •		· · · · · · · · · · · · · · · · · · ·		:	
Jul 20	)22 Jan	2023	Jul 2023	Jan 2024	Jul 2024	Jan 2025

	18 Mar 2022	21 Mar 2022	28 Nov 2022	06 Sep 2024
Class A	AAA (SF)	AAA (SF)	AAA (SF)	AAA (SF)
Class B	BBB- (SF)	BBB- (SF)	BBB- (SF)	BBB (SF)

# NOTES PERFORMANCE | NOTES RATING & METRICS

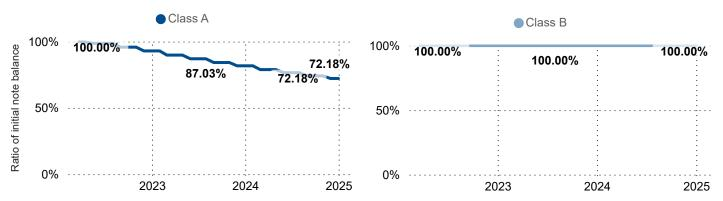


### **BBVA RMBS 21 FT**



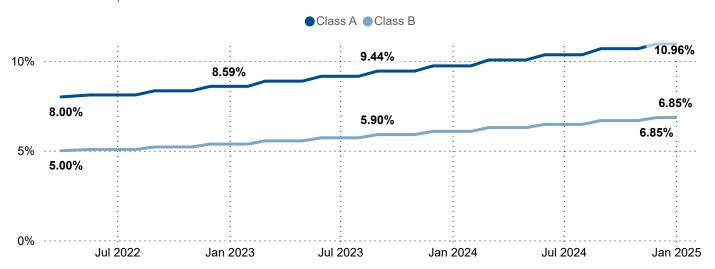
#### **Outstanding notes balance**

Source: Transaction report



#### **Credit enhancement**

Source: Transaction report



# NOTES PERFORMANCE | NOTES RATING & METRICS



# **BBVA RMBS 21 FT**



#### **Notes overcollateralisation**







# **REMARKS ON THE TRANSACTION & GLOSSARY**



## BBVA RMBS 21 FT

.. 🗸

Remarks on the transaction

\_

Field name	Description
Credit enhancement	Either as per the investor report or computed as the ratio of (i) the sum of those liabilities' nominal value which rank junior to the notes under consideration, and (ii) the sum of all liabilities' nominal value.
Cumulative default ratio	Ratio of (i) the sum of defaulted amounts since closing and (ii) the initial portfolio balance.
Cumulative recovery ratio	Ratio of (i) the sum of recovered amounts (as per the investor report definition) and (ii) the sum of defaulted amounts since closing.
Notes overcollateralisation	Ratio of (i) the sum of the aggregate loan balance and the reserve account's balance and (ii) the sum of the relevant notes' and all those notes' nominal value which rank pari-passu or senior to the relevant note.
Outstanding notes balance	The relevant note's nominal value at the relevant date.
Outstanding portfolio balance	Aggregate loan balance at the relevant date.



#### Scope Ratings GmbH

Headquarters Berlin	Frankfurt am Main	Paris
Lennéstraße 5	Neue Mainzer Straße 66-68	10 avenue de Messine
D-10785 Berlin	D-60311 Frankfurt am Main	FR-75008 Paris
Phone +49 30 27891 0	Phone +49 69 66 77 389 0	Phone +33 6 6289 3512

Oslo	Madrid	Milan
Karenslyst allé 53 N-0279 Oslo	Paseo de la Castellana 141 E-28046 Madrid	Via Nino Bixio, 31 20129 Milano MI
Phone +47 21 09 38 35	Phone +34 91 572 67 11	Phone +39 02 30315 814

#### Scope Ratings UK Limited

52 Grosvenor Gardens London SW1W 0AU Phone +44 20 7824 5180

info@scoperatings.com www.scoperatings.com

#### **Disclaimer**

© 2024 Scope SE & Co. KGaA and all its subsidiaries including Scope Ratings GmbH, Scope Ratings UK Limited, Scope Fund Analysis GmbH, and Scope ESG Analysis GmbH (collectively, Scope). All rights reserved. The information and data supporting Scope's ratings, rating reports, rating opinions and related research and credit opinions originate from sources Scope considers to be reliable and accurate. Scope does not, however, independently verify the reliability and accuracy of the information and data. Scope's ratings, rating reports, rating opinions, or related research and credit opinions are provided 'as is' without any representation or warranty of any kind. In no circumstance shall Scope or its directors, officers, employees and other representatives be liable to any party for any direct, indirect, incidental or other damages, expenses of any kind, or losses arising from any use of Scope's ratings, rating reports, rating opinions, related research or credit opinions. Ratings and other related credit opinions issued by Scope are, and have to be viewed by any party as, opinions on relative credit risk and not a statement of fact or recommendation to purchase, hold or sell securities. Past performance does not necessarily predict future results. Any report issued by Scope is not a prospectus or similar document related to a debt security or issuing entity. Scope issues credit ratings and related research and opinions with the understanding and expectation that parties using them will assess independently the suitability of each security for investment or transaction purposes. Scope's credit ratings address relative credit risk, they do not address other risks such as market, liquidity, legal, or volatility. The information and data included herein is protected by copyright and other laws. To reproduce, transmit, transfer, disseminate, translate, resell, or store for subsequent use for any such purpose the information and data contained herein, contact Scope Ratings GmbH at Lennéstraße 5, D-10785 Berlin.